



GAO assists congressional decisionmakers in their deliberations by furnishing them with analytical information. Many diverse methodologies are needed to develop sound and timely answers to the questions that the Congress poses. To provide GAO evaluators with basic information about the more commonly used methodologies, GAO's policy guidance includes documents such as methodology transfer papers and technical guidelines.

This transfer paper on content analysis describes how GAO can use this methodology in its audits and evaluations. It defines content analysis and details how to decide whether it is appropriate and, if so, how to develop an analysis plan. The paper also specifies how to code documents, analyze the data, and avoid pitfalls at each stage. Several software packages useful for GAO audits and evaluations are described.

Content Analysis: A Methodology for Structuring and Analyzing Written Material is one of a series of papers issued by the Program Evaluation and Methodology Division (PEMD). The purpose of the series is to provide GAO evaluators with guides to various aspects of audit and evaluation methodology, to illustrate applications, and to indicate where more detailed information is available.

Page 1

DOC. GA 1.13: PEMD-10.3.1

We look forward to receiving comments from the readers of this paper. They should be addressed to Joseph F. Delfico at (202) 512-2900.

Brian P. Crowler


Brian P. Crowley Assistant Comptroller General Office of Policy

Preface

Joseph 7. Deffico

Joseph F. Delfico Acting Assistant Comptroller General Program Evaluation and Methodology Division

Page 2



Contents

Preface		1
Chapter 1 What Content Analysis Is	A Definition of Content Analysis The Uses of Content Analysis Computerized Content Analysis Some Advantages of Content Analysis Some Disadvantages of Content Analysis How to Apply Content Analysis The Organization of This Paper	6 6 7 9 9 10 11 12
Chapter 2 Deciding Whether to Use Content Analysis	Assignment Objectives Data Available or to Be Collected Kinds of Data Required Kinds of Analysis Required Resources Needed	14 14 15 15 16 17
Chapter 3 Planning a Content Analysis	Defining the Variables Selecting Material for Analysis Defining the Recording Unit Developing an Analysis Plan	19 19 22 24 26
Chapter 4 Coding the Textual Material	Creating Codes Coding Options Coder Selection and Training The Potential for Coding Error Selecting and Managing Documents Applying Codes Using a Computer to Code	30 30 31 32 33 35 36 39
Chapter 5 Analyzing the Data	Preparing for Data Analysis Estimating Reliability Counting a Code's Frequency	42 42 42 43

Page 4

.~

<u> </u>	Contents	
·		
	Finding Associations	43
,	Reporting the Methodology and Results	45 45
Chapter 6		46
Avoiding Pitfalls	Planning Coding	46 48
	Analyzing and Reporting the Data	50
Appendixes	Appendix I: Analysis of Qualitative Data	52
	Appendix II: Software for Content Analysis Appendix III: Intercoder Reliability	54 64
Bibliography		68
Glossary		74
Papers in This		75
Series		
Tables	Table 1.1: Seven Steps in Conducting a Content Analysis	12
	Table 5.1: Frequency of <u>Stars and Stripes</u> Stories on Selected Topics	44
	Table II.1: Software Features Relevant to	55
	Content Analysis Table III.1: Codes Applied by Two Coders	64
	Table III.2: Observed Co-occurrences of	65
	Codes	
Figures	Figure 4.1: A Coded Passage Figure 4.2: Overlapping Codes	$\frac{30}{37}$
	Figure 4.3: Nested Codes	38
	Abbreviations	
	AID Agency for International Development	
	DOD Department of Defense GAO General Accounting Office	
	VA Department of Veterans' Affairs	
	Page 5 GAO/PEMD-10.3.1 Content A	nalysis

What Content Analysis Is

A Definition of Content Analysis

In content analysis, evaluators classify the key ideas in a written communication, such as a report, article, or film. Evaluators can do content analysis of video, film, and other forms of recorded information, but in this paper, we focus on analyzing words. Here is a formal definition of content analysis: it is a systematic research method for analyzing textual information in a standardized way that allows evaluators to make inferences about that information. (Weber, 1990, pp. 9-12, and Krippendorff, 1980, pp. 21-27) Another expression of this is as follows: "A central idea in content analysis is that the many words of the text are classified into much fewer content categories." (Weber, 1990, p. 12)

The classification process, called "coding," consists of marking text passages with short alphanumeric codes. This creates "categorical variables" that represent the original, verbal information and that can then be analyzed by standard statistical methods. The text passages can come from structured interviews, focus group discussions, case studies, open-ended questions on survey instruments, workpapers, agency documents, and previous evaluations.¹ Content analysis is particularly useful in GAO work because of the large quantity of written material that evaluators typically collect during a project, especially when it comes from diverse and unstructured sources.

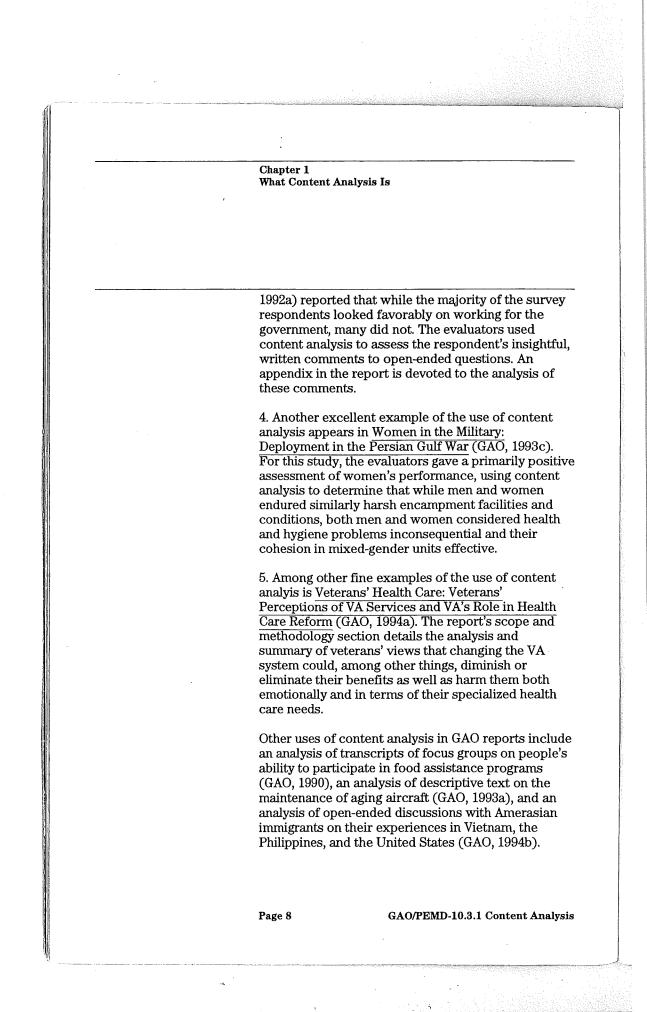
To classify a document's key ideas, the evaluator identifies its themes, issues, topics, and so on. The result might be a simple list of the topics in a series of meeting notes. Content analysis can go further if the evaluator counts the frequency of statements, detects subtle differences in their intensity, or examines issues over time, in different situations, or from different groups.

¹See appendix I for a brief discussion of related forms of textual analysis. Babbie (1992) and Weber (1990) give an overview of the form of content analysis we discuss in this paper.

Page 6

	Chapter 1 What Content Analysis) Is
		,
	the formal content of describe the attitude that material. For ex- assess the effects of people from their pe- open-ended intervie outlook on life, lone evaluator could asses broadcasts by analy	sis can not only help summarize of written material; it can also es or perceptions of the author of cample, if an evaluator wanted to a program on the lives of older erspective, he or she could analyze w responses to determine their liness, or security. Similarly, an ess the effect of Voice of America zing the content of Soviet and radio broadcasts. (Inkeles,
'he Uses of Content Analysis	 successfully used constraints In Stars and Strip Allegations of Militatevaluators used consort of censorship, news influences on various newspaper. Details 	ys in which GAO evaluators have ontent analysis techniques. es: Inherent Conflicts Lead to ry Censorship (GAO, 1988), GAO tent analysis to help assess issues management, and other us editions of the military of technique and substance from as examples throughout this
	in First 5 Years With 1992c), GAO evalua groups discussing th student loan progra whether the Depart administer a direct l evaluators were abl	Direct Loans Could Save Billions a Proper Implementation (GAO, tors examined transcripts of focus the difficulty of implementing a m. The participants' views on ment of Education could oan program were mixed, but the the properties of the transformation the properties of the transformation the properties of the transformation the properties of the transformation the transformation of the transformation the properties of the transformation the transformation of the transformation of the transformation the transformation of the transformation of the transformation the transformation of the transformation of the transformation of the transformation of the transformation the transformation of the transformation of transformati
		ent: How Federal Employees nt As a Place to Work (GAO,
. •	Page 7	GAO/PEMD-10.3.1 Content Analysis

전화 관계 전 관계 관계



	Chapter 1 What Content Analysis Is
Computerized Content Analysis	The increasing availability of written information on computer files, and the increasing number of computer programs to analyze text files, makes content analysis easier to do than ever before. Moreover, computerized programs can easily code textual data and combine them with quantitative data. The evaluator can then analyze both kinds of data with various statistical methods. However, content analysis can proceed even when written information is not available in computer files.
Some Advantages of Content Analysis	
It Can Be Unobtrusive	One problem with surveys and some experimental methods is that evaluators and their informants can interact during data collection in ways other than how they would "naturally" react. For example, a content analysis of the hearing transcripts might be more useful than interviews with federal officials about what took place during public hearings on proposed environmental regulations. The officials might leave out important points, unconsciously or purposely, in order to protect themselves, but the transcripts provide the complete record. Thus, bias can be reduced during data collection. Similarly, the evaluator can eliminate from analysis survey questions that might be inappropriate because they invaded a respondent's privacy.
It Can Deal With Large Volumes of Material	Content analysis has explicit procedures and quality control checks that make it possible for only a few or a great number of evaluators to analyze large volumes of textual data. Furthermore, the explicit procedures
	Page 9 GAO/PEMD-10.3.1 Content Analysis

· · ·	Chapter 1 What Content Analysis Is
	and quality control checks allow two or more group of analysts to work on the same kind of data in different geographic locations, and computer software may be used to perform many of the required steps. (See appendix II.)
It Is Systematic	Content analysis can help evaluators learn more about the issues and programs they examine becaus it is systematic. It has structured forms that allow evaluators to extract relevant information more consistently than if they were reading the same documents only casually.
It Can Corroborate Other Evaluation Methods	When the findings from content analysis are not the main evidence in an evaluation, they can still be use to help corroborate other findings, such as response from closed-ended surveys or from economic measures. For example, Webb and colleagues have described how investigators can use "multiple operations" to increase confidence in their findings, although we do not discuss them in this paper. (Web et al., 1981)
Some Disadvantages of Content Analysis	Because content analysis is systematic, sufficient human resources must be committed to it and rigorously applied to it. This may mean, for some evaluation applications, that the benefits may not outweigh the cost of the resources. Moreover, while content analysis has safeguards against distortion of the evidence, evaluators must use judgment in codir the data. If the potential users of the results will be uneasy about the judgment-making process, content analysis may not be advisable. A different approach that does not convert text to categorical variables might be preferable. (See appendix I.)
	Page 10 GAO/PEMD-10.3.1 Content Analys

	Chapter 1 What Content Analysis Is
How to Apply Content Analysis	GAO evaluators can use content analysis to articulate a program's objectives, describe its activities, and determine its results.
Program Objectives	Many evaluations characterize a program's objectives. For example, evaluators might compare a program's legislative objectives with those of the executive branch. To do this, they might gather written or tape-recorded information from the program's legislative history and from interviews with agency officials. In content analysis, they would then be able to compare the two kinds of documentary sources to determine whether the agency's goals conform to its legislative intent.
Program Activities	To describe a program's activities, an evaluator could perform case studies, attend agency meetings, or interview program stakeholders (for example, managers, service deliverers, or beneficiaries) and then use content analysis to examine the results. For example, GAO evaluators might ask program stakeholders open-ended questions about a program's activities and then describe them by simply tabulating the categories of activities the respondents have reported.
	The extent to which program activities were accurately targeted could also be investigated. Evaluators could interview program beneficiaries and analyze their responses to assess their eligibility for the program's services. The responses could then be compared with established eligibility criteria, and the evaluators could estimate the proportion of program recipients who were truly eligible.

•

	Chapter 1 What Cont	ent Analysis Is	
Program Results	program, case stud When suc statistica 1992e, an such data program Evaluato example, criteria o the progr	aluators want to estimate the result they might take sample surveys, of ies, or examine earlier evaluation th data are quantitative, a variety of l procedures can be applied. (See d Mohr, 1988.) However, to the ex- a are textual, the evaluator can esti- results with the help of content an rs may analyze content when they uncertain about program effective r when they find many diverse crit am, are engaged in exploratory wo that structured questions did not g, or want to clarify the meaning o	reports. of GAO, ttent that imate alysis. are, for eness teria with ork, want miss
The Organization	close-end The seve analysis	led questions. n major steps in conducting a cont are outlined in table 1.1, along with	ent
-	close-end The seve analysis	led questions.	ent
of This Paper Table 1.1: Seven Steps in	close-end The seve analysis chapters	led questions. n major steps in conducting a cont are outlined in table 1.1, along with in which we describe them.	ent
of This Paper	close-end The seve analysis	led questions. n major steps in conducting a cont are outlined in table 1.1, along with	ent a the
of This Paper Table 1.1: Seven Steps in Conducting a Content	close-end The seve analysis chapters Number	led questions. n major steps in conducting a cont are outlined in table 1.1, along with in which we describe them. Step Deciding whether to use content analysis Defining the variables	ent a the
of This Paper Table 1.1: Seven Steps in Conducting a Content	Close-end The seve analysis chapters Number 1	led questions. n major steps in conducting a cont are outlined in table 1.1, along with in which we describe them. Step Deciding whether to use content analysis Defining the variables Selecting material for analysis	ent a the
of This Paper Table 1.1: Seven Steps in Conducting a Content	close-end The seve analysis a chapters Number 1	led questions. n major steps in conducting a cont are outlined in table 1.1, along with in which we describe them. Step Deciding whether to use content analysis Defining the variables Selecting material for analysis Defining the recording units	ent a the
of This Paper Table 1.1: Seven Steps in Conducting a Content	close-end The seve analysis a chapters Number 1 2 3	led questions. n major steps in conducting a cont are outlined in table 1.1, along with in which we describe them. Step Deciding whether to use content analysis Defining the variables Selecting material for analysis Defining the recording units Developing an analysis plan	ent a the
of This Paper Table 1.1: Seven Steps in Conducting a Content	close-end The seve analysis chapters Number 1 2 3 4	led questions. n major steps in conducting a cont are outlined in table 1.1, along with in which we describe them. Step Deciding whether to use content analysis Defining the variables Selecting material for analysis Defining the recording units	ent a the
of This Paper Table 1.1: Seven Steps in Conducting a Content	close-end The seve analysis a chapters Number 1 2 3 4 5	led questions. n major steps in conducting a cont are outlined in table 1.1, along with in which we describe them. Step Deciding whether to use content analysis Defining the variables Selecting material for analysis Defining the recording units Developing an analysis plan	ent a the
of This Paper Table 1.1: Seven Steps in Conducting a Content	close-end The seve analysis a chapters Number 1 2 3 4 5 6 7 In chapter to use co questions	led questions. n major steps in conducting a cont are outlined in table 1.1, along with in which we describe them. Step Deciding whether to use content analysis Defining the variables Selecting material for analysis Defining the recording units Developing an analysis plan Coding the textual material	ent the Chapt g whethe inds of al plain the

ń

Chapter 1 What Content Analysis Is

defining the variables we want to collect information about, defining the material to include in the analysis, defining the recording units, and developing an analysis plan.

In chapter 4, on implementing the analysis, we outline ways to code the textual material, including how to create codes and train coders. Chapter 5 covers the actual analysis and the reliability of the coding process, which affects the interpretation of the results. Chapter 6 concludes with a caution about major pitfalls to avoid.

The appendixes briefly present other methods for analyzing textual data, some of the computer software that can facilitate content analysis, and technical procedures for gauging the accuracy of content analysis.

Page 13

Chapter 2 Deciding Whether to Use Content Analysis

The five major factors in considering whether to use content analysis are the objectives of the assignment, the data that are available or to be collected, the kinds of data required, the kinds of analysis required, and the resources needed. Since content analysis is often part of a broader evaluation design, the decision to use it must fit within the assignment's overall design. (GAO, 1991c) While the evaluator considers during the early stages of an evaluation design whether to include content analysis, one or more of these factors may rule out its use.

Assignment Objectives

GAO often expresses an assignment's objectives in the form of three broad categories of evaluation question: descriptive, normative, or impact questions. (GAO, 1991c) In theory, content analysis can address all three categories. In practice, descriptive and normative questions are especially amenable to content analysis; program impact questions are less commonly answered through content analysis.

Answering a descriptive question provides information about conditions or events. For example, in a report on alleged censorship of news stories in Stars and Stripes, GAO used content analysis to describe the sources and nature of articles printed in the paper's European and Pacific editions. An advisory panel of professional journalists made judgments about allegations of managing and censoring the news; GAO supplied the results of its content analysis to the panel for its deliberations.

The answer to a normative question compares an outcome to a norm, or standard. In the Stars and Stripes report, evaluators made normative comparisons between news coverage and content in the military newspaper and related stories from the Associated Press and United Press International that

Page 14

	Chapter 2 Deciding Whether Analysis	to Use Content
	The question "T news stories in	urce for the Stars and Stripes stories. o what extent does the content of Stars and Stripes indicate news censorship?" is normative because it on.
	Stars and Stripe did not attempt change in Depa policy for the ne before and after GAO evaluators the perception of when they deter	s were beyond the scope of GAO's s study. For example, the evaluation to estimate the impact of a 1984 etment of Defense (DOD) editorial ewspaper by comparing news articles 1984. In another study, however, did use content analysis to examine of impact rather than the impact itself emined the views of military veterans re in VA hospitals. (GAO, 1994b)
Data Available or to Be Collected	depends on the evaluated. The an original docu conversation, d question; or a v such as a film, v be government articles or editoo interview or que discussions, adv program evalua activities, field i Some document of the assignme	content analysis is appropriate nature of the information to be nformation can be anything written: ument; a transcript of a speech, scussion, or oral answer to a erbal description of visual information ideo, or photograph. Documents may administrative records, newspaper rials, answers to questions in an estionnaire, transcripts of focus group vertising copy, judicial decisions, tions, descriptions of program notes, or summaries of workpapers. Is may already exist at the beginning nt; others may have to be created llection during the assignment.
Kinds of Data Required	choose variable	es of an assignment, evaluators s of interest. For the descriptive <u>Stars</u> gnment, for example, important

i,

	Chapter 2 Deciding Wheth Analysis	er to Use Content
	selected issue presidential ca other sources, other wire ser that conveyed 1988) Obvious	ided the frequency of stories on s, such as the Iran-contra affair and the ampaign; the percentage of stories from such as staff reporters, AP, UPI, and vices; and the percentage of stories a negative DOD image. (GAO, aly, if documents are to be useful, they to yield information on the variables
	similar to thos the only differ normative eva the kinds of da variables and	ve evaluation, the variables are often the for a descriptive evaluation, becaus ence is the addition of a criterion in t luation. In a program impact evaluation at that are required include outcome contextual variables that may be ule out rival explanations for the AO, 1991c)
Kinds of Analysis Required	with analysis i most important simple aggregation comparison of matter is textual themselves to content analysis example, in the question pertant Pacific edition covered. There data into story	ata requirements goes hand in hand requirements. In many evaluations, th at, or only, form of analysis may be a ation of quantitative data or a categorical variables. When the subj hal and the evaluation questions lend numerical descriptions or compariso sis is usually a good choice. For e <u>Stars and Stripes study</u> , a key ined to whether the European and s differed in the types of stories they effore, the evaluators classified textua topic categories and displayed most simple tables that compared frequency two editions.
	comparison of	and Stripes report required a subtleties in the language of the new ontent analysis would probably not
	Page 16	GAO/PEMD-10.3.1 Content Analy

	Chapter 2 Deciding Whether to Use Content Analysis
	have been the best methodology to use. Rather than transform the text into categories, a better approach might have been to retrieve and display comparable passages side by side. Evaluators could then systematically form conclusions about the apparent differences. (See appendix I.)
Resources Needed	In content analysis, evaluators must consider three principal types of resources: an analyst with the technical knowledge and experience to plan and direct the content analysis, personnel to do the coding, and computer capability to carry out the analysis. At least one member of the project team should know about content analysis and have experience with it. This person then takes responsibility for planning the technical aspects of the work, training the team members who will make the classifications, supervising the production of a database, and either performing or directing the statistical analysis.
	Team members knowledgeable about the subject matter must carefully read the text and code its passages. Except for the very smallest textual databases, the coding process is fairly labor-intensive. For example, in a recent AID evaluation, coding 280 interviews required approximately 4 person-weeks, even with the aid of computer software. This does not include the time devoted to developing the coding system (several days), transcribing the interviews and getting them into a form suitable for computer analysis (approximately 3 person-weeks of clerical staff time), and training the coders (2 days).
	The resources of personnel to do coding and computer capability to do the analysis are frequently interrelated because the coding task can be carried out with software. For most GAO content analyses,
	Page 17 GAO/PEMD-10.3.1 Content Analysis

<text></text>	 Chapter 2 Deciding Wheth	er to Use Content	
done by computer. This means that the textual data must be suitable for computer processing and specialized programs must be available. (Appendix II reviews some of these programs.)	Analysis		
done by computer. This means that the textual data must be suitable for computer processing and specialized programs must be available. (Appendix II reviews some of these programs.)			
done by computer. This means that the textual data must be suitable for computer processing and specialized programs must be available. (Appendix II reviews some of these programs.)			
<page-footer><page-footer><page-footer><page-footer><page-footer><page-footer><page-footer><page-footer><page-footer><page-footer><page-footer><page-footer><page-footer><page-footer><page-footer><page-footer><page-footer><page-footer><page-footer><page-footer><page-footer><page-footer><page-footer><page-footer><page-footer><page-footer><page-footer></page-footer></page-footer></page-footer></page-footer></page-footer></page-footer></page-footer></page-footer></page-footer></page-footer></page-footer></page-footer></page-footer></page-footer></page-footer></page-footer></page-footer></page-footer></page-footer></page-footer></page-footer></page-footer></page-footer></page-footer></page-footer></page-footer></page-footer>	done by comp must be suita specialized pr	outer. This means that the textual ole for computer processing and ograms must be available. (Apper	data
<page-footer><page-footer><page-footer><page-footer><page-footer><page-footer><page-footer><page-footer><page-footer><page-footer><page-footer><page-footer><page-footer><page-footer><page-footer><page-footer><page-footer><page-footer><page-footer><page-footer><page-footer><page-footer><page-footer><page-footer><page-footer><page-footer><page-footer><page-footer><page-footer><page-footer><page-footer><page-footer></page-footer></page-footer></page-footer></page-footer></page-footer></page-footer></page-footer></page-footer></page-footer></page-footer></page-footer></page-footer></page-footer></page-footer></page-footer></page-footer></page-footer></page-footer></page-footer></page-footer></page-footer></page-footer></page-footer></page-footer></page-footer></page-footer></page-footer></page-footer></page-footer></page-footer></page-footer></page-footer>			•
<page-footer><page-footer><page-footer><page-footer><page-footer><page-footer><page-footer><page-footer><page-footer><page-footer><page-footer><page-footer><page-footer><page-footer><page-footer><page-footer><page-footer><page-footer><page-footer><page-footer><page-footer><page-footer><page-footer><page-footer><page-footer><page-footer><page-footer><page-footer><page-footer><page-footer><page-footer><page-footer><page-footer><page-footer><page-footer><page-footer></page-footer></page-footer></page-footer></page-footer></page-footer></page-footer></page-footer></page-footer></page-footer></page-footer></page-footer></page-footer></page-footer></page-footer></page-footer></page-footer></page-footer></page-footer></page-footer></page-footer></page-footer></page-footer></page-footer></page-footer></page-footer></page-footer></page-footer></page-footer></page-footer></page-footer></page-footer></page-footer></page-footer></page-footer></page-footer></page-footer>			
Tag 18 Governts and		•	
<page-footer><page-footer><page-footer><page-footer><page-footer><page-footer><page-footer><page-footer><page-footer><page-footer><page-footer><page-footer><page-footer><page-footer><page-footer><page-footer><page-footer><page-footer><page-footer><page-footer><page-footer><page-footer><page-footer><page-footer><page-footer><page-footer><page-footer><page-footer><page-footer><page-footer><page-footer><page-footer><page-footer></page-footer></page-footer></page-footer></page-footer></page-footer></page-footer></page-footer></page-footer></page-footer></page-footer></page-footer></page-footer></page-footer></page-footer></page-footer></page-footer></page-footer></page-footer></page-footer></page-footer></page-footer></page-footer></page-footer></page-footer></page-footer></page-footer></page-footer></page-footer></page-footer></page-footer></page-footer></page-footer></page-footer>			
Tage 18 GG0/JEMD-10.3.1 Content Analysis			
Page 18 GAO/PEMD-10.3.1 Content Analysis	· · · ·		
Page 18 GAO/PEMD-10.3.1 Content Analysis			
Page 18 GAO/PEMD-10.3.1 Content Analysis			
Page 18 GAO/PEMD-10.3.1 Content Analysis			
Page 18 GAO/PEMD-10.3.1 Content Analysis			
Page 18 GAO/PEMD-10.3.1 Content Analysis			
Page 18 GAO/PEMD-10.3.1 Content Analysis			
Page 18 GAO/PEMD-10.3.1 Content Analysis			
Page 18 GAO/PEMD-10.3.1 Content Analysis			
Page 18 GAO/PEMD-10.3.1 Content Analysis			
	Page 18	GAO/PEMD-10.3.1 Content	Analysis

· · ·

Chapter 3 Planning a Co	ontent A	nalysis
	defining the va about, selecting the recording to Each step must begins, althoug across the step and come to g start the plann content analys be reconsidered	ing steps of a content analysis are riables the evaluator wants information g the material to be analyzed, defining mits, and developing an analysis plan. t be completed before data collection gh evaluators can move back and forth as as they develop the evaluation design rips with its practical constraints. To ing steps implies commitment to is, but the evaluation method may still d before resources have been ts implementation.
Defining the Variables	the relevant va example, we a of news stories management o management?' variable may b	t's evaluation questions lead directly to riables. In the <u>Stars and Stripes</u> sked "To what extent does the content s in <u>Stars and Stripes</u> indicate r censorship of the news In practice, however, defining a e separated into two parts: g the variable and specifying its
Conceptualizing and Categorizing	subjects, thing us answer the example, the t "image of the r was variable a and Stripes, an topics might in censorship. Im conceivably va imbalance in t	ng a variable" means identifying s, or events that vary and that will help question. In the <u>Stars and Stripes</u> wo variables "news story topic" and nilitary" were defined. News story topic cross the stories that appeared in <u>Stars</u> d the paper's distorted coverage of dicate news management or age of the military could also ry across the paper's stories, and he image of the U.S. military might be tor of news management or censorship.
	Page 19	GAO/PEMD-10.3.1 Content Analysis

Chapter 3 Planning a Content Analysis

"Specifying the categories" distinguishes one subject, thing, or event from others by putting them each and severally into a limited number of categories. Thus, to completely define a variable for content analysis, we need to specify its categories. The variable's category may be either nominal or ordinal and it must be exclusive and exhaustive. Nominal variables have no intrinsic order. For example, gender can be treated as a nominal variable with two categories----male and female-but there is nothing about either category that warrants ranking one ahead of the other. Ordinal variables do have an intrinsic order. For example, attitude is often divided into categories such as greatly dislike, moderately dislike, indifferent to, moderately like, and greatly like. These categories can be ranked from top to bottom or bottom to top.¹

Categories must be mutually exclusive and exhaustive. If they overlap, then information may be erroneously classified. Likewise, if the categories do not cover all possible classes of information, then a variable may be misclassified or not recorded at all.

News story topic in the Stars and Stripes example was a nominal variable that had five categories: acquired immunodeficiency syndrome, Iran-contra, strategic issues (such as Intermediate Nuclear Forces and the Strategic Defense Initiative), the 1988 presidential campaign, and other. Each news story could thus be conceptually labeled as fitting into one of these categories. The first four categories corresponded to politically sensitive topics, so they seemed relevant to the evaluation question. The fifth category, "other," ensured that all stories would be labeled.

Military image was also a nominal variable but it had four categories: negative, neutral, positive, and mixed.

¹See Babbie (1992, ch. 5) for a general treatment of conceptualization and measurement and Weber (1990, sec. 2) and Babbie (1992, ch. 12) for discussions of categories.

Page 20

	Chapter 3 Planning a Conte	nt Analysis
	into one of the the three categ would have bee category "mixe some stories w fourth category	y about the U.S. military was placed categories. If the variable had had only pries negative, neutral, and positive, it en not nominal but ordinal. The d" was included because without it ould not have been classified. This helped ensure that the categories exclusive and exhaustive.
etermining the umber of ategories	Some variables categories. For categories (the weekend). For categories is vi use judgment a question. In the <u>Stars and</u> needed evidend management of categories of ne	he number of categories for a variable? seem to have an intrinsic set of example, a week can have seven seven days) or two (weekdays and news story topic, the list of possible rtually endless, so the evaluator must nd be guided by the evaluator <u>A Stripes</u> assignment, the evaluators ce to show the extent, if any, of news censorship. Studying all possible ews story was not feasible, so they se for which they could determine
	can be handled and the analytic limits. And, cer become very co numerous. Gen assigned to eac the final steps of the coding proo coding are know	manipulation. mit to the number of categories that is important. Both the coding process cal tools available may suggest upper tainly, the interpretation of results can omplicated when categories are erally speaking, the categories h variable should not exceed seven in of the analysis but may include more in cess because later, after the results of wn, evaluators can combine some y may not, however, expand them.
	Page 21	GAO/PEMD-10.3.1 Content Analysis

	Chapter 3 Planning a Conte	ent Analysis
	neutral point. I number of cate middle ground attitude, the fiv moderately dis and greatly like greatly dislike, and greatly like	variables have a natural middle or For those that do, selecting an uneven egories allows coders to determine a . For example, for observations about ve categories greatly dislike, like, indifferent to, moderately like, e are better than the four categories moderately dislike, moderately like, e. This is because the latter scale
Selecting Material for Analysis	To select textu analysis, evalu about a popula assignments, th the Stars and S assignments, e database. This focus groups to	forces all attitudes into either negative egories. al material to include in the content ators may find it easiest to think first tion of documents. For some his population may already exist, as in stripes evaluation. For other valuators have to collect data into a happened when GAO evaluators used to obtain responses to food assistance adian reservations. (GAO, 1990)
Defining a Document	minimally size information. A of <u>Stars and St</u> a document be items that are p self-contained. document. Mos documents, bu had separate a aggregate of do open-ended info document. How were limited to	ould be physically separable, d, and self-contained textual letter is a document. Each daily edition ripes is a document. A file folder is not cause it contains within it smaller ohysically separable, some of which are A book is somewhat ambiguous as a st books could be considered t an edited book in which each chapter uthors might better be thought of as an ocuments. A transcription of an erview would probably be defined as a vever, if the scope of the evaluation or responses to just one interview a transcription of just the pertinent
	Page 22	GAO/PEMD-10.3.1 Content Analysis

	Chapter 3 Planning a Con	tent Analysis
	latitude in de	be the document. Thus, evaluators have fining a document. The guiding principle valuation's purpose and needs determine
Choosing a Sampling Method	too large to b options are a nonprobabilit the right choi need to gener and if the pro sampling are Nonprobabilit or purposeful generalization sampling pro probability sa	ecessary when a document population is e analyzed in its entirety. Two broad vailable, probability sampling and cy sampling. Probability sampling may be ce if the evaluation question implies the ralize from the sample to the population cedures required for probability practical under the circumstances. ty sampling, sometimes called judgment sampling, may be the right choice if n is not necessary or if probability cedures are not practical. Examples of impling and nonprobability sampling are and Patton (1990, pp. 169-83),
	appropriate. I personnel act sample of per self-contained	nments, multistage sampling is For example, in a study of federal ions, one might first select a probability sonnel folders—an aggregate of d documents—and then, in the second "action" documents within the folders.
	For example, GAO reports, recommendat plus its supporter reports. Webb be sampled in semantic coh segments may	ocument's segments may also be useful. in a study of recommendations from we might probabilistically select one tion (that is, the recommendation itself orting material) from each of several er (1990) recommends that documents a their entirety in order to preserve erence. However, the sampling of y be a good strategy when a document tantial amounts of material not relevant
	Page 23	GAO/PEMD-10.3.1 Content Analysis

	Chapter 3 Planning a Cont	ent Analysis
	to the study of	r when it is desirable to draw
	-	om a large number of lengthy
	Since two edit published—da reasonable po issues of Stars ending in 1988 request in 198 edition contain	Stripes content analysis used sampling ions of the paper had been ullies in Europe and the Pacific—a pulation of documents would be all and Stripes published in the decade (The Congress had made its study 7.) During the decade 1978-88, each ned 28 pages, so the document s much too large to be studied in its
	proportions, t sample of doc issues of both were publishe they chose on purposes, they that dealt with	textual material to manageable ne evaluators chose a nonprobabilistic uments. Specifically, they selected all the Pacific and European editions that d in March 1987. ² For content analysis y news stories. For comparison also identified all AP and UPI stories DOD and the U.S. military and with s otherwise cited in the allegations of
Defining the Recording Unit	selected the te to define the r portion of text label. For exar was the focus objective was stories had be censorship. Th	rs have defined the variables and xtual material, their next major task is ecording units. A recording unit is the to which evaluators apply a category nple, the <u>Stars and Stripes</u> news story of analysis in that the evaluation to draw conclusions about whether the en subject to news management or therefore, the news story became the each news story was categorized by
	months after the H	choosing this particular month was that it fell 6 acific editor in chief had been appointed and ssional inquiry about censorship in the paper.
	Page 24	GAO/PEMD-10.3.1 Content Analys

(J)^{III}

	Chapter 3 Planning a Content Analysis
	topic, and each news story about the U.S. military was categorized by image. In general, six recording units are commonly used: word, word sense, sentence, paragraph, theme, and whole text. (Weber, 1990)
Words	When words are the recording unit, evaluators categorize each individual word. This recording unit is well-defined because we know the physical boundaries of a word. When all words have been placed in categories, a content analysis becomes simply a word count. Although word counts would probably find limited application in GAO, knowing the frequency of key words may be useful. Most content analysis software and some other specialized forms of software can automatically count individual words. ³
Word Sense	"Word sense" is a variation on words as units. Some computer programs can automatically distinguish between the multiple meanings of a word and can identify phrases that constitute semantic units the way words constitute semantic units. The word senses can then be counted just as if they were words. Applications in GAO are probably limited.
Sentences	Sentences may occasionally be useful recording units, especially in structured material such as written responses to an open-ended questionnaire item. Although the physical boundaries of sentences are well-defined, using them as units implies human coding, because computer programs cannot automatically classify sentences as they do words and word senses.
	³ The word count is automatic because humans do not have to code the recording units before analysis. The computer programs simply make a pass through the document, keeping count of all individual words encountered.
i.	Page 25 GAO/PEMD-10.3.1 Content Analysis

	Planning a Conte	ent Analysis
Paragraphs	A paragraph is	a structured unit above the sentence
	paragraph emb assignment of	ecording unit. Sometimes, however, races too many ideas for consistent he text segment to a single category e problem of unreliable coding hapter 4).
Theme	coding open-er can include the a response to s recording unit, describes a the subject" (1969, delineates a sir individual sema paragraphs. Th recording unit whether, at one coded or, at the paragraphs. Ho coders necessa the boundaries	ably better suited than sentences to ded questionnaires because a theme several sentences that are common uch questions. Theme is a useful if somewhat ambiguous. Holsti me as "a single assertion about some p. 116). The boundary of a theme gle idea; we are not restricted to the mitic boundaries of sentences and e evaluator who defines theme as a should include guidance regarding extreme, sentence fragments can be o other, paragraphs or multiple wever, even with such guidance, rily use their judgment in determinin of particular theme units and may reliable in their coding.
Whole Text	but still with cl example, in the news story was physical and ot ordinarily use t or syndicated c	recording unit larger than a paragraphical boundaries. For Stars and Stripes assessment, a who a unit of analysis. A news story has her attributes that coders can be distinguish it easily from editorials olumns. In the extreme, an entire be a recording unit. Whole-text coding unreliable.
Developing an Analysis Plan		an for an analysis is the final plannir e data back to the evaluation questio

	Chapter 3 Planning a Conten	t Analysis
		ost content analyses have focused on variables or their frequency, intensity, ace or time.
The Presence of a Variable	a variable in a de the roles and pe GAO evaluators and treated the document. One job performance and negative. In evaluators simp groups in which or negative view That is, a given to number of posit	mes focuses on the mere presence of ocument. For example, in examining rformance of women in the military, conducted a number of focus groups transcript for each group as a variable was "attitude about women's e," and it had two categories, positive one part of the analysis, the y tabulated the number of focus participants registered either positive s about women's job performance. focus group was described not by the ive and negative views that that group ast by whether it expressed any tive views.
The Frequency of a Category	more than simple documents in with how federal emp place to work, G each with two ca was attitude abore and negative. The open-ended quest questionnaire set they counted all coded across all et al. (1988) says	mber of times a category is coded is y tabulating the number of hich the code appears. In a study of oloyees view the government as a AO evaluators identified 21 variables, ategories. For example, one variable out pay with two categories: positive e evaluators gathered answers to an stion at the end of a mail-out nt to a random sample of employees; instances in which each category was documents. (GAO, 1992b) Singleton that the frequency count is the most of or measuring content.
	Page 27	GAO/PEMD-10.3.1 Content Analysis

	Chapter 3 Planning a Content Analysis
Intensity	Analysis of intensity assumes ordinal categories. (GAO, 1992e) We often measure the intensity of a person's opinions or attitudes, but other kinds of intensity variables are possible. For example, in one study, coders rated the strength of association between learning outcomes and 228 different factors in 179 reviews of school learning research. Strength of association had three categories: (1) weak, uncertain or inconsistent relationship to learning, (2) moderate relationship, and (3) strong relationship. The primary data analysis was the computation of means for groups of variables. (Wang, Haertel, and Walberg, 1990)
Space or Time	Analyzing the space or time devoted to a topic in a document is common in content analysis. For example, the newspaper space (measured in column inches) associated with a topic may reflect the importance of a topic. For television or radio, air time is a similar measure. Note that using space or time in content analysis requires more than just coding the topic. For example, in one study, evaluators first used column inches to draw conclusions about newspaper coverage of foreign news and then applied a statistical test to compare differences in coverage between newspapers that had overseas staff with those that did not. (Budd, Thorp, and Donohew, 1967 pp. 12-13)
Analysis Options	In developing a data analysis plan, evaluators depend for analysis options on the measurement level of the variables—nominal, ordinal, or interval (or ratio). (GAO, 1992e) When evaluators choose nominal variables, they commonly tabulate category frequencies, but other possibilities exist. (Reynolds, 1984) With ordinal variables come other possibilities. (Hildebrand, Laing, and Rosenthal, 1977) Interval, or
	Page 28 GAO/PEMD-10.3.1 Content Analys

÷

Chapter 3 Planning a Content Analysis

ratio, variables—which may be used in conjunction with variables coded from qualitative information—afford many possibilities for data analysis and are well covered in many statistical textbooks. (Moore and McCabe, 1989)

Page 29

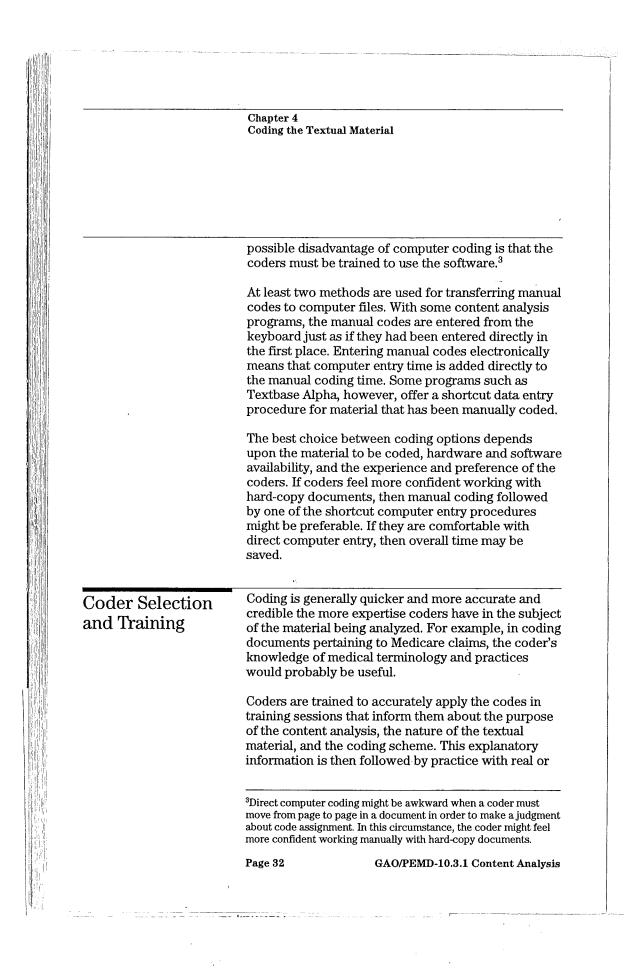
Coding the Textual Material

Coding means to mark recording units-that is, textual passages-with short alphanumeric codes that abbreviate the categories of variables and that carry other information as well. In this chapter, we assume that all the textual material for content analysis is in computer-readable form. Figure 4.1, for example, shows a fragment of a response from an interview into which the code "[costshn-36" has been inserted above line 33. The left bracket signals to the particular software employed here that the characters that follow it are a code. The letters "costshn," standing for "cost-sharing negative," are a coded way of saying that the lines beginning with line 33 include a negative statement about cost-sharing. The number 36 means that the coded passage that begins on line 33 ends on line 36.

Figure 4.1: A Coded Passage

[costshn-36 33 commitment. 34 to formula; 35 to tie to 1	our training a ong-term sustai	simply to prove tion level should be tied activities are not easy nability; in this can't really pay.
	can relatively ex counting the co document of the	nent has been marked, the evaluator speditiously analyze it by, for example, des. Counting the instances in the e code in figure 4.1 would tell the ng about the document's negativity ring.
Creating Codes	of text. Before e must first create	y abbreviations, or tags, for segments valuators can code a document, they a code for each variable's categories. or, a code should be an abbreviated
	Page 30	GAO/PEMD-10.3.1 Content Analysis

	Chapter 4 Coding the Textual Material
	version of a category. In figure 4.1, for example, the variable is "attitude toward cost-sharing," and it has three categories: negative, neutral, and positive, labeled n, 0, and p. When coders identify a textual statement about cost-sharing, they can easily insert the correct code because the choices are "costshn," "costsh0," and "costshp."
	Many coding schemes are possible, depending on software constraints. Software usually limits the type of characters that can be used, the total number of characters in the code, and upper case versus lower case alphabetic characters. ¹
	Evaluators should define their codes in a coding manual that they prepare for training coders and for their use during actual coding. The manual should at minimum contain the list of codes and what they mean and overall coding guidance.
Coding Options	Textual material can be coded directly on the computer or it can be coded manually and transferred clerically to electronic media. With the latter option, a coder works with hard-copy documents and simply marks the passages with a pencil or colored marker. Training requirements are minimal. ²
	Some content analysis software programs make it relatively easy to code directly from the computer keyboard. A document is displayed on the screen, and the coder enters codes directly into the text. The
	¹ For a more general discussion of code types and coding schemes, see Miles and Huberman (1994, ch. 4).
	2 Coding can be separated into two parts: (1) the judgmental task of applying the codes to the textual material and (2) the clerical task of entering the codes into the computer. The same person need not do both tasks.
	Page 31 GAO/PEMD-10.3.1 Content Analysis



	Chapter 4 Coding the Textual Material	
÷		
	-involute d tout On diag	
	simulated text. Coding accuracy may requestions with intersession feedback to the	
The Potential for Coding Error	The four interrelated potential sources of inaccuracy in most applications of conter are (1) deficiencies in the documents, (2) the judgment process, (3) coder bias, and error. (Orwin, 1994) For example, a poorl document may lead to a coder's making a decisions, or ambiguity in the judgment p set the stage for coder bias.	nt analysis ambiguity in . (4) coder y written mbiguous
Deficiencies in the Documents	If a document is vague, the coder may be uncertain and make mistakes. Deficiencie original documents cannot usually be rem coding conventions can help achieve code consistency. For example, ambiguity in a Stripes article about weaponry may lead a doubt whether to code it as a "strategic is not code it because it is really about tactif case, the evaluators would do well to esta conventions in the coding manual and to a them during coder training.	es in the nedied, but er <u>Stars and</u> a coder to sue" or to cs. In this ublish coding
Ambiguity in Making Judgments	In all but the most straightforward of vari coders have to exercise judgment, and jud opens the door for error. For example, in the evaluation reports from international coders used a five-point scale to rate the e which the objectives of the various aid pro- been met. At first, short phrases defined to the scale; at the highest level, for example were "fully achieved" or "almost fully achieved" Practice coding sessions revealed inconsist among the coders, so some coders sugges numerical scale would be better—objective	Igment a study of aid projects, extent to ojects had he points on c, objectives leved." stencies ted that a
	Page 33 GAO/PEMD-10.3.1 Con	ntent Analysis

	Chapter 4 Coding the Textual :	Material
	inconsistency still provided both wo result was coder o The changes to th	at achieved"—but some l occurred. When a third scale rd and numeric definitions, the consistency at the necessary level. e coding instrument and the trainin ntributed to this improvement.
Coder Bias	would have no pro "Ambiguities in th are related in that environment for b 142). Training help unintentional bias spot coders whose	ne a topic about which a coder econceptions. As Orwin notes, he judgment process and coder bias ambiguity creates a hospitable bias to creep in unnoticed" (1994, p. ps coders stay on guard against s, and the trainers may be able to e bias is intentional. It also helps if signed to coders randomly.
Coder Error	criteria incorrectly code. Such error o or disfavor certain Wise choices in co	to occasionally apply the coding y or just write down the wrong can be systematic, tending to favor n categories, or merely random. onstructing category labels can help tes, as can proper training.
Intercoder Reliability	reliability." It mea coders assign the Much inconsisten many circumstance estimates of intere- to judge the readin training to actual intercoder reliabil should examine th	en referred to as "intercoder ns the degree to which different same codes to segments of text. cy can generate misleading data. In ces, evaluators can make numerical coder reliability and use the results ness of coders to proceed from coding (see appendix III). To check lity during practice, either coders to same documents or else a subset should be the same for all coders.
	Page 34	GAO/PEMD-10.3.1 Content Analys

Chapter 4 Coding the Textual Material

Systematic Error

Even when coders are relatively consistent from one to another, coding can still produce systematic error: the coders as a group tend to make the same errors in assigning category codes to segments of text. In general, gauging the extent of systematic error is more difficult than checking intercoder reliability because it implies that someone knows the "true" codes for text segments. No one in fact has such knowledge. However, evaluators may be able to detect gross levels of systematic error during training and then redefine the variables' categories and modify the coding manual.

Selecting and Managing Documents

Using All the Documents

Even though the population of documents may seem conceptually clear, assembling them for coding generally has three problems: missing documents, inappropriate documents, and uncodable documents. There may be a discrepancy between the supposed population of documents and those actually located. For example, in an evaluation of international development projects in existence over a 10-year period, the documents sought were project evaluation reports, but reports could not be found for all the projects. When documents are missing even after a persistent search, evaluators should note the probable reasons before proceeding with the content analysis. When substantial numbers of documents are missing, the content analysis must be abandoned.

An inappropriate document is one that does not match the definition of document required for the analysis. Almost inevitably, upon inspection, some

Page 35

	Chapter 4 Coding the Textual Material	
	documents prove inappropriate for the content analysis. For example, in the international development study, some reports that had been labeled and indexed as project evaluation report not actually fit that description. Inappropriate documents should be discarded but a record sho be kept of the reasons.	
	Some documents might match the requirements analysis but turn out to be uncodable. For examp missing pages or ambiguity of content raise such severe doubts about the quality of the data that i would be better not to include such documents i analysis.	ple, i t
	Once the set of working documents has been determined, the person in charge of coding shou record each document in a log. Each document should be given a unique number, and as the cod proceeds, the following minimal information sho be recorded: the coder it was assigned to, the da was coded, and unusual problems.	ing ould
Using a Sample of Documents	When the documents to be coded are a sample of population, the sample should be chosen from the working population identified in the procedures above. See chapter 3 on selecting material for an for some of the sampling considerations.	ie
Applying Codes	In manual coding on hard-copy documents, the or simply marks the boundaries of the recording un and writes the code in the margin of the docume in figure 4.1. It is often helpful and speedier to us different colored pens for each variable. The procedure is similar when using a computer, but details depend on the software. Coders can link comments to a recording unit in coding manually	it nt, as se the brief
	Page 36 GAO/PEMD-10.3.1 Content A	nalysi

٠,

	Chapter 4 Coding the Textual Material			
•				
	with some software. Such comments may be useful during data analysis to give a rationale for the code, to make cross-reference to another passage in the document, to flag the coder's uncertainty, and so on.			
Codes That Overlap	In either manual or computer coding, two codes can overlap: the recording unit for one variable overlaps the recording unit for another variable. Figure 4.2 excerpts an interview in which one objective was to find out what local officials thought about their central agency's actions. The figure shows two coded variables: "weaknesses in the agency's strategies" and "consequences of agency actions." Weaknesses in the agency's strategies had three categories: inconsistency (coded here as "in"), micromanaging, and other. Consequences of agency actions also had three categories: inefficiency (coded here as "in"), vulnerability to fraud, and other. The code "[weakin-92" indicates that the passage between lines 88 and 92 identifies inconsistency as a weakness of the central agency. The code "[consin-93" between lines 89 and 93, and therefore overlapping the first code, indicates that a consequence of agency action—in this case, inconsistency—is inefficiency.			
Figure 4.2: Overlapping Co	odes			

The agency needs to be more consistent in its strategies and priorities. It often appears that [consin-93 90 they latch onto whatever fad is in fashion (e.g., 91 AIDS, working with teenagers, etc), adopt a 92 strategy, and then alter it the following year. 93 This causes confusion and inefficiencies.

Nested Codes

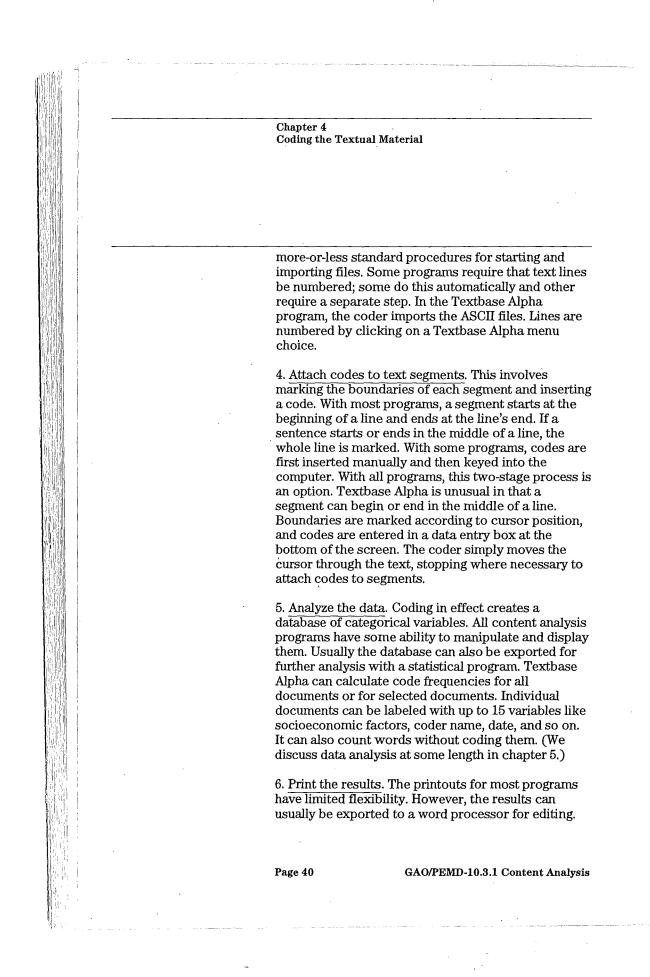
A code is nested within another when the recording unit for one variable completely envelopes the

Page 37

	Chapter 4 Coding the Textual Material
	recording unit for another variable. Figure 4.3 shows a coded portion of an interview for two variables. One is "view about time spent on financial management" with three categories: excessive, about right, and insufficient. The other is "causes for project delays" with four categories: financial management problems, insufficient staff, supply shortages, and other. Code "[fimgtex-424" indicates that a passage between lines 416 and 424 expresses the view that time spent on financial management is excessive. Code "[delayfm-424" indicates that a passage between lines 417 and 424 attributes project delays to financial management problems. The second passage is nested within the first; as may be seen from the figure, nesting is a special case of overlapping.
	Coders may find it useful to account for structured data associated with a document. When coding responses to open-ended interview questions, for example, they might want to crosstabulate the coded text variables with demographic variables such as gender, age, and ethnicity. The demographic variables can be added easily by hand or with computer software.
Figure 4.3: Nested	Codes
[fimgtex-424	
416 417	Financial management can take an excessive amount of time. The grantee has experienced serious
[delayfm-424 418 419 420 421 422 423	delays in getting financial requests approved when an error is made either by the grantee in its submission or by the agency in processing the request. For example, when the exchange rate changes after the submission, the agency requests that the grantee recalculate the budget and
424	resubmit its request.

Page 38

Chapter 4 **Coding the Textual Material** Using a Computer This section assumes that the documents to be coded are available in a word processing format such as to Code WordPerfect and that coding proceeds with the computer program called Textbase Alpha. Textbase Alpha was designed for the analysis of qualitative data, but it was not specifically oriented toward traditional content analysis. However, it is simple to use, and it performs the basic content analysis tasks. (The distinction between qualitative analysis programs and content analysis programs is described in appendix I.) There are seven steps to coding such documents. 1. Edit the documents with the word processor. While content analysis programs ordinarily have a text editor function, these are usually primitive; some analysis programs require that margins have particular settings and other special formats. With Textbase Alpha, a feature called "prestructured coding" can be used to some advantage. Suppose a document contains a series of paragraphs, each a response to an open-ended question on a mail-out interview. Pressing a Textbase Alpha function key automatically codes the paragraphs with appropriate labels such as Question 1, Question 2, and so on, so that they can be retrieved or counted by their labels. For prestructured coding to work, the first word of each paragraph must be the label and the paragraph must have a hanging indent. 2. Create an ASCII file with the word processor. It is usually necessary to strip away the word processor's formatting codes by saving the file as an ASCII file. Content analysis programs can import ASCII files. In the Textbase Alpha example, WordPerfect must be used to create the ASCII file. 3. Start the content analysis program and import the ASCII data files. Content analysis programs follow Page 39 GAO/PEMD-10.3.1 Content Analysis



Chapter 4 Coding the Textual Material

In our Textbase Alpha example, the results of analysis can be either printed or written to a WordPerfect file that can be opened later.

7. Export the results. Most content analysis programs can create ASCII files so that the results can be exported either to a word processing program for editing and subsequent incorporation into a report or to a statistical program for further analysis. Some programs can export files specifically for standard statistical packages such as SPSS. Textbase Alpha can construct files for display and for statistical analysis in programs such as SPSS.

Page 41

ş

Chapter 5 Analyzing th	ne Data	
	providing a brid has been achiev forms of analys	content analysis is coding—that is lge from words to numbers. Once red, data analysis follows the usua is. This chapter is a brief overview ks, since relevant statistical metho able.
Preparing for Data Analysis	the occurrence given category and Stripes arti the military) or occurrences (for articles in the F Planning the co duplicative and computer progra burden and help	tic task in content analysis is to co of codes, whether all occurrences (for example, all occurrences of S cles that portray a negative image only certain subcategories of or example, separate counts of suc cacific and European editions). unting task in advance avoids unnecessary effort. However, using rams to do the counting lessens that pos the analysis evolve (assuming, or appropriate variables have been
	programs differ might be easy to awkward or evo II gives a brief s should consult several types of	oftware is important because substantially. A form of analysis to p implement with one program car en impossible with another. (Appe summary of this variation.) Evalua with someone who is familiar with software before choosing one an sable to use more than one compu
Estimating Reliability	consistency is i substantially, th become questic minimizing unre	oders code the documents, their mportant. If the coders differ ten the results of the content analy nable. Chapter 4 outlined steps for eliability. Another important step is documents to several coders at or
	Page 42	GAO/PEMD-10.3.1 Content An

	Chapter 5 Analyzing the Data			
-	so that estimat appendix III).	es of reliability can be made (see		
Counting a Code's Frequency	simplest and o analysis. Draw assignment, ev that presented compared the articles with n- were sufficient percentages. T the wire service	ences from the frequency of codes is the ften the most useful form of data ing conclusions in the <u>Stars and Stripes</u> aluators counted the number of articles a negative image of the military and number to the number of wire service egative images. Because the numbers ly large, the evaluators used he analysis showed that 47 percent of e stories portrayed a negative image propean edition had only 35 percent and tion 27.		
Finding Associations	association be Stars and Strip articles on var Pacific and Eu content analys to the variable	counting, evaluators might look for an tween two or more variables. In the es assignment, the frequency of news ious topics was compared between the ropean editions. In the language of is, the variable "topic" was compared "edition." Topic had the subcategories ontra, AIDs, strategic treaty, and mpaign.		
	similar to table association between to show the us with knowled say that the value suppose we have chosen articles the European of article from the	and Stripes report contained a table 5.1, with which we can examine the tween topic and edition. If the data that knowledge of one variable provides edge about the other, we would then riables were associated. For example, we a bin containing 100 randomly a from the Pacific edition and 100 from edition. If we randomly select one e bin, and if it is about Iran-contra, does but that topic tell us which edition the		
	Page 43	GAO/PEMD-10.3.1 Content Analysis		

Chapter 5 Analyzing the Data

variables are associated.

Table 5.1: Frequency of Stars and Stripes Stories on Selected Topics

				l Constant al	
	Pacific	edition	European edition		
Topic	Number	Percent	Number	Percent	
U.S. military	71	52.2	144	- 55.8	
Iran-contra	33	24.3	45	17.4	
AIDS	17	12.5	33	12.8	
Strategic treaty	10	7.4	20	7.8	
Presidential campaign	5	3.6	16	6.2	

100.0

258

100.0

article appeared in? If the answer is yes, the two

Table 5.1 shows that the percentage of articles on Iran-contra was somewhat greater in the Pacific edition; the percentage of articles on the presidential campaign was somewhat greater in the European edition. The remaining categories do not show much difference. Thus, there may be a weak association between topic and edition. That is, topic only is somewhat predictable from edition, or edition only is somewhat predictable from topic.

136

A table like this may disclose a relatively strong relationship between variables, but often the relationship is ambiguous. By subjecting the data to a statistical analysis, moderate or weak associations can readily be established. Because both variables are unordered—that is, they are nominal variables—we could compute a statistic like Cramer's V with statistical software.¹ Cramer's V ranges from 0, indicating no association, to 1, indicating perfect association. The data in table 5.1 yield a value for V turns of 0.09, a very modest degree of association.

¹Sometimes the statistic is called Cramer's C—as, for example, in Seigel and Castellan (1988).

Page 44

Total

Chapter 5 Analyzing the Data The methodology and results of a content analysis Reporting the should be reported the way they are for other Methodology and evaluations. The methodology should be described in Results sufficient detail that readers will have a clear understanding of how the work was carried out and its strengths and limitations. For example, the report nt should reveal .8 .4 .8 .8 the evaluation question addressed; the nature of the material analyzed; the variables coded and the coding categories; whether documents were sampled and, if so, how; the recording units; the coding procedures and copies of coding .2 instruments; .0 the statistical analysis techniques; and limitations that would prevent another from using the information correctly. The verbal conclusions from the content analysis should be backed up by tables and statistical summaries. Where it is applicable, evaluators should include statements about the statistical precision of the findings. 3 Ł e GAO/PEMD-10.3.1 Content Analysis Page 45 is

	Avoiding Pitf	falls
		Evaluators planning a content analysis should be aware of some pitfalls ahead of them. The ready availability of relevant material can lead to aimless and expensive fishing expeditions motivated by the hope of turning up something interesting. Quantifying documentary information may produce important and interesting data, but mere counting for the sake of counting is likely to produce precise but meaningless or trivial findings. Below are some steps to take to avoid the pitfalls.
	Planning	
	Be Clear About the Questions	The evaluation questions drive the study. If they are ambiguous or not suited to the users' needs, even a well-implemented method will produce findings of doubtful value. To be clear about the questions means to state them as specifically as possible so that the answers will be useful to decisionmakers. One exception to this rule—probably the only exception—is when the main purpose of the study is for evaluators to learn systematically about a substantive area in preparation for doing a main study. When this is the goal, the findings may not be directly useful to decisionmakers, but they should be a stepping stone to subsequent studies designed to serve policy needs.
	Consider the Broad Options	Content analysis is only one approach to drawing conclusions from textual data. Other options that allow for the retrieval and manipulation of actual segments of text are briefly discussed in appendix I. The textual methods referred to there may be better suited to answering some evaluation questions than content analysis.
		Page 46 GAO/PEMD-10.3.1 Content Analysis

ł.

5

	Chapter 6 Avoiding Pitfalls	
Define the Variables Carefully	including the sp be overstated. I cannot be used defining variabl reasonable cate specifying cates and exhaustive, ambiguously so capriciously. Fa	reful definitions of the variables, becification of their categories, cannot Pitfalls abound: defining variables that to answer the evaluation questions, es that are so ambiguous as to defy gorization and interpretation, gories that are not mutually exclusive and specifying categories that coders can work only bulty definition is one of the main unreliability in the coding process.
	definition may r questions. The p extend into the training coders may reveal prob	riables should begin early because the require a restatement of the evaluation possibility of redefinition should implementation phase, because constitutes a test of the categories and plems in making the connection riables' definitions and the assignment
Define Recording Units Carefully	nature of the va coded. For a giv can produce dif considerable th recording units. the recording un the reliability of When the recor- boundaries, as w the coder's task recording unit, a	f recording units is based upon the riables and the textual material to be ren variable, different recording units ferent findings. Therefore, ought must go into the decision on Later, the coders must understand hits and apply them in a way such that the coding process is maintained. ding units have obvious physical whole text, paragraphs, and words do, is relatively easy. When the theme is a as it often is in an evaluation, extra st be taken to avoid unreliability.
Develop an Analysis Plan		itent analysis are deceptively simple ore tempt the evaluator to postpone
	Page 47	GAO/PEMD-10.3.1 Content Analysis

	Chapter 6 Avoiding Pitfall	9
	been complete designing and evaluators will whether the a decisions—mo defining the re software—sho preliminary da Otherwise, the	nt about data analysis until coding ha ed. This would be a mistake. In implementing a content analysis, l come to several decisions that bear halysis will be possible. These ost notably, defining the variables, ecording units, and choosing the build not be made until after a ta analysis plan has been developed. e evaluator may arrive at the time for and find some important options
Plan for Sufficient Staff and Time	manual must l several times. to practice co These two ste months. The t process deper coded, the nur and the judgm Careful definit for judgment t	sis can be time-consuming. A coding be prepared and, probably, revised Coders must be trained and given tir ding until their reliability is satisfactor ps alone can easily take a couple of me required for the final coding ds upon the amount of material to be nber of variables, the number of cod- ent required for coding decisions. ion of variables will help keep the ne- o a minimum but, in most analyses, s will be complex and subtle and cod- take time.
Coding		
Produce a Coding Manual	temptation to producing onl being complet the coders' tas	manual is indispensable. Avoid the save time by not producing one or by y the skeleton of one. The time spent e will be more than repaid by making k easier and faster and, especially, by ng of the highest quality.
	Page 48	GAO/PEMD-10.3.1 Content Anal


	Chapter 6 Avoiding Pitfalls
• •	
Train the Coders Thoroughly	Good training is essential. Even experienced coders need to learn about the aims of the evaluation, the material to be coded, and the coding system. They may also need training in the software. Inexperienced coders will additionally need guidance in good coding practice—keeping proper records, adopting tactics for avoiding errors, knowing when to seek advice, an so on. All coders need practice in applying the coding system to examples of the material to be coded.
Pretest the Coding System	Pretests can be carried out in conjunction with training. Pretests with the persons who will do the final coding affords the opportunity to fix problems by redefining variables, especially the categories. Coders-in-training can give direct feedback on the difficulties they have with the coding system. There is no substitute. Pretests also provide a means for making preliminary estimates of reliability. Indeed, actual coding should not begin until reliability is satisfactory.
Develop Management Procedures	A single person should be given overall responsibility for the document coding. The best choice is usually someone who has coding experience and who will also perform some of the coding as a head coder. This person should develop detailed procedures for keeping track of documents, assigning them to coders, and maintaining a log of the process. Usually the head coder also provides the first level of troubleshooting: responding to queries from coders, resolving ambiguities about categories, and making a least preliminary decisions to remove problematic documents from the database.
	Page 49 GAO/PEMD-10.3.1 Content Analys

	Chapter 6 Avoiding Pitfalls
Analyzing and Reporting the Data	
Cross-Check Preliminary Results	Things are not always what they seem. Try to verify findings by using related variables or slightly different analysis methods. This is also a time to check on the reliability of the coding process.
Apply Statistical Tests	In some circumstances, statistical tests of significance may be appropriate. Use them to rule out chance as an explanation for the results.
Make External Comparisons	Compare the content analysis results to other forms of evidence, either in the same evaluation or from the literature on the topic.
Do Not Overstate the Conclusions	Remember the origins of the data and the assumptions they are based on. Confidence in the answers to evaluation questions and the forcefulness of the implications derived from them must fit the data and the methodology. Sometimes confidence is high but, at other times, the conclusions must be carefully qualified.
	~
	Page 50 GAO/PEMD-10.3.1 Content Analysi

~

. . *

÷



Appendix I Analysis of Qualitative Data

Content analysis applies to textual information in the form of words. An analyst can classify text into categories as described in chapter 1. The categories are treated like numerical data in subsequent statistical manipulations. The statistical analysis permits the analyst to draw conclusions about the information in the text. This is the traditional form of content analysis.

Content analysis, as defined in this paper, can be viewed as being one among a number of methods for analyzing textual data. Under the title of qualitative data analysis, Tesch (1990), describes many possibilities for analyzing textual data. A number of those alternatives classify text into categories but do not give numerical labels to the categories in preparation for statistical manipulation. (See for example, Miles and Huberman (1994) and Strauss and Corbin (1990).) Analysis in these other qualitative approaches typically involves graphic manipulation and display of text segments in the form of either codes or actual words rather than statistical manipulation. Content analysis is usually confined to statistical analysis.

We might want to address some of the evaluation questions with textual data. These questions are best answered with content analysis and other forms of qualitative analysis. To a degree, software programs such as AQUAD can be used in either situation (Tesch, 1992). AQUAD was designed for the style of qualitative analysis that retains the text segments intact. It basically offers the ability to cut and paste coded segments of computerized documents. Its ability to count codes also gives it some content analysis capability.

In designing an evaluation that will use qualitative data, consideration should be given to a variety of

Page 52

Appendix I Analysis of Qualitative Data

approaches, including but not limited to content analysis. As always, the methods the analyst chooses should be matched to the evaluation questions.

Page 53

GAO/PEMD-10.3.1 Content Analysis

is

е

 \mathbf{f}

r

)

ιd

)

t

This appendix describes computer software that may be useful to content analysis. The list of programs here is by no means complete, and it is purely descriptive, not a GAO endorsement of any program. The descriptions focus on features of the software that are necessary or optional for use in content analysis; they do not refer to other features that are not relevant to content analysis.

The content analyst must carry out several of these six functions:

1. Edit: generate and edit recorded information, including the creation of ASCII files.

2. Code: mark recording units and attach category codes.

3. Search: identify specific words, phrases, and categories.

4. Count: count the number of specific words, phrases, or categories in each recording unit.

5. Retrieve: retrieve specific words, phrases, or categories.

6. Export: create a computer file for analysis by statistical packages.

Therefore, the software in table II.1 is described in this appendix primarily in regard to these functions. The table is organized so that the software with the greatest number of features is at the top, the least at the bottom.

Page 54

Software	Edit	Code	Search	Count	Retrieve	Export
askSam	+	+	+	+	+	<u> </u>
Textbase Alpha	_	+	+	+	+	+
AQUAD	0	+	+	+	+	
TEXTPACK PC			+	+	0	+
Micro-OCP	·····		+	+		
WordCruncher	0		+	+		0
WordPerfect	+		+		0	0

^aThe software feature is adequate or better = +. The feature is somewhat limited but not totally absent = -. The feature is absent = 0.

askSam

askSam was designed not for content analysis but as a general purpose database manager that can handle structured and unstructured qualitative and quantitative data.¹ This description of its features is based on askSam version 2.0a for Windows.

askSam has been used in several GAO projects that involved the analysis of large amounts of textual information, including (1) transcripts of focus group discussions; (2) structured interviews consisting of 100 questions asked of 200 persons, several of the questions being open-ended; (3) a COBOL database transformed into an askSam database consisting of thousands of records, each including one open-ended

¹Other free-form database managers include Concordance and ideaList. See Côté and Diehl (1992) for a review.

Page 55

free text field; and (4) an automated version of the GAO open recommendations report.²

Text to be coded could be prepared on a word processor and converted to an ASCII file and then imported to askSam. However, askSam can import information directly in a variety of formats such as dBase and WordPerfect (5.x and 6.0). The program's built-in word processor is relatively flexible and can be used to enter data.

Text passages can be coded from within askSam's word processor by text-editing. That is, while the text is displayed on the screen, a code is typed in at the beginning of the passage and a single character is placed at the end of the passage. A form of automatic coding is also available; a selected character that appears in the raw text, a colon for example, can serve as a code, or field character. The text that follows that code, on the same line, can be analyzed as a coded passage.

The program has strong search capabilities for words (including codes) and phrases. Words and phrases can be counted, thus providing the basis for content analysis. The full texts for all instances of a code can also be retrieved and displayed on the screen or printed. There is no simple way to export the results of code counts to statistical programs for further analysis.

askSam's great versatility makes it harder to learn and somewhat more awkward to use than some of the

²The GAO applications mentioned here were performed with earlier versions. A number of GAO applications of askSam have been performed in conjunction with GAO's Questionnaire Programming Language (QPL). Procedures for converting QPL data files, containing the results of focus groups or open-ended interview questionnaires, for example, are given in GAO (1991b), pp. 156-63. The document also describes some of the analytical steps that may be carried out on the converted files.

Page 56

	Appendix II Software for Content Analysis
	more specialized programs such as AQUAD and Textbase Alpha.
Textbase Alpha	Textbase Alpha was developed for the qualitative analysis of data from interviews. Although not designed for content analysis, it has some numeric analysis features, and it can produce an output file that SPSS can use directly for categorical data analysis.
	Text to be coded is prepared on a word processor and converted to an ASCII file. A separate data file is created for each document. Supplementary data, such as identifiers and demographic variables may be added at this time.
	In coding, the analyst moves the cursor to mark the beginning and end of a recording unit and then keys the code so that it appears in a special data entry box at the bottom of the screen. The program also includes a prestructured coding feature in which the paragraph format of the text (prepared in the word processor) leads to a form of automatic coding. This may be especially useful for handling the responses to interviews whose paragraph-like structure corresponds to a series of questions.
	Textbase Alpha has flexible procedures for text retrieval by code. A search may be made across all documents or only selected ones (for example, only Hispanic respondents if ethnicity has been added as a demographic variable). The results of searching text passages are saved in an ASCII file, which can be viewed on screen or imported into a word processor for editing.
	The frequency of some or all codes can be counted, with the results also stored in an ASCII file. The
	Page 57 GAO/PEMD-10.3.1 Content Analysis

÷

	Appendix II Software for Cor	ntent Analysis
	textual materia selected docun The program ca document corr	lso count all or selected words in the al, and the count can be made for all or nents. an construct an SPSS file in which each esponds to an SPSS case. Demographic codes become SPSS variables.
AQUAD	primarily for th circumstances transform the r has several feat analysis. Textual materia converted to As	Alpha, AQUAD was developed the analysis of qualitative data in in which there is no intent to results to numbers. However, AQUAD tures that make it useful for content al is prepared on a word processor and SCII files for processing by AQUAD.
	10 interviews w be prepared. Coding in AQU material display processor. The passage to be c The code carrie where the segn the category lat codes on hard o	t constitutes one file. For example, if vere conducted, 10 ASCII files would AD can be performed with the textual yed on the screen as on a word cursor is moved to the line where the coded begins, and the code is entered. es three kinds of information: the line nent begins, the line where it ends, and bel. If the analyst prefers to mark the copy first, AQUAD provides a shortcut can be entered into the database.
	program, AQUA	was not designed as a content analysis AD can be used to count code I to retrieve the coded passages in GAO/PEMD-10.3.1 Content Analysis

TEXTPACK PC

TEXTPACK PC was designed for analyzing open-ended survey questions but over the years it has been extended to a variety of applications such as content analysis and literary and linguistic analysis.

In Version V, Release 4.0, for MS/DOS, the text to be coded is prepared on a word processor, which also produces an ASCII file that the program can read. All documents are included in a single file. TEXTPACK PC transforms that file to others in TEXTPACK format for use in the actual analysis. The program has minimal text-editing capability; editing is best done with a word processor.

In coding, the analyst specifies a code "dictionary" of words, sequences of words, and word roots (that is, the beginnings of words). The dictionary is created in the form of an input file for TEXTPACK PC, and the coding is automatic in that the computer looks for and counts the matches of "words" in dictionary and character sequences in the text file. Unlike Textbase Alpha and AQUAD, the recording units that are counted are limited to words, phrases, or word roots in the text. TEXTPACK PC also performs a simple word frequency count (that is, without counting sequences or word roots) without the necessity of creating a code dictionary.

The text retrieval feature identifies and displays words in context. A dictionary file is used to specify the "words" to be searched. Results are displayed in standard KWIC format with identifying information so that each occurrence can be traced back to its location in the text.

A frequency count of codes, produced as described above, can be saved to a file in a form that SPSS and SAS.

Page 59

		Appendix II	
		Appendix 11 Software for Cont	ent Analysis
M	icro-OCP	mainframe conc Oxford Concord alphabetical list occurrence of ea frequency count texts in a variety Although design which individua program can be using a somewh As with most otl would ordinarily program and con importation to M analysis, the ana which can be de Micro-OCP. The	e microcomputer implementation of a cordance program known as OCP, or lance Program. A concordance is an of words showing the context of eac ach word. It makes word lists with s, indexes, and concordances from y of languages and alphabets. ned especially for literary analysis in l words are the recording units, the used to perform content analysis by at limited form of coding. her programs, the textual material y be generated by a word processing nverted to ASCII format for ficro-OCP. To perform a content alyst also requires a "command" file, eveloped with a word processor or command file is, in effect, a set of t tells Micro-OCP what it is to do with
		inserting code c passage, but the passage. It is the occurrence of co	erial. an be coded with a word processor by haracters at the beginning of a re is no way to mark the end of a erefore possible to count the odes, but the ability to retrieve a s limited, except when words are the
		(Micro-OCP call use in the analys material is comp interview questi be marked "Q1," By appropriate u	of text passages can be marked s the markings "references") for later sis. For example, when the textual posed of answers to a series of ons, all responses to question 1 could ' those to question 2 "Q2," and so on. use of Micro-OCP commands, a given a could then be limited to responses to xample.
		Page 60	GAO/PEMD-10.3.1 Content Analys

	Appendix II Software for Content Analysis
ف	
	Micro-OCP searches for words and brings back the results in one of three basic forms: a word list, an index, or a concordance. Typical content analysis applications are producing (1) a word list of codes, along with the frequencies of the codes, (2) a concordance of selected words as a preliminary to other forms of analysis, (3) a concordance of codes a crude way to retrieve partial text passages, and (4) an index of selected words or codes to provide t basis for a second-stage "look-up" of words or codes in the text. Used in these ways, Micro-OCP can provide a rudimentary form of content analysis.
VordCruncher	WordCruncher indexes text files and retrieves and manipulates data from them for viewing or analysis. WordCruncher is primarily designed to display the text associated with words or word combinations (that is, the context). It also provides a count of the number of instances of each word and a way of creating a free-standing thesaurus, facilitating the development of categories for a content analysis.
	Before analysts use WordCruncher for content analysis, they generate the text material and code it a word processor. (Under some circumstances, WordCruncher generates second- and third-level codes automatically.) The codes consist of two parts a reference symbol and a reference label (such as "question10"), which identify the location of words i the text.
	Once the text has been coded, WordCruncher is user to produce an index—a list of words along with thei frequencies. Then, when the analyst highlights a wor and presses the enter key, the program finds each instance of the word and displays its context.
	³ Other text-indexing and retrieval software includes Folio Views and re:Search. See Côté and Diehl (1992) for a review.
	Page 61 GAO/PEMD-10.3.1 Content Analys

 \mathcal{L}

Appendix II Software for Content Analysis A word processing program, such as WordPerfect, is WordPerfect indispensable for carrying out a content analysis. It can be used to create a textual database for later use with other programs, to edit an existing database, to attach codes necessary for content analysis, and to convert from a word processor format to ASCII format. Virtually all word processors can perform these tasks and their editing capabilities are usually much superior to the primitive editing features found in most specialized content analysis programs. Some word processors have powerful search features that are useful during the early stages of content analysis. WordPerfect has QuickFinder, which searches for words and phrases within files and across files. The analyst can then scroll through the text to find the words and phrases that QuickFinder has highlighted. Used in this way, the program can be helpful in defining variables and categories and in deciding what material to code.4 QuickFinder File Indexer is an enhanced search utility included in WordPerfect 5.2 and later versions. An index of all words in a file or files is created and saved as a basis for all searches. Using the index greatly increases the speed of the search. QuickFinder allows the analyst to specify quite complex word patterns through the use of search modifiers. Thus, the analyst can search for files containing each one of a set of words (Boolean AND); any one of a set of words (Boolean OR); one word but not another: particular word forms (using "?" and "*" as wild-card characters); ⁴Many other file-indexing packages (such as Isys, Magellan, and ZyIndex), independent of word-processing packages, are available. See Côté and Diehl (1992) for a review. Page 62 GAO/PEMD-10.3.1 Content Analysis

¢ Appendix II Software for Content Analysis phrases (words next to each other);
two words within <u>n</u> number words of each other; and two words in the same line, sentence, paragraph, • page, or section (between two hard pages). Page 63 GAO/PEMD-10.3.1 Content Analysis

Appendix III Intercoder Reliability

An important measure for judging the quality of a content analysis is the extent to which the results can be reproduced. Known as intercoder reliability, this measure indicates how well two or more coders reached the same judgments in coding the data. Among the variety of methods that have been proposed for estimating intercoder reliability, we discuss three.

A simple and commonly used indicator of intercoder reliability is the observed agreement rate. The formula for this is

$$P_o = \frac{n_a}{n_o}$$

where P_o = observed agreement rate, n_a = number of agreements, and n_o = number of observations.

Table III.1 gives an example from Krippendorff (1980). Coders A and B have each assigned category labels 0 or 1 to a total of 10 recording units. They agree in 6 out of 10 cases, so

$$P_o = \frac{6}{10} = 0.6$$

1

				Red	cordin	g uni	t			
Coder	1	2	3	4	5	6	7	8	9	10
A	0	1	0	0	0	0	0	0	1	(
B	0	1	1	0	0	1	0	1	0	(

Although this indicator is simple, the observed agreement rate is not acceptable because it does not

5 Appendix III **Intercoder Reliability** account for the possibility of chance agreement. This is important because even if two coders assign codes at random, they are likely to agree at least to some extent. The expected agreement rate arising from chance can be calculated and used to make a better estimate of intercoder agreement. The chance agreement rate is fairly easy to compute when the data are redisplayed as in table III.2. Each pair of observations from coders A and B will fall into one of four cells: (1) A and B agree that the code is 0, (2) A codes 0 and B codes 1, (3) A codes 1 and B codes 0, and (4) A and B agree that the code is 1. If we count the number of instances of each pair, the results can be displayed as in table III.2. Table III.2: Observed **Co-occurrences of Codes** Coding by B 1 Coding by A 0 Total 5 3 0 8 1 1 1 2 10 Total 6 4 The following formula gives the chance agreement rate: $P_{c} = \frac{1}{n^{2}} \sum_{i=1}^{C} n_{i.} n_{.i}$ where P_c = chance agreement rate, n_i = observed row marginals (from table III.2), n_i = observed column marginals (from table III.2), and n = number of observations. Using the numbers in table III.2, the chance agreement rate is

.

Page 65

Appendix III Intercoder Reliability

 $P_c = \frac{(8)(6) + (4)(2)}{10^2} = 0.56$

Now the observed agreement rate of 0.6 does not look so good because, by chance, we could have expected an agreement rate of 0.56.

The chance agreement rate is accounted for in a widely used estimate of intercoder reliability called Cohen's kappa (Orwin, 1994). The formula is

 $K = \frac{P_o - P_c}{1 - P_c}$

where K= kappa,

 $P_o =$ observed agreement rate, and $P_c =$ chance agreement rate.

With the data in table III.2, kappa is

$$\mathsf{K} = \frac{0.6 - 0.56}{1 - 0.56} = 0.09$$

Kappa equals 1 when the coders are in perfect agreement and equals 0 when there is no agreement other than what would be expected by chance. In this example, kappa shows that the extent of agreement is not very large, only 9 percent above what would be expected by chance.

Kappa is a good measure for nominal-level variables, and it is computed by standard statistical packages such as SPSS. Seigel and Castellan (1988) discuss kappa, including a large-sample statistic for significance testing. Kappa can be improved upon

Page 66

Appendix III Intercoder Reliability

¢

when the variables are ordinal, interval, or ratio. Krippendorff (1990) provides very general, but more complicated, measures. Software programs for computing such variables have been developed in some design and methodology groups within GAO.

Page 67

Bibliography

Babbie, E.R. Survey Research Methods. Belmont, Calif.: Wadsworth, 1973.

Babbie, E.R. The Practice of Social Research, 6th ed. Belmont, Calif.: Wadsworth, 1992.

Berelson, B. Content Analysis in Communication Research. New York: Free Press, 1952.

Budd, R.W., R.K. Thorp, and L. Donohew. Content Analysis of Communications. New York: Macmillan, 1967.

Carmines, E.G., and R.A. Zeller. Reliability and Validity Assessments. Beverly Hills, Calif: Sage, 1979.

Côté, R.C., and S. Diehl. "Searching for Common Threads." Byte, 1992, pp. 290-305.

Eisner, M. "Long-term Dynamics of Political Values in International Perspective: Comparing the Results of Content Analysis of Political Documents in the USA, GB, FRG and Switzerland." European Journal of Political Research, 18 (1990), 605-21.

Fox, D. "Techniques for the Analysis of Quantitative Data." In The Research Process in Education. New York: Holt, Rinehart, and Winston, 1969.

Graesser, A.C., S.E. Gordon, and L.E. Brainerd. "QUEST: A Model of Question Answering." Computer Mathematics Applications, 23:6-9 (1992), 733-45.

Hildebrand, D.K., J.D. Laing, and H. Rosenthal. Analysis of Ordinal Data. Newbury Park, Calif.: Sage, 1977.

Page 68

Bibliography
 Holsti, O.R. Content Analysis for the Social Sciences and Humanities. Reading, Mass.: Addison-Wesley, 1969.
Inkeles, A. "Soviet Reactions to the Voice of America." Public Opinion Quarterly, 16 (1952), 612-17.
Jobson, J.D. Applied Multivariate Data Analysis. Vol. 2. Categorical and Multivariate Methods. New York: Springer-Verlag, 1992.
Kaplan, A., and J.M. Golden. "The Reliability of Content Analysis Categories." In H.W. Lasswell et al. (eds.), <u>The Language of Politics: Studies in</u> <u>Quantitative Semantics</u> . New York: George Stewart, 1949.
Kolbe, R.H., and M.S. Burnett. "Content-Analysis Research: An Examination of Applications with Directives for Improving Research Reliability and Objectivity." Journal of Consumer Research, 18 (1991), 243-50.
Kovach, C.R. "Content Analysis of Reminiscences of Elderly Women." <u>Research in Nursing and Health,</u> 14 (1991), 287-95.
Krippendorff, K. Content Analysis: An Introduction to Its Methodology. Newbury Park, Calif: Sage, 1980.
McTavish, D.G., and E.B. Pirro. "Contextual Content Analysis." Quality and Quantity, 24 (1990), 245-65.
Mauch, M.C. "Belief Schemata and the Use of Discrepant Base Rates in Judgment Making." Ph.D. dissertation. Catholic University, Washington, D.C., 1986.
Page 69 GAO/PEMD-10.3.1 Content Analysis

Bibliography	
Bibliography	
Bibliography	
Miles MD and AM Huberren Quel	litative Data
Miles, M.B., and A.M. Huberman. Qual Analysis: An Expanded Sourcebook, 2 Thousand Oaks, Calif.: Sage, 1994.	
Mohr, L.B. <u>Impact Analysis for Progra</u> Chicago: Dorsey Press, 1988.	- Lothin - orrelations
Moore, D.S., and G.P. McCabe. Introdu <u>Practice of Statistics</u> . New York: W.H. Mosteller, F., and D. Wallace. Inference	Freeman, 1989.
Authorship: "The Federalist." Reading Addison-Wesley, 1964.	
North, R.C., et al. <u>Content Analysis: A</u> <u>Applications for the Study of Internati</u> <u>Evanston, Ill.</u> : Northwestern Universit	ional Crisis.
Orwin, R.G. "Evaluating Coding Decis Cooper and L.V. Hedges, <u>The Handboo Synthesis</u> . New York: Russell Sage For	ok of Research
Patton, M.Q. <u>Qualitative Evaluation ar</u> <u>Methods</u> , 2nd ed. Newbury Park, Calif	
Ramallo, L.I. "The Integration of Subject the Content of Action: A Study of Rep- Successful and Unsuccessful Voluntee Work in Africa." In P.J. Stone et al. (ed General Inquirer: A Computer Approa Analysis in the Behavioral Sciences. C Mass.: MIT Press, 1966.	orts Written by ers for Field ds.), <u>The</u> ch to Content
Reynolds, H.T. Analysis of Nominal Da Newbury Park, Calif.: Sage, 1984.	ata, 2nd ed.
Robinson, W.S. "The Statistical Measu Agreement." American Sociological Re (1957), 782-86.	
Page 70 GAO/PEMD-10.3.	1 Content Analysis

- 60

 Bibliography			
		ι.	
	eliability of Content Analysis ale Coding." <u>Public Opinion</u> 25.		
	N.J. Castellan, Jr. <u>Nonparam</u> ne Behavioral Sciences, 2nd -Hill, 1988.		
Control and Se Description of	and D.E. Bates. "The Measure If-Control: Background, Rat a Control Content Analysis 3 (1990), 147-62.	ionale, and	
Success: A Con	. "Lexical Choices and Aesth nputer Content Analysis of 2 onnets." <u>Computers and the</u> (1990), <u>251-64</u> .	154	
	r., et al. Approaches to Socia York: Oxford University Pr		autor Parallel and a constraint of the
	., et al. "The Reliability of Ag sis." Journal of Social Psych		
Research: Grou	l J. Corbin. Basics of Qualita unded Theory Procedures ar ewbury Park, Calif.: Sage, 19	nd	
	ductory Guide to Textbase A ings, Calif.: Qualitative Rese 989.		
	tative Research: Analysis Ty . New York: Falmer Press, 1		
	AD User's Manual. Desert H ve Research Management, 1		
Page 71	GAO/PEMD-10.3.1 Con	tent Analysis	

b

Bibliography

U.S. General Accounting Office. HUD's Evaluation System: An Assessment, PAD-78-44. Washington, D.C.: 1978.

U.S. General Accounting Office. Stars and Stripes: Inherent Conflicts Lead to Allegations of Military Censorship. GAO/NSIAD-89-60. Washington, D.C.: 1988.

U.S. General Accounting Office. Food Assistance Programs: Recipient and Expert Views on Food Assistance at Four Indian Reservations, GAO/RCED-90-152. Washington, D.C.: 1990.

U.S. General Accounting Office. Designing Evaluations, GAO/PEMD-10.1.4. Washington, D.C.: 1991a.

U.S. General Accounting Office. <u>QPL Reference</u> Manual, Version 3.0, GAO/HRD Technical Reference Manual 6. Washington, D.C.: 1991b.

U.S. General Accounting Office. Federal Employment: How Federal Employees View the Government as a Place to Work, GAO/GGD-92-91. Washington, D.C.: 1992a.

U.S. General Accounting Office. Quantitative Data Analysis: An Introduction, GAO/PEMD-10.1.11. Washington, D.C.: 1992b.

U.S. General Accounting Office. Student Loans: Direct Loans Could Save Billions in First 5 Years With Proper Implementation, GAO/HRD-93-27. Washington, D.C.: 1992c.

U.S. General Accounting Office. Using Statistical Sampling. GAO/PEMD-10.1.6. Washington, D.C.: 1992d.

Page 72

)			
	Bibliography		
			•
	FAA Needs to Follo	nting Office. Aircraft Maintena ow Through on Plans to Ensure craft, GAO/RCED-93-91. 993a.	
		nting Office. Developing and U O/PEMD-10.1.7. Washington, D	
	Military: Deployme	nting Office. Women in the nt in the Persian Gulf War, Washington, D.C.: 1993c.	
		nting Office. Veterans' Health 5-14. Washington, D.C.: 1994a.	
		nting Office. Vietnamese ment, GAO/PEMD-94-15. 994b.	
	Vogt, W.P. <u>Dictiona</u> Newbury Park, Cali	ry of Statistics and Methodolog if.: Sage, 1993.	<u>y</u> .
	Influences Learning	aertel, and H.J. Walberg. "What ? A Content Analysis of Review of Educational Research, 84:1	
	Webb, E.J., et al. No Sciences, 2nd ed. B	onreactive Measures in the Soci oston: Houghton Mifflin, 1981.	<u>al</u>
	Weber, R.P. <u>Basic (</u> Park, Calif: Sage, 1	Content Analysis, 2nd ed. Newb 990.	ury
	presented at the an	on: A Singular Craft." Paper nual meeting of the American tion, Seattle, Washington, 1992.	
	Page 73	GAO/PEMD-10.3.1 Content Ana	lysis

Glossary

ASCII File	information betw accordance with	al computer file used to exchange ween applications. Constructed in a specifications of the American for Information Interchange.
Categorical Variable		nong subject, timing, and event by o a finite number of categories.
Code	of a variable and	meric term that refers to the category l often the location of a text passage. rk a text segment with a code.
Coder	A person who ar codes to text seg	nalyzes textual material and applies gments.
Intercoder Reliability	The degree of co more coders.	oding consistency between two or
Nominal Variable	A categorical variable in which the categorie inherent order.	
Ordinal Variable	A categorical var inherent order.	riable in which the categories have an
Qualitative Data Analysis	for analyzing not	f techniques, such as content analysis nnumerical information, usually but sometimes pictures, audio os, and so on.
Recording Unit	A portion of text	that a category label is applied to.
	Page 74	GAO/PEMD-10.3.1 Content Analysi

ł

Papers in This Series

This is a flexible series continually being added to and updated. The interested reader should inquire about the possibility of additional papers in the series.

The Evaluation Synthesis. GAO/PEMD-10.1.2.

Content Analysis. GAO/PEMD-10.1.3.

Designing Evaluations. GAO/PEMD-10.1.4.

Using Structured Interviewing Techniques. GAO/PEMD-10.1.5.

Using Statistical Sampling. GAO/PEMD-10.1.6.

Developing and Using Questionnaires. GAO/PEMD-10.1.7.

Case Study Evaluations. GAO/PEMD-10.1.9.

Prospective Evaluation Methods: The Prospective Evaluation Synthesis. GAO/PEMD-10.1.10.

Quantitative Data Analysis: An Introduction. GAO/PEMD-10.1.11.

(990001)

Page 75

