

Report to Congressional Committees

December 2012

DEPARTMENT OF ENERGY

Better Information Needed to Determine If Nonmajor Projects Meet Performance Targets



Highlights of GAO-13-129, a report to congressional committees

Why GAO Did This Study

As of February 2011, EM and NNSA remained on GAO's high-risk list for contracting and project management. These two offices manage numerous construction and cleanup projects that each cost less than \$750 million and are called nonmajor projects. DOE requires its program offices to establish performance targets for the expected scope, cost, and completion date of each project before starting construction or cleanup. GAO has encouraged federal agencies to use strategic workforce planning to help them meet present and future mission requirements. Two key elements of workforce planning are to identify mission-critical occupations and skills and any current and future shortfalls in these areas. GAO was asked to examine the (1) extent to which EM and NNSA nonmajor projects have met their scope, cost, and completion date targets, (2) factors affecting EM's and NNSA's management of nonmajor projects, and (3) extent to which EM's workforce plans identify mission-critical occupations and skills and any current and future shortfalls in these areas. GAO reviewed DOE documents and project data, examined EM workforce plans, toured selected DOE facilities, and interviewed DOE officials.

What GAO Recommends

GAO recommends that EM and NNSA clearly define, document, and track the scope, cost, and completion date targets for each of their nonmajor projects and that EM clearly identify critical occupations and skills in its workforce plans. EM and NNSA agreed with GAO's recommendations.

View GAO-13-129. For more information, contact David C. Trimble at (202) 512-3841 or trimbled@gao.gov.

December 2012

DEPARTMENT OF ENERGY

Better Information Needed to Determine If Nonmajor Projects Meet Performance Targets

What GAO Found

Of the 71 nonmajor projects that the Department of Energy's (DOE) Office of Environmental Management (EM) and National Nuclear Security Administration (NNSA) completed or had under way from fiscal years 2008 to 2012, 21 met or are expected to meet their performance targets for scope, cost, and completion date. These projects included a \$22 million EM project to expand an existing waste disposal facility at the Oak Ridge Reservation in Tennessee and a \$199 million NNSA project to equip a radiological laboratory and office building at the Los Alamos National Laboratory in New Mexico. Another 23 projects did not meet or were not expected to meet one or more of their three performance targets for scope, cost, and completion date. Among these, 13 projects met or are expected to meet two targets, including a \$548 million NNSA project to shut down a nuclear reactor in Russia for nonproliferation purposes; 8 projects met or are expected to meet one target; 1 project did not meet any of its targets; and 1 project was cancelled. Of the remaining 27 projects, many had insufficiently documented performance targets for scope, cost, or completion date, which prevented GAO from determining whether they met their performance targets. EM and NNSA often did not follow DOE requirements for documenting these performance targets, making it more difficult for GAO and DOE to independently assess project performance.

Several factors affected EM's and NNSA's management of their nonmajor projects that were completed or ongoing from fiscal years 2008 to 2012. These factors included the suitability of a project's acquisition strategy, contractor performance, and adherence to project management requirements. For example, EM officials managing an ongoing project to remediate soil and water at the Idaho National Laboratory used an acquisition strategy that tied incentives for the contractor to different performance milestones across the multiple subprojects within the contract, which will help the project meet its performance goals, according to EM officials. In contrast, NNSA encountered problems meeting its performance goals for a project to build an office building and radiological laboratory at the Los Alamos National Laboratory partly due to its acquisition strategy. According to NNSA project officials at the Los Alamos site office, the project team should have hired one contractor to design the project and solicited bids from other contractors to build the project rather than using the same contractor for both activities. The former strategy might have resulted in a more mature project design and more time to evaluate various contractors' qualifications to construct the project, according to the NNSA project officials.

EM's workforce plans do not consistently identify mission-critical occupations and skills and current and future shortfalls in these areas for its federal workforce. In addition, many EM workforce plans indicate that EM may soon face shortfalls in a number of important areas, including project and contract management. EM officials said that they recognize these issues and have taken a number of steps to address them, including conducting a skills assessment to identify key occupational series to target for succession planning. However, the inconsistent terms used to describe mission-critical occupations and skills in EM's workforce plans make it difficult for GAO and DOE to understand EM's most critical needs regarding its workforce.

Contents

Letter		1		
	Background	5		
	Some Projects Have Met or Are Expected to Meet Their			
	Performance Targets, but EM and NNSA Did Not Clearly			
	Document Information Needed to Determine the Performance of			
	Others	13		
	Several Factors Affect EM and NNSA in Managing Nonmajor			
	Projects	24		
	EM's Workforce Plans Do Not Consistently Identify Mission-			
	Critical Occupations and Skills or Shortfalls in These Areas	30		
	Conclusions	33		
	Recommendations for Executive Action	34		
	Agency Comments	35		
Appendix I	Scope and Methodology	37		
Appendix II	Summary of Office of Environmental Management Nonmajor			
	Projects Reviewed	41		
Appendix III	Summary of National Nuclear Security Administration			
P F	Nonmajor Projects Reviewed	46		
Appendix IV	Comments from the Department of Energy	52		
Appendix V	GAO Contact and Staff Acknowledgments	54		
Tables				
	Table 1: Number of EM FTE Employees at EM Sites as of August 2012	12		
	Table 2: Expected or Completed Performance of 44 EM and NNSA			
	Nonmajor Projects			
	Table 3: NNSA's Criticality Experiments Facility Project, Nevada National Security Site	21		

	Table 4: Extent to Which EM Workforce Plans Identify Mission-	
	Critical Occupations and Skills and Shortfalls in These	
	Areas	30
	Table 5: Variations among Selected EM Workforce Plans in	
	Identifying Mission-Critical Occupations and Skills	31
	Table 6: Performance of 17 EM Nonmajor Projects	41
	Table 7: Six EM Nonmajor Projects with No Performance Targets	43
	Table 8: Four EM Nonmajor Projects with Incomplete	
	Documentation of Performance Targets	43
	Table 9: Three EM Nonmajor Projects with Modified Scope Targets	45
	Table 10: Performance of 27 NNSA Nonmajor Projects	46
	Table 11: Two NNSA Nonmajor Projects with No Performance	
	Targets	49
	Table 12: Seven NNSA Nonmajor Projects with Incomplete	
	Documentation of Performance Targets or Final Cost	49
	Table 13: Five NNSA Nonmajor Projects with Modified Scope	
	Targets	50
Figures		
	Figure 1: NNSA Sites	6
	Figure 2: EM Sites	8
	Figure 3: The Five Critical Decisions in DOE's Project Management	
	Process	9

Abbreviations

CD critical decision

DOE Department of Energy

EM Office of Environmental Management

FTE full-time equivalent

M&O management and operations

NNSA National Nuclear Security Administration
OAPM Office of Acquisition and Project Management
PARS Project Assessment and Reporting System

PBS Project Baseline Summary

This is a work of the U.S. government and is not subject to copyright protection in the United States. The published product may be reproduced and distributed in its entirety without further permission from GAO. However, because this work may contain copyrighted images or other material, permission from the copyright holder may be necessary if you wish to reproduce this material separately.



United States Government Accountability Office Washington, DC 20548

December 19, 2012

The Honorable Fred Upton
Chairman
The Honorable Henry Waxman
Ranking Member
Committee on Energy and Commerce
House of Representatives

The Honorable Cliff Stearns
Chairman
The Honorable Diana DeGette
Ranking Member
Subcommittee on Oversight and Investigations
Committee on Energy and Commerce
House of Representatives

Since 1990, we have reported that the Department of Energy (DOE) has suffered from substantial and continual weaknesses in effectively overseeing contractors and managing large, expensive, and technically complex projects. As of February 2011, DOE's two largest program offices—the Office of Environmental Management (EM) and the National Nuclear Security Administration (NNSA)—remained on our list of areas at high risk of fraud, waste, abuse, and mismanagement for contracting and project management. Our recent reviews of these offices focused on major system acquisitions (or major projects), which include construction and environmental cleanup projects that each cost \$750 million or more. However, these two offices also manage numerous projects that are smaller, less expensive, and less technically complex, called nonmajor projects, that each cost less than \$750 million.

¹See GAO, *High-Risk Series: An Update*, GAO-11-278 (Washington, D.C.: Feb. 16, 2011).

²See GAO, Department of Energy: Major Construction Projects Need a Consistent Approach for Assessing Technology Readiness to Help Avoid Cost Increases and Delays, GAO-07-336 (Washington, D.C.: Mar. 27, 2007); and GAO, Nuclear Waste: Action Needed to Improve Accountability and Management of DOE's Major Cleanup Projects, GAO-08-1081 (Washington, D.C.: Sept. 26, 2008). Environmental cleanup projects decontaminate and demolish buildings, remove and dispose of contaminated soil, treat contaminated groundwater, and stabilize and dispose of solid and liquid radioactive wastes.

EM and NNSA must manage their projects, including nonmajor projects, in accordance with DOE's order on project management, Order 413.3.3 The order defines DOE's project management principles and process, which consist of a series of management reviews and approvals, called "critical decisions." that are required to move a project forward from project planning and design to implementation. One important step in this process is the establishment and approval of a project's performance baseline, which represents DOE's commitment to complete a project with a specific scope of work at a certain cost and by a specific date. The performance baseline consists of three interrelated targets—scope, cost, and completion date. A project's scope defines its technical goals and includes targets for specific technical requirements that the project is to deliver at completion.⁴ For example, for a construction project, the scope defines in general terms what facilities and equipment will be purchased or upgraded, as well as the project's minimum capability to perform the desired function at completion. DOE program offices are to establish and approve a project's performance baseline before work can start.

In our 2011 high-risk update, we noted that one of the top 10 issues facing DOE is having sufficient people and other resources to resolve its contract and project management problems. Specifically, we reported that, according to the department's analysis, DOE lacks an adequate number of federal contracting and project management personnel with the appropriate skills (such as cost estimating, risk management, and technical expertise) to plan, direct, and oversee the completion of a project. To help ensure that federal agencies have the personnel with the appropriate skills they need now and in the future, we and other organizations have encouraged federal agencies to use strategic

³Order 413.3 was issued in 2000 and was revised, most recently in November 2010. It is now referred to as Order 413.3B, *Program and Project Management for the Acquisition of Capital Assets*. In this report, we use DOE Order 413.3 to refer to the version of DOE Order 413.3B in effect at the time. This order applies only to capital asset projects, which have defined start and end points and exclude operational activities such as repair and maintenance.

⁴DOE Order 413.3 uses the term "key performance parameters" to describe a project's specific technical requirements, which can be expressed in terms of capacity, quantity, or processing rate, among other things.

⁵GAO-11-278.

workforce planning.⁶ In particular, in its Human Capital Assessment and Accountability Framework, the Office of Personnel Management specified, among its key elements of workforce planning, the need to develop workforce plans that identify (1) "mission-critical" occupations and skills that are essential to achieving an agency's strategic goals and (2) current and future potential shortfalls in these areas.⁷ In April 2012, we reported on issues related to NNSA's workforce planning efforts.⁸ Specifically, we reported that NNSA and its site contractors face shortages in qualified critically skilled candidates and an aging workforce. NNSA and its site contractors told us that they are engaged in workforce planning to avoid potential critical skill gaps, but NNSA did not expect to complete NNSA-wide workforce plans until 2013.

In this context, you asked us to look at DOE's management of nonmajor projects. Our report objectives were to examine the (1) extent to which EM and NNSA nonmajor projects that were completed or ongoing for fiscal years 2008 to 2012 met their scope, cost, and completion date targets; (2) factors affecting EM's and NNSA's management of nonmajor projects during this period; and (3) extent to which EM's workforce plans identify mission-critical occupations and skills, as well as any current and future shortfalls in these areas.

To determine the extent to which EM and NNSA nonmajor projects met their scope, cost, and completion date targets, we reviewed project performance information for 30 EM and 41 NNSA nonmajor projects that were either completed or ongoing from fiscal year 2008 to fiscal year 2011 and for which EM and NNSA had established performance targets. We also collected performance information for ongoing projects for fiscal year 2012. The total estimated cost of these 71 projects is approximately \$10.1 billion. We excluded (1) EM projects funded by the American Recovery and Reinvestment Act of 2009 because of a separate review

⁶See GAO, Workforce Planning: Interior, EPA, and the Forest Service Should Strengthen Linkages to Their Strategic Plans and Improve Evaluation, GAO-10-413 (Washington, D.C.: Mar. 31, 2010).

⁷OPM's framework can be found at 73 Fed. Reg. 23012-49 (Apr. 28, 2008). OPM issued proposed regulations that would treat the material in the framework as guidance (see 76 Fed. Reg. 47516-18 (Aug. 5, 2011)); the proposed regulations have not been finalized.

⁸GAO, *Modernizing the Nuclear Security Enterprise: Strategies and Challenges in Sustaining Critical Skills in Federal and Contractor Workforces*, GAO-12-468 (Washington, D.C.: Apr. 26, 2012).

looking at these projects, (2) information technology projects, and (3) operational activities. 9 We relied on DOE Order 413.3 for requirements on how scope, cost, and completion date targets are to be specified in a project's performance baseline. In assessing whether projects had achieved their scope, cost, and completion date targets, we followed Office of Management and Budget guidance and DOE performance metrics. Taken together, these sources state that a project achieves a satisfactory performance if it completes its scope target at less than 10 percent above its cost target and at less than 10 percent past its completion date target. To evaluate factors affecting EM's and NNSA's management of nonmajor projects, we conducted structured interviews with EM and NNSA project officials for a subset of the 71 projects: a nonprobability sample of 10 EM projects and 10 NNSA projects that included completed and ongoing projects, with a wide range of project costs. While we cannot generalize from these interviews to all EM and NNSA projects, we chose these projects to provide examples of factors that affected EM's and NNSA's management of these projects. The interviews focused on aspects of project management, such as the preparation of project designs, risk assessments, and cost and schedule baselines, as well as adherence to DOE project management requirements. As part of these interviews, we conducted tours of two DOE facilities near Oak Ridge, Tennessee. To evaluate the extent to which EM's workforce plans identify mission-critical occupations and skills and any current and future shortfalls in these areas, we examined EM's strategic workforce plans for its headquarters and site office staff, DOE's corrective action plan for contract and project management, and the Office of Personnel Management's Human Capital Assessment and Accountability Framework. We also interviewed DOE and EM officials with knowledge of EM's practices in workforce planning, including officials in EM's Office of Acquisition and Project Management and its Office of Human Capital and Corporate Services (Office of Human Capital). Appendix I presents a more detailed description of our scope and methodology.

We conducted this performance audit from June 2011 to December 2012 in accordance with generally accepted government auditing standards. Those standards require that we plan and perform the audit to obtain

⁹See GAO, Recovery Act: Most DOE Cleanup Projects Are Complete, but Project Management Guidance Could Be Strengthened, GAO-13-23 (Washington, D.C.: Oct. 15, 2012).

sufficient, appropriate evidence to provide a reasonable basis for our findings and conclusions based on our audit objectives. We believe that the evidence obtained provides a reasonable basis for our findings and conclusions based on our audit objectives.

Background

NNSA—a separately organized agency within DOE—has primary responsibility for ensuring the safety, security, and reliability of the nation's nuclear weapons stockpile. NNSA carries out these activities at eight government-owned, contractor-operated sites: three national laboratories, four production plants, and one test site (see fig. 1). These sites, taken together, have been a significant component of U.S. national security since the 1940s. Contractors operate these sites under management and operations (M&O) contracts. These contracts provide the contractor with broad discretion in carrying out the mission of the particular contract, but grant the government the option to become much more directly involved in day-to-day M&O. Currently, NNSA's workforce is made up of about 34,000 M&O contractor employees across the eight sites, and about 2,400 federal employees directly employed by NNSA in its Washington headquarters, at offices located at each of the eight sites, and at its Albuquerque, New Mexico, complex.

¹⁰NNSA was created in 1999 under Title 32 of the National Defense Authorization Act for Fiscal Year 2000, Pub. L. No. 106-65, § 3201 et seq.

¹¹M&O contracts are agreements under which the government contracts for the operation, maintenance, or support, on its behalf, of a government-owned or -controlled research, development, special production, or testing establishment wholly or principally devoted to one or more of the major programs of the contracting federal agency. *Federal Acquisition Regulation*, 48 C.F.R. § 17.601.

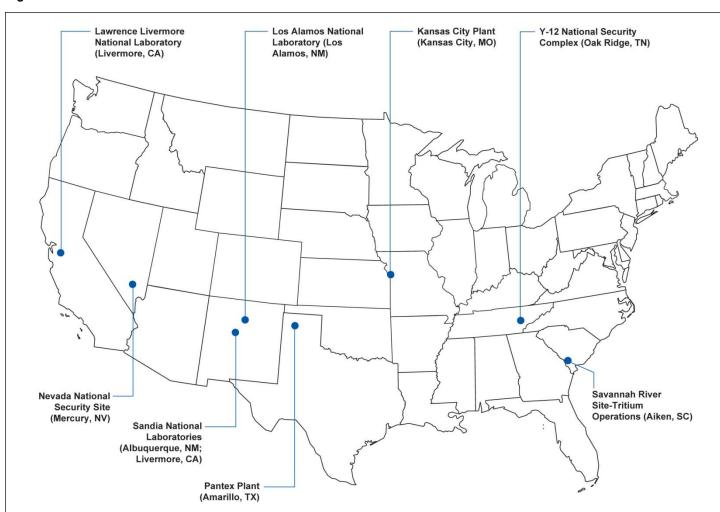


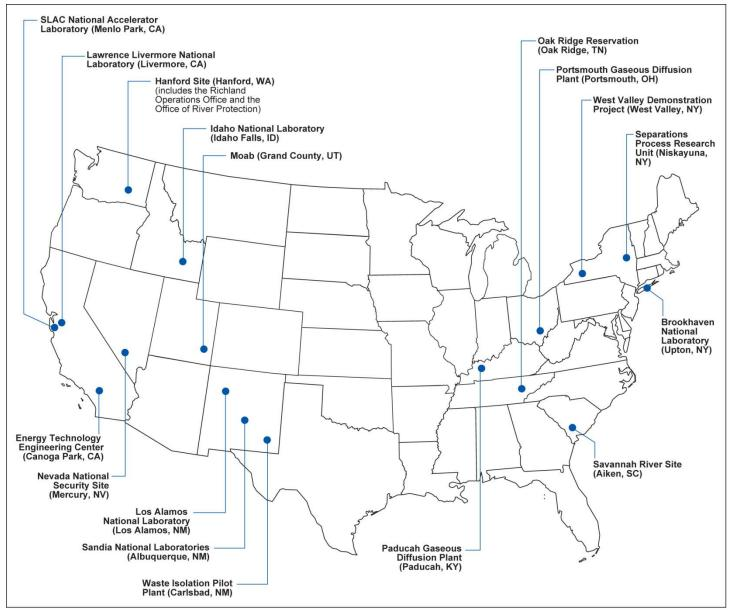
Figure 1: NNSA Sites

Sources: NNSA; Map Resources (map).

DOE established EM in 1989 to address the legacy of 50 years of nuclear weapons production and government-sponsored nuclear energy research in the United States during the cold war. These activities generated large amounts of radioactive wastes, spent nuclear fuel, excess plutonium and uranium, thousands of contaminated facilities, and contaminated soil and groundwater. EM currently manages cleanup activities at 17 sites across the United States (see fig. 2). EM's work at a single site can involve multiple activities to retrieve, characterize, treat, package, store, transport, and dispose of the waste, among other things. EM is also responsible for activities to disassemble, treat, package, store, transport,

and dispose of the contaminated containers or processing lines/equipment used for weapons production or for storing or treating the waste. EM oversees and implements these activities through agreements with contractors who operate the nuclear weapons research and production sites and conduct cleanup activities at those sites. Some of EM's cleanup activities are located at DOE sites administered by NNSA. Currently, EM's workforce is made up of about 18,100 contractor employees at 17 sites, and about 1,500 federal employees directly employed by EM at its Washington headquarters, site offices, and its Cincinnati, Ohio, Consolidated Business Center.

Figure 2: EM Sites



Sources: NNSA; Map Resources (map); EM (site information).

As discussed earlier, EM and NNSA are required to manage their projects, including nonmajor projects, in accordance with DOE Order 413.3. This order requires projects to pass through a series of critical decisions (CD), as illustrated in figure 3. In general, DOE management

reviews and approvals at these decision points are to ensure that the project requirements are met.

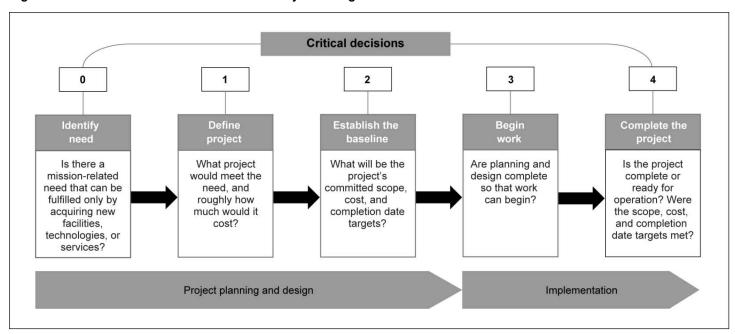


Figure 3: The Five Critical Decisions in DOE's Project Management Process

Sources: GAO and DOE.

As figure 3 shows, at CD-2, DOE approves a project's performance baseline, which includes interrelated targets for scope, cost, and completion date. Scope is interrelated with cost and schedule because changes in one will affect the other two. Therefore, to determine whether a project has met its performance baseline at CD-4—which marks a project's completion—it is essential to have information on all three performance targets documented and approved at CD-2. For that reason, the order on project management requires DOE management to clearly identify a project's performance baseline in the document approving CD-2. In addition, the order requires projects to undergo an independent review—such as a review led by DOE's Office of Acquisition and Project

Management (OAPM)—that assesses each project's cost estimate, schedule, and technical issues before CD-2 approval.¹²

Over the past decade, EM has revised its approach to managing its cleanup activities in accordance with DOE Order 413.3. Historically, EM has organized and managed its work around similar waste types and activities. For example, EM organized soil and water remediation activities at each site under one project category—which EM referred to as a Project Baseline Summary (PBS). EM designated other PBSs for other activities at each site, such as decontaminating and decommissioning nuclear facilities and emptying radioactive waste from storage tanks. Each PBS had a numerical designation; for example, all activities for soil and water remediation were grouped under PBS 30. In 2003, EM began applying the project management principles contained in Order 413.3 to its PBSs. In 2007, EM, in conjunction with OAPM, issued guidance to better tailor Order 413.3 requirements to its PBSs. This guidance directed EM project managers to establish a life cycle baseline for PBSs that included the following three key parts:

- prior year costs—the costs associated with completed cleanup work (starting in 1997),
- near-term baseline—the cost and scope of planned cleanup work over a 5-year period (or for the duration of the cleanup contract if it was less than or exceeded 5 years), and
- out-year estimate—out-year estimates for cleanup work that extended beyond the near-term baseline.

Using this approach, EM, in conjunction with OAPM, established near-term baseline performance targets for 60 PBSs and 5 construction projects in 2007 and 2008. EM estimated that the total cost of these activities and projects was \$50 billion.

¹²OAPM is located within DOE's Office of Management and is responsible for issuing guidance related to DOE Order 413.3 and conducting independent project reviews for projects costing \$100 million or more, among other things. Before a departmental reorganization in June 2012, the Office of Program Management within OAPM was referred to as the Office of Engineering and Construction Management. We use OAPM to refer to the Office of Engineering and Construction Management in this report.

In 2009, EM began a restructuring process that divided its PBSs into smaller units of work—capital asset projects¹³ (which are required to follow DOE Order 413.3) and operations.¹⁴ According to its 2009 guidance, capital asset projects included construction and cleanup projects involving the construction phase of environmental restoration (such as soil and water remediation) and facility decommissioning and demolition. EM completed its restructuring effort by June 2010, at which point it had restructured its portfolio of PBSs into 70 capital asset projects and 92 operations. EM estimated that the total cost of these projects and operations was \$52.9 billion.

Regarding workforce planning, EM uses a decentralized process under which EM's Office of Human Capital prepares a workforce plan for federal employees at its headquarters office and issues guidance to the EM site offices for them to use in developing site-specific workforce plans for their federal workforce. The guidance directs EM's site managers to develop workforce plans consistent with the requirements of Office of Personnel Management's Human Capital Assessment and Accountability Framework. The guidance also specifies that workforce plans should describe shortfalls and surpluses in skills that have been identified through ongoing analysis of site mission requirements and occupations most critical to site performance, among other things. EM's Office of Human Capital does not consolidate its headquarters plan and its site plans into a single plan. Instead, according to Office of Human Capital officials, all of its plans taken together comprise EM's overall strategic workforce plan. For fiscal year 2012, EM issued or planned to issue a

¹³DOE defines capital asset projects as projects with defined start and end points in which the federal government acquires or uses land, structures, equipment, or intellectual property (for 2 years or more). Capital asset projects include the environmental remediation of land to make it useful.

¹⁴EM defines operations, which we did not review in this report, as noncapital asset activities such as (1) the stabilization, packaging, storage, transportation, and disposition of waste and nuclear materials; (2) the operation of environmental remediation systems, such as groundwater treatment systems; (3) postconstruction and postclosure care of remediated land burial sites; (4) long-term environmental stewardship, including environmental monitoring and institutional controls; and (5) facility shutdown and deactivation activities.

total of 8 workforce plans covering 1,460 full-time equivalent (FTE) federal employees, as shown in table 1.15

Table 1: Number of EM FTE Employees at EM Sites as of August 2012

Site	Location	Number of FTE EM employees covered ^a
Richland Operations Office/Office of River Protection	Washington State	398
EM Headquarters ^b	District of Columbia	329
Savannah River Site	South Carolina	291
Consolidated Business Center and small sites ^c	Ohio	194
Oak Ridge Site	Tennessee	74
Carlsbad Field Office	New Mexico	57
Portsmouth/Paducah Project Office	Ohio	50
Idaho Operations Office	Idaho	47
Total		1,460

Source: EM Office of Human Capital.

^aThe FTEs are as of August 23, 2012.

^bBecause the EM headquarters office had not issued its workforce plan, as of September 2012, we used the fiscal year 2011 workforce plan for this office to complete our analysis.

^cThe EM Consolidated Business Center supports the safe cleanup of EM sites throughout the United States. The Consolidated Business Center's workforce plan covers EM federal employees at the Cincinnati, Ohio, location of the Center itself, as well as a small number of employees at sites with a minimal EM federal presence.

¹⁵An FTE consists of one or more employed individuals who collectively complete 2,080 work hours in a given year. Therefore, both one full-time employee and two half-time employees equal one FTE. Because the EM headquarters office had not issued its workforce plan, as of September 2012, we used the fiscal year 2011 workforce plan for this office to complete our analysis.

Some Projects Have
Met or Are Expected
to Meet Their
Performance Targets,
but EM and NNSA Did
Not Clearly Document
Information Needed
to Determine the
Performance of
Others

Of the 71 EM and NNSA nonmajor projects we reviewed that were completed or ongoing for fiscal years 2008 to 2012, we were able to determine performance for 44 projects. Among these 44 projects, 21 have met or are expected to meet all three of their performance targets for the scope of work delivered, cost, and completion date, while 23 have not met or are not expected to meet one or more of their three targets. The remaining 27 of the 71 projects we reviewed had insufficiently documented performance targets or had modified scope targets, among other things, which prevented us from determining whether they met or were expected to meet their performance targets, according to our analysis of DOE data. Determining whether projects fully met or partially met performance targets was difficult because EM and NNSA did not always follow DOE requirements for documenting these targets. DOE has taken steps to ensure that EM and NNSA more clearly document performance targets for their projects, but some problems persist.

EM and NNSA Have Met or Are Expected to Meet All Performance Targets for Some Nonmajor Projects

Of the 71 nonmajor projects we reviewed, 44 projects—17 EM projects and 27 NNSA projects—had documented targets for scope, cost, and completion date, enabling us to determine their performance. Table 2 shows the expected or completed performance of these 44 EM and NNSA nonmajor projects.

Table 2: Expected or Completed Performance of 44 EM and NNSA Nonmajor Projects

		Met all three targets	Met two out of three targets	Met one out of three targets	Did not meet any targets	Total
EM	Completed projects	5	5	2	1	13
	Ongoing projects ^a	1	2	0	1 ^b	4
	EM total	6	7	2	2	17
NNSA	Completed projects	12	5	3	0	20
	Ongoing projects ^a	3	1	3	0	7
	NNSA total	15	6	6	0	27
Total		21	13	8	2	44

Sources: GAO analysis of EM and NNSA project documentation.

As the table shows, of the 44 projects for which we were able to determine performance, 21 projects met or are expected to meet their

^aFor purposes of this report, projects designated as "ongoing" had not reached CD-4 as of Aug. 29, 2012. However, EM provided updated information for three projects completed between Aug. 29, 2012, and Nov. 19, 2012.

^bOne EM project was cancelled, which we counted as an ongoing project for purposes of this table.

performance targets for scope, cost, and completion date. Specifically, 17 completed projects—5 EM and 12 NNSA projects—met all three of their performance targets. These projects included a \$22 million EM project to expand an existing waste disposal facility at the Oak Ridge Reservation in Tennessee and a \$469 million NNSA project to construct chemical, electrical, and other laboratories and workspaces at the Sandia National Laboratories in New Mexico. In addition, as of August 29, 2012, 4 ongoing projects—1 EM and 3 NNSA projects—were expected to meet all three of their performance targets, according to DOE estimates. These projects included a \$77 million EM project to construct two disposal units for storing waste at the Savannah River Site in South Carolina and a \$199 million NNSA project to equip the Radiological Laboratory/Utility/ Office Building at the Los Alamos National Laboratory in New Mexico to make it suitable for performing programmatic work.

Table 2 also shows that 23 EM and NNSA projects did not meet or are not expected to meet one or more of their three performance targets. Of these 23 projects, 13 projects met or are expected to meet two of their three performance targets, and eight met or are expected to meet one of their three performance targets (see apps. II and III for more details). In addition, one project did not meet any of its performance targets. Specifically, EM's project to decontaminate and decommission the Main Plant Process Building in West Valley, New York, did not complete all of its planned scope of work when it was completed in October 2011, almost 4 months after its completion date target and more than \$50 million over its cost target of \$46 million. EM cancelled the remaining project—Uranium-233 Disposition project, at the Oak Ridge Reservation in Tennessee—in December 2011 after spending approximately \$225 million. (See apps. II and III for more details.)

In assessing whether projects had achieved their scope, cost, and completion date targets, we followed DOE and Office of Management and Budget performance metrics. ¹⁶ For the scope, DOE states that projects must be completed within their original scope target. For cost targets,

¹⁶For DOE's performance metrics, see U.S. Department of Energy, Contract and Project Management: Root Cause Analysis and Corrective Action Plan Closure Report: Final (Washington, D.C.: February 2011). In this report, we use the phrase "scope target" to include targets for key performance parameters, as specified in DOE Order 413.3. For Office of Management and Budget performance metrics, see Capital Programming Guide: Supplement to Office of Management and Budget Circular A-11: Planning, Budgeting, and Acquisition of Capital Assets (Washington, D.C.: August 2011).

Office of Management and Budget guidance and DOE performance metrics regard projects completed at less than 10 percent above their original cost targets as having achieved satisfactory performance. Regarding completion date, DOE's performance metrics do not address targets for completion. However, because Office of Management and Budget guidance includes performance standards for project schedule, we considered projects to be on time if they were or are expected to be completed at less than 10 percent past their original completion date targets.

Inconsistent
Documentation of Scope
Targets, Among Other
Things, Made Assessment
of the 44 Projects'
Performance Difficult

EM and NNSA Often Did Not Follow DOE Requirements for Documenting Scope Targets and Tracking These Targets in DOE's Performance Database We encountered two major problems in assessing the performance of the 44 projects described above, which made it more difficult for us and DOE to independently assess project performance. First, EM and NNSA did not consistently follow DOE requirements for documenting scope targets and tracking these targets using DOE's performance database. Second, EM did not always establish credible completion date targets or conduct required independent reviews when it restructured its PBSs in 2010.

Establishing a clearly defined target for scope is critical for an agency to accurately track and assess a project's overall performance. In particular, a project's scope of work directly affects estimates of the project's cost and completion date. If the scope target is too broad or vaguely stated, it can be difficult to track whether or to what extent certain aspects of project scope were reduced or eliminated between CD-2 (when the baseline was established) and CD-4 (when the project was completed), potentially affecting cost and completion date targets. Accordingly, since 2003, DOE Order 413.3 has required that information on scope targets be documented in a project execution plan as part of CD-2. The current order also requires a project's acquisition executive to sign a memorandum approving CD-2 that contains this information. In addition, the order requires that information on scope targets, as well as other critical performance information, be entered into DOE's centralized database on project performance—the Project Assessment and

¹⁷According to DOE Order 413.3, an acquisition executive is the individual designated by the Secretary of Energy to integrate and unify the management system for a program portfolio of projects and implement prescribed policies and practices. The acquisition executive is also responsible for approving the appointment of a project's federal project director, among other things.

Reporting System (PARS). 18 This database, which is administered by OAPM, is used to track and report on project performance.

However, EM and NNSA did not always follow the order's requirement on documenting scope targets, and we encountered the following problems when we attempted to identify scope targets for EM and NNSA projects:

- Key project documents associated with CD-2 and identified in Order 413.3—project execution plans and CD-2 approval memorandums—often did not contain information on scope targets. Instead, we had to obtain and review a variety of other project documents to try and locate this information. For example, we obtained information on scope targets for several EM and NNSA projects from briefing slides (i.e., a PowerPoint presentation) prepared for a DOE advisory board involved in reviewing and approving projects. We also used independent project review reports, documents describing the functional and operational requirements of the projects, and contractor documents that provided detailed descriptions of a project's scope of work, among other documents. (See app. I for more details on our scope and methodology.)
- The additional project documents that EM and NNSA provided to verify scope targets were often dated several months (or more) before or after the approval of CD-2. Because these documents were often not contemporaneous with the date when CD-2 was approved, we had difficulty determining whether any scope targets had changed during the interval. For example, we obtained information on scope targets for two EM projects from a project execution plan that was signed and dated almost 9 months after the CD-2 approval memorandum had been signed.¹⁹ (If documents were not dated within 1 year of CD-2 approval, we did not consider them sufficient and reliable for purposes of determining scope targets.)
- EM and NNSA often did not clearly or uniformly identify scope targets in their documents, instead providing this information in a variety of

¹⁸DOE introduced PARS in 2001 as a Web-based system for collecting and analyzing current performance data for projects costing more than \$5 million. In October 2010, according to DOE officials, DOE introduced an updated version of PARS.

¹⁹These projects are the Saltstone Disposal Unit 2 and the Saltstone Disposal Units 3 & 5 projects.

ways. For example, a NNSA project provided this information in briefing slides for a project advisory board under the headings "programmatic requirements summary" and "physical design summary." In cases where we were unable to clearly identify scope targets, we relied on EM and NNSA officials to identify the information that they considered to represent scope targets.

OAPM has encountered similar problems in trying to identify scope targets for projects at CD-2 and track how well completed projects had met these targets at CD-4. Specifically, OAPM officials told us that DOE program offices may have documented a project's scope targets in a variety of project documents, such as a project execution plan or an acquisition strategy plan, rather than in an approval memorandum at CD-2. As a result, OAPM officials said they occasionally must reconstruct a project's scope targets from other contemporaneous planning documents near the time of the CD-2 approval. In a few instances, they said that no audit trail exists to compare scope targets established at CD-2 with the scope targets cited in a project's CD-4 approval memorandum. In addition, an OAPM official told us that OAPM has not completed the process of locating and entering these data into PARS and continues to work with EM and NNSA to reconstruct project scope targets near the time of CD-2 approval.

EM Did Not Establish Credible Completion Date Targets or Conduct Required Independent Reviews for Some Projects We found two problems with the performance baselines of many projects that EM restructured from its portfolio of PBS activities in 2009 and 2010. First, several projects did not have a credible completion date target. For example, EM's April 2010 memorandum approving CD-2 for the Zone 1 Remedial Actions project, located in Oak Ridge, Tennessee, gave a target completion date of fiscal year 2017, which meant that the target completion date was at the end of the fiscal year (September 30, 2017). according to EM officials. However, EM approved the formal completion of this project, via a CD-4 approval memorandum, on September 30, 2011—6 years ahead of the completion date target identified in the CD-2 approval memorandum. In explaining this difference, EM officials stated that they had linked the target completion date for this project to the end of the existing PBS near-term baseline, which had been established before the restructuring process. According to EM officials, EM used this method because it already had a contract in place to conduct work activities associated with the PBS near-term baseline. Since the end of the PBS near-term baseline was to coincide with the end of the contract period, EM officials said that they did not think it would be appropriate to change the target completion dates. In addition, EM officials told us that they were more focused on finishing the scope of work for a given project within a specific dollar amount, and that it was not worth the additional expenditure of time and dollars to modify contracts to change the completion date. EM used this same methodology in establishing target completion dates for several other projects we examined.

When we found that EM's practice of establishing target completion dates did not provide a meaningful benchmark for assessing project performance, we had to locate additional documentation to establish a more credible completion date target. For example, for the Zone 1 Remedial Actions project, we reviewed additional documentation and decided that a more credible completion date target was December 15, 2011. As a result, for this and other projects, the completion date targets we used to evaluate the performance of some projects are different than the ones that DOE uses in its PARS database.

Second, EM often established a new performance baseline and approved CD-2 for a project without having the baseline reviewed by an independent team of experts, as DOE Order 413.3 requires. Among other things, the review team is responsible for examining a project's cost and completion date targets to ensure that they are credible and valid. However, EM did not conduct such reviews when it restructured some of the projects we examined. Instead, according to EM officials, EM relied on independent reviews conducted in the 2007 to 2008 time frame as part of the CD-2 approval process for PBS activities. In addition, EM officials said that it was not worth the additional expenditure of time and dollars to conduct new independent reviews for these projects.

If EM had conducted new reviews as part of its restructuring process, it is possible that these reviews would have uncovered problems with some of the performance targets that EM had to correct later. Specifically, we identified two projects—the decontamination and decommissioning of the Paducah Gaseous Diffusion Plant in Paducah, Kentucky, and the Main Plant Process Building in West Valley, New York—for which EM had to significantly increase the cost targets it had approved 10 and 5 months earlier, respectively. In both cases, these cost increases were due to errors that EM project officials made in calculating total project cost. For example, for the Paducah Gaseous Diffusion Plant project, the project team did not incorporate additional project costs, including funds for contingencies and the contractor's fee, into the project's cost estimate. This omission resulted in underestimating the project's cost target by about \$8 million, or about 21 percent. In both cases, these errors increased the projects' cost targets and caused EM to miss the original cost targets, according to our assessment of performance.

Limited Documentation or Changing Performance Baselines Complicates Evaluation of 27 Projects' Performance

We were unable to determine the extent to which 27 of the 71 nonmajor projects that EM and NNSA completed or had under way from fiscal year 2008 through fiscal year 2012 had met their scope, cost, and completion date targets for four reasons. First, EM and NNSA did not establish a performance baseline for eight projects. Second, EM and NNSA did not provide documentation that fully identified one or more performance targets—including targets for scope, cost, and completion date—for eight projects. Third, NNSA did not fully document a final project cost or a current completion date for three projects. Fourth, EM and NNSA modified the scope targets of eight projects after CD-2, rendering the original performance targets unusable for purposes of assessing performance.

EM and NNSA Did Not Establish a Performance Baseline for Eight Projects EM and NNSA did not establish a performance baseline for a total of 8 of the 71 nonmajor projects we reviewed that were completed or ongoing for fiscal years 2008 to 2012. Without a performance baseline, a project's performance cannot be assessed. Specifically, we found the following:

- nonmajor projects we reviewed. According to EM documentation, when the office established near-term baselines for its PBS activities in the 2007 time frame, it decided that it would not establish a baseline for a few projects that were near completion or for which physical work was essentially complete, and remaining costs were low. Because EM had essentially completed all physical work before fiscal year 2008 on the 6 projects we identified, EM never established a performance baseline for these projects, according to EM officials. However, we included these projects in our review because EM did not formally approve the completion of these projects (via a CD-4 approval memorandum) until the 2010 to 2011 time frame, which meant that these projects would have been ongoing until that time. The combined cost of these 6 projects is approximately \$1.5 billion. (See app. II for more details.)
- NNSA. NNSA did not establish a performance baseline for 2 of the 41 NNSA nonmajor projects we reviewed. According to NNSA documents and project officials, after a May 2000 wildfire damaged lands and buildings at the Los Alamos National Laboratory, NNSA formally authorized two emergency recovery efforts in July 2000. Because this authorization was granted outside of the critical decision process, NNSA did not establish formal performance targets for these projects. The combined cost of these two projects is \$145 million. (See app. III for more details.)

EM and NNSA Did Not Fully Define and Document Performance Targets for Eight Projects For 8 of the 71 nonmajor construction projects we reviewed, EM and NNSA did not fully define and document one or more performance targets for scope, cost, and completion date when they established and approved performance baselines for these projects at CD-2. Specifically, we found the following:

- For EM, 2 of the 30 EM nonmajor projects we reviewed did not have clearly defined and documented targets for scope and completion date, 1 project did not have a clearly defined and documented scope target, and 1 project did not have a clearly defined and documented completion date target. The combined cost of these 4 projects, 2 of which are ongoing, is estimated to be at least \$182 million. (See app. II for more details.)
- For NNSA, 4 of the 41 NNSA nonmajor projects we reviewed did not have clearly defined and documented scope targets. The combined cost of these 4 projects, 2 of which are ongoing, is estimated to be \$122 million. (See app. III for more details.)

NNSA Did Not Fully Document Final Project Cost or Current Completion Date Target for Three Projects For 2 of the 71 nonmajor projects we reviewed, NNSA did not fully document the final project cost at CD-4. The final cost has not yet been settled for these 2 projects due to pending litigation with the contractor. NNSA estimated the combined cost of these 2 projects, both of which have been completed, to be \$195 million. In addition, for the Nuclear Materials Safeguards and Security Upgrades, Phase II project at the Los Alamos National Laboratory, NNSA and contractor officials have determined that the project's remaining construction costs will exceed the existing funds for the project and have halted work on the project. As a result, NNSA has not determined what the project's revised completion date target will be.

EM and NNSA Modified Scope Targets for Eight Projects After Establishing Performance Targets EM and NNSA modified the scope targets of 8 of the 71 projects we reviewed after approving them at CD-2. EM and NNSA used procedures to control and approve these modifications but did not establish new CD-2 performance targets. As a result, the scope modifications rendered the original CD-2 performance targets unusable for assessing project performance. We consider a project's scope target to have been modified if, among other things, EM or NNSA increased the scope of the project after approving it at CD-2 or reduced the scope for programmatic reasons and provided a sound justification for this reduction. In contrast, if EM or NNSA reduced project scope solely to meet a project's cost target, we did not consider the scope target to have been modified; rather, we

considered the scope target not to have been met. (See apps. II and III for more information.)

Projects for which EM or NNSA had modified the scope target sometimes exceeded expectations. For example, an NNSA project to build a highway at the Nevada National Security Site had an original scope target of 19.2 miles of highway and a cost target of about \$14 million, but the project team completed an additional 12 miles of highway at an incremental cost of about \$4 million, ahead of the original completion date target. However, because the scope target changed, the total cost of the project also changed, which made it unfair to judge the project's performance against its original cost target.

Table 3 provides an example of a NNSA project for which we consider the scope target to have been modified.

Dollars in millions					
Date	Document	Cost target	Completion date target	Scope target	
Dec. 2005	NNSA	\$145	1Q FY 2010	The scope includes the following:	
	memorandum approving CD-2			 modifications of part of the unoccupied portion of the Device Assembly Facility to (1) accommodate the installation of four critical assembly machines that will be transferred from Technical Area 18 of the Los Alamos National Laboratory, (2) provide office space and a 60-seat conference room, (3) provide two vault rooms for storage of materials, and (4) provide two control rooms; 	
				 disassembly and decontamination of critical assembly machines, then transporting and reassembling them at the Device Assembly Facility; and 	
				 modifying the Entry Guard Station to accommodate additional personnel during construction. 	
Mar. 2006	Project execution plan	\$145	Nov. 2009	The scope includes work associated with buildings in the Device Assembly Facility, each of the four critical assembly machines, and the Entry Guard Station, among other things.	
Feb. 2007	NNSA memorandum approving CD-3D	\$149	Not specified	The 60-seat conference room, part of the baseline scope, is eliminated. NNSA originally needed the conference room to host the International Atomic Energy Agency's training and exercise activities. Later, NNSA decided to host these activities at Los Alamos National Laboratory facilities, eliminating the need for the conference room.	

Dollars in millions				
Date	Document	Cost target	Completion date target	Scope target
Aug. 2007	NNSA memorandum approving a baseline change	\$150	3Q FY 2010	The memo notes the elimination of the 60-seat conference room and "the associated scope of work, such as the leach field," from the project's scope. Attachments to the memo note that other, new scope was added to the project and that therefore additional scope deletion may be needed to "realign the cost and the schedule with the available funds."
Mar. 2011	NNSA memorandum approving a baseline change	\$154	June 15, 2011	The memo states that project scope includes the successful completion of all design/engineering, construction, machine relocation, control system installation, acceptance testing and operational readiness reviews for four criticality assembly machines.
May 2011	NNSA memorandum approving CD-4	\$151	May 11, 2011	The memorandum contains contradictory information. It lists the full scope approved at CD-2 and states that the 60-seat conference room was eliminated from project scope, but it also states that the full project scope approved at CD-2 was completed.

Source: GAO analysis of NNSA project documentation.

DOE Has Taken Steps to Ensure Its Projects Have Better Defined and Documented Scope Targets, but Problems Persist

We have previously reported on problems with the way DOE documents and tracks the scope of its projects, and DOE has taken actions to address this issue. In a 2008 report on DOE's Office of Science, we noted concerns within DOE that projects sometimes had overly broad definitions of scope, making it difficult to determine the effects of a change in project scope.²⁰ To address this issue, we recommended that DOE consider whether it could strengthen its project management guidance to help ensure that each project's scope is clearly and sufficiently defined. DOE generally agreed with our recommendation and revised Order 413.3 in November 2010 to establish clearer requirements for identifying and documenting project scope at CDs 2 and 4. Specifically, the revised order requires a project's acquisition executive to clearly identify the scope target in the documentation approving CD-2. In the documentation approving CD-4, when a project is declared complete, this official must clearly identify the scope accomplished and compare this scope with the target established at CD-2.

²⁰GAO, Department of Energy: Office of Science Has Kept Majority of Projects within Budget and on Schedule, but Funding and Other Challenges May Grow, GAO-08-641 (Washington, D.C.: May 30, 2008).

To determine whether NNSA and EM had improved their documentation of scope targets since DOE revised Order 413.3, we identified two nonmajor projects for which NNSA and EM established performance targets in 2011. These projects are NNSA's Sanitary Effluent Reclamation Facility Expansion project at the Los Alamos National Laboratory and EM's Purification Area Vault project at the Savannah River Site. In reviewing project documentation, we found that both NNSA and EM had provided information on targets for scope, cost, and completion date in their memorandums approving CD-2. In particular, NNSA's approval memorandum identified the following scope targets: (1) expand the existing Sanitary Effluent Reclamation Facility capacity to treat 300 gallons per minute of product water in an 18-hour day; (2) provide a 400,000-gallon product water storage tank, which provides a consistent supply of water to the cooling towers in the event the facility is off-line for maintenance: and (3) provide additional evaporation capacity. These scope targets provide a quantitative measure of how the project is to perform at completion, as required by DOE's order.

However, we found problems with the way EM documented the scope target for its Purification Area Vault project. EM's approval memorandum provided a high-level description of the project's scope, stating that the project will modify an existing portion of the K-Area Complex at the Savannah River Site in South Carolina to accommodate a vault; implement passive and active fire protection features as identified in the project fire hazards analysis; and install a new heating, ventilation, and air conditioning system. However, the scope target cited in the approval memorandum did not provide sufficient detail for measuring scope performance at project completion and, therefore, it may be difficult for an independent reviewer to accurately assess project performance. Specifically, we found the following:

- The first part of the scope target—construct a secure storage location for holding at least 500 containers—provides a quantitative measure of how the project is to perform at completion, as required by DOE's order. The second part of the scope target—attain CD-4 approval for storage of containers—does not provide a quantitative measure and instead reflects a stage in DOE's critical decision framework. Therefore, only one part of the scope target can be used to independently measure project performance regarding scope.
- The scope target only captures some of the elements of scope contained in the high-level scope description. As a result, the effect of any changes to these other elements of scope on project performance

is unclear. For example, if EM decided not to fully implement the fire protection features identified in its hazards analysis, it is not clear whether EM or an independent reviewer would consider the project to have met its scope target.

 Only the scope target—as opposed to the other elements of scope in the high-level scope description—is currently being tracked in DOE's centralized database for project performance. Given the other issues we identified with this scope target, an independent reviewer relying solely on information in DOE's database may not have enough information to assess the project's performance accurately.

Several Factors Affect EM and NNSA in Managing Nonmajor Projects

Several factors affected EM and NNSA in managing their nonmajor projects that were completed or ongoing from fiscal years 2008 to 2012. According to our interviews with project officials, these factors included the suitability of the acquisition strategy, contractor performance, and adherence to project management requirements.

Acquisition Strategy

Because EM and NNSA carry out their work primarily through agreements with private contractors, a project's acquisition strategy is a critical factor that affects the ability of these offices to properly manage their nonmajor projects. According to DOE guidance, an acquisition strategy is the high-level business management approach chosen to achieve project objectives within specified resource constraints. The acquisition strategy is the framework for planning, organizing, staffing, controlling, and leading a project. As part of this framework, agency officials have to choose the most appropriate contract alternative for a given project. Alternatives can include the use of multiple contractors to perform different tasks or the use of a prime contractor (such as the M&O contractor at a DOE site), who would be responsible for awarding subcontracts for different tasks. In addition, agency officials should identify the use of special procedures, such as the use of a "design-build" contract, whereby a single contract is awarded for both design work and construction, or the use of a "design-bid-build" contract, whereby separate contracts are awarded for the design and construction.

Some EM and NNSA officials told us that the acquisition strategy was an important factor in the successful management of their projects. For example, EM retained a prime contractor to manage the Soil and Water Remediation–2012 project at the Idaho National Laboratory using a contract containing incentives based on cost and schedule performance. According to project officials, the fee structure under this acquisition

strategy is relatively simple and gives the project team flexibility to tie incentives to different performance milestones across the multiple subprojects within the contract. These officials said that this contract structure has been a very effective tool in achieving performance goals. EM expects this project to meet its cost target of \$743 million and its completion date target of September 2012, and officials said that they expect the contractor to receive its incentive fee, as called for in the contract.

Other EM and NNSA officials cited the existence of an inadequate acquisition strategy as having a negative effect on the performance of their projects. For example, according to NNSA project officials at the Los Alamos site office, the M&O contractor at the Los Alamos National Laboratory decided to construct the Radiological Laboratory/Utility/Office Building project using a design-build acquisition strategy with a single prime subcontractor responsible for both design and construction. This approach was chosen based on the M&O contractor's experience with constructing office buildings. However, the project also involved the construction of a radiological laboratory, which entailed the use of rigorous documentation standards to show that the project can meet nuclear quality assurance standards, among other things. Officials of the NNSA site office said that one of their key lessons learned would be to use a design-bid-build acquisition strategy if they had to manage a similar project in the future. The use of a design-bid-build contract would have offered several advantages over a design-build contract, according to these officials. First, it would have allowed NNSA staff more time to develop more robust project specifications and a more mature project design before having contractors bid on the construction of that design. Second, NNSA staff might have had more time to evaluate bids from contractors to see if they had the skills to construct the project. Third, with a more mature design, NNSA might have been able to reduce the number of federal staff and the time spent overseeing the project. This project was completed in June 2010, a few months after its completion date target. Its cost target was \$164 million; however, the final cost of this project has not been determined because of ongoing litigation. According to the officials of the site office, NNSA withheld the M&O contractor's performance incentive fee as a result of less than desirable contractor and subcontractor management during the design and construction of the facility.

DOE has previously identified ineffective acquisition strategies as being among its top 10 management challenges. Specifically, in its 2008 root cause analysis, DOE reported that its acquisition strategies and plans

were often ineffective.²¹ DOE also reported that it does not begin acquisition planning early enough in the process or devote the time and resources to do it well.

Contractor Performance

Because contractors carry out the work associated with EM and NNSA nonmajor projects, contractor performance is a fundamental factor affecting EM's and NNSA's management of these projects. According to EM and NNSA project officials, poor contractor performance was a significant factor impeding their ability to successfully manage nonmajor projects. Among other things, officials cited concerns with finding qualified contractors that understood DOE's nuclear safety requirements and maintained adequate internal control processes. Examples are as follows:

Nuclear Facility Decontamination & Decommissioning – High Flux Beam Reactor Project, Brookhaven National Laboratory, New York: This project was completed in December 2010, more than a year ahead of its completion date target, and at a cost of \$16 million, which was 31 percent higher than its cost target of \$12 million. EM officials stated that the major factor increasing costs was that the contractor did not properly prepare for and pass internal safety reviews, which were necessary to demonstrate the contractor's readiness to begin removal and disposal of key reactor components. Because the contractor required more time than originally planned to prepare for and pass internal safety reviews, work on the project was delayed. and the total project cost increased. Officials did not explain why the project was completed well ahead of its completion date target despite the delays encountered. Officials stated that one of the most important lessons learned was to better ensure earlier in the process that the contractor had a rigorous process in place (e.g., procedures and training) to demonstrate that their personnel were ready to perform the decontamination and decommissioning work. Because EM's cleanup work at Brookhaven National Laboratory is performed under the Laboratory Management and Operations Contract under the purview of DOE's Office of Science, EM officials said that they have provided information to the Office of Science to be included in the contractor's overall performance evaluation.

²¹DOE, Root Cause Analysis: Contract and Project Management (Washington, D.C.: April 2008).

- Nuclear Facility Decontamination & Decommissioning Separations Process Research Unit Project, Niskayuna, New York: EM established a cost target of \$79 million for this ongoing project.²² In September 2010, a contamination incident occurred while the contractor was performing open air demolition of a building at the site. According to DOE's incident report, the contamination incident had two root causes: (1) the contractor failed to fully understand, characterize, and control the radiological hazard; and (2) the contractor failed to implement a work control process that ensured facility conditions supported proceeding with the work. As a result of this incident, as well as weather-related issues, the project has exceeded its cost target, and the project's final cost and completion date depend on the outcome of negotiations between DOE and the contractor, according to project officials.
- Nuclear Materials Safeguards and Security Upgrades Project, Phase II, Los Alamos National Laboratory, New Mexico: This ongoing project is expected to meet its cost target of \$245 million but not its completion date target of January 2013. NNSA used a design-bidbuild acquisition strategy for this project, with one contractor responsible for designing the project, and another contractor responsible for construction activities. According to project officials. during the construction phase, the building contractor had to stop work when it discovered errors with the design of the project. Specifically, officials told us the designs contained an erroneous elevation drawing that did not adequately account for the presence of a canyon and a pipeline containing radioactive liquid waste on the north side of the project site. In addition, other construction subcontractors, whose work was to be performed in sequence, had to wait to begin their work. As a result of these problems, the design contractor spent considerable time redesigning the project, according to project officials, and NNSA has had to award additional funding and schedule time to the construction contractors to compensate for the inadequate design. All told, officials told us the additional costs resulting from redesign and the delay of construction ranged from \$15 million to \$20 million. In addition, NNSA and contractor officials recently determined that the project's remaining construction costs will exceed the existing funds for the project and have halted work. As a

²²According to EM officials, this project has a target completion date of fiscal year 2012. Based on our review of project documentation, we did not find this target to be credible but were unable to locate a more credible target.

result, NNSA has not determined what the project's revised completion date target will be.

Adherence to Project Management Requirements

Effective project management also depends on having project officials consistently follow DOE's project management requirements. Among other things, these requirements are aimed at ensuring that projects (1) have a sufficiently mature design before establishing performance targets and beginning construction activities; (2) have had their earned value management systems certified for more accurate reporting on performance;²³ (3) undergo a review by an independent group of experts before beginning construction activities; and (4) maintain an adequate process to account for any significant changes to the project's scope, cost, or completion date targets (known as a change control process). DOE has previously identified adherence to project management requirements as among its top 10 management challenges, stating in its 2008 root cause analysis that the agency has not ensured that these requirements are consistently followed. That is, in some instances, projects are initiated or carried out without fully complying with the processes and controls contained in DOE policy and guidance.

We found a similar problem with adherence to DOE project management requirements in some of the projects we reviewed, although these problems were more often associated with EM projects than with NNSA projects. Specifically, in half of the 10 EM projects we reviewed in depth, officials cited a lack of adherence to project requirements, particularly not having a sufficiently mature design when establishing performance targets and beginning work activities, as a significant factor impeding their ability to manage projects within the performance baseline.

For example, EM's project to convert depleted uranium hexafluoride into a more stable chemical form at two locations—Paducah, Kentucky and Portsmouth, Ohio—was completed in November 2010, more than 2 years after its completion date target and more than \$200 million over its cost target of \$346 million. A lessons-learned report, completed in 2009 at the request of DOE, concluded that DOE's critical decision process had

²³An earned value management system is an integrated set of policies, procedures and practices to objectively track true performance on a project or program. It represents an integration methodology that is able to provide an early warning of performance problems while enhancing leadership decisions for successful corrective action.

become a "mere rubber stamp of approval."²⁴ It stated: "In the end, the ... Project had results consistent with its level of definition at the time of project commitment and execution start. Future DOE projects will likely demonstrate similar performance unless they are better defined at the start of detailed design and they follow not only the letter of DOE's [critical decision] process, but also its spirit." According to EM officials, EM withheld the construction contractor's incentive fee due to its poor performance.

In contrast, among the 10 NNSA projects we reviewed in depth, several NNSA project managers credited adherence to project management processes as contributing positively to project performance. The advantages of adhering to project management processes are illustrated by one of the projects we reviewed—the Ion Beam Laboratory project at Sandia National Laboratories, New Mexico. This project—to use ion beams to qualify electronics and other nonnuclear weapon components for use in the nuclear stockpile—was completed ahead of schedule in September 2011 at a cost of \$31 million, which was 22 percent lower than its cost target of \$40 million. Project officials stated that implementing a procedure to control any changes to the performance baseline and a Baseline Change Control Board served as the foundation to manage all changes to ensure that cost, schedule, and technical aspects were evaluated to meet the mission of the project. In addition, project officials made active use of earned value management data, with several officials noting that applying earned value management principles on a regular basis assisted the project team in taking management actions to keep the project on track. For example, the Sandia Project Manager provided monthly reports to Sandia senior managers and the federal project director to communicate the project's progress, the accomplishment of milestones, financial outlays, project issues, and appropriate corrective actions. Owing to the project's success in meeting its performance targets, NNSA did not withhold any fee from the contractor.

²⁴Independent Project Analysis, Incorporated, *A Lessons Learned Evaluation of the DUF 6 Project: 2nd Revised Final* (Ashburn, VA: March 2009).

EM's Workforce Plans Do Not Consistently Identify Mission-Critical Occupations and Skills or Shortfalls in These Areas EM's eight workforce plans for its federal workforce do not consistently identify (1) mission-critical occupations and skills and (2) current and future shortfalls in these areas. As shown in table 4, of the eight EM workforce plans, one fully identifies both mission-critical occupations and mission-critical skills; another four plans identify either mission-critical occupations or mission-critical skills, but not both; and four of the eight plans identify current and future shortfalls in mission-critical occupations.

Table 4: Extent to Which EM Workforce Plans Identify Mission-Critical Occupations and Skills and Shortfalls in These Areas

Office submitting plan	Does the plan identify mission- critical occupations and skills? ^a	Does the plan identify current and future shortfalls in mission-critical occupations? ^b
EM Headquarters	Partially	Yes
Savannah River Operations Office	Partially	Yes
Portsmouth/Paducah Site Office	Yes	Yes
Richland Operations Office and Office of River Protection ^c	No	No
Carlsbad Field Office	No	No
Idaho Operations Office	Partially	No
Oak Ridge Office	No	No
Consolidated Business Center	Partially	Yes

Source: GAO analysis of EM workforce plans.

^a"Yes" means that a plan identified both mission-critical occupations and mission-critical skills; "partially" means that a plan identified either mission-critical occupations or mission-critical skills, but did not identify both; and "no" means that a plan did not identify either mission-critical occupations or mission-critical skills. Because not all of the plans used the exact terms "mission-critical occupations" or "mission-critical skills," we considered other phrases used in the plans when determining whether to apply a "yes," "partially," or "no" designation.

^b"Yes" means that a plan identified current and future shortfalls for "mission-critical occupations" or functions described in equivalent terms.

^cThese collocated offices submitted their plans jointly. The plans present information separately for each office.

EM's workforce plans may not consistently identify mission-critical occupations and skills and shortfalls in these areas in part because EM's Office of Human Capital has not established a consistent set of terms that all EM sites use to define and describe mission-critical occupations and skills, according to our analysis. Instead, the five EM workforce plans that

identified or partially identified these occupations and skills (as shown in table 4) used different terms to identify them. The plans also differed in the number and type of occupations or skills identified as mission-critical. For example, two plans identified three such occupations and skills, while another identified 20 different job series associated with 40 different position titles. Table 5 shows the variations in mission-critical occupations and skills identified in these five EM workforce plans.

Table 5: Variations among Selected EM Workforce Plans in Identifying Mission-Critical Occupations and Skills

Office plan	Terminology used in plan	Description
EM Headquarters	Mission-critical area	The plan identifies 3 mission-critical areas (and their associated job series): engineer (series 801); physical scientist (series 1301); and contracting and acquisition specialist (series 1102).
Savannah River Operations Office	Mission-critical occupation	The plan identifies 10 different job series associated with mission-critical occupations: 0110 ("Economist"); 0201 ("Human Resources Specialist"); 0511 ("Auditor") 0801 ("General Engineer" / "General Engineer (Facility Representative)"); 0804 ("Fire Protection Engineer"); 0840 ("Nuclear Engineer" / "Nuclear/Criticality Safety Specialists and Facility Engineers"); 0850 ("Electrical Engineer"); 1102 ("Contract Specialist"); 1301 ("Physical Scientist / "Physical Scientist (Facility Representative)"); and 2210 ("Information Technology Specialist/Series").
Portsmouth/ Paducah Project Office	Critical technical capabilities / areas requiring additional support	In the workforce plan's section on Critical Technical Capabilities, the plan identifies "[t]he areas requiring additional support" and requests additional staff in each. It identifies 7 such areas: (1) Project/Program Management, (2) Contracting, (3) Safeguards and Security, (4) Environment, Safety and Health, (5) Quality Assurance, (6) Technical Writer/Editor, and (7) Human Resources.
Idaho Operations Office	Mission-critical position	The plan identifies 3 mission-critical positions: deputy manager, assistant manager, and federal project director. The plan also identifies 25 "competencies" but does not list any as being critical or mission-critical.
Consolidated Business Center	Mission-critical occupation	The plan identifies 20 different job series as constituting "mission-critical occupations." These job series, in turn, are associated with 40 different position titles. The position titles identified include Program Manager, General Engineer, and Contract Specialist.

Source: GAO analysis of EM workforce plans.

When we brought the issue of inconsistent terminology to the attention of EM officials, they agreed that it would be useful to establish a consistent set of terms for mission-critical occupations and skills and told us that they plan to address this issue in the fiscal year 2013 planning cycle. However, we note that EM's guidance to its site offices already instructed them to describe shortfalls and surpluses in the skills most critical to site performance; nonetheless, not all site offices did so.

Notwithstanding the variations in terms for mission-critical occupations and skills in EM's workforce plans, many of the plans indicate that EM's federal workforce may soon face shortfalls in a number of important

areas, including project and contract management. Examples are as follows:

- The Portsmouth/Paducah Project Office's plan states that the office will need more staffing, including in project management and contracting, to meet mission needs in future years. Specifically, the plan notes that 31 percent of its current federal workforce could retire by fiscal year 2017, including up to 67 percent of its contract specialists and up to 64 percent of its general engineers.
- The workforce plan for EM headquarters, issued in July 2011, stated that 26 percent of its federal workforce was currently eligible to retire, with an additional 22 percent of the workforce projected to become eligible for retirement by fiscal year 2015. The EM headquarters plan projected that 60 percent of contracting officers would be eligible for retirement by fiscal year 2015.
- The Idaho Operations Office workforce plan states that a significant number of federal employees in leadership and mission-critical positions were already eligible for retirement at the end of fiscal year 2011, but the plan does not specify the number or positions of these employees.
- The Carlsbad Field Office workforce plan indicates that both of that office's "contract/procurement specialists" will be eligible to retire by fiscal year 2017, along with 10 of its 15 general engineers.
- The workforce plan for the Office of River Protection, which manages the storage, retrieval, treatment, and disposal of tank waste at the Hanford Site in Washington State, projects that the office will face a 61 percent shortfall in "contracting" and a 53 percent shortfall in "project management" by fiscal year 2017.

EM officials said that they recognize the need to better identify mission-critical occupations and skills and shortfalls in these areas, and that they have taken a number of steps to address these issues. For example, officials in EM's Office of Human Capital told us that they conducted a skills assessment in 2010 that helped EM identify key occupational series to target in its succession planning efforts. In addition, officials in this office told us that they are actively engaged in mitigating the risk of having a large number of EM federal employees retire in the near future by developing a voluntary separation incentive plan and voluntary early retirement plan. If employees eligible for retirement participate in this

plan, EM could fill vacated positions with younger employees who could develop their skills in future years. Moreover, officials in EM's Office of Acquisition and Project Management told us that to ensure that each project team has the skilled staff it needs to meet project goals, they consult with the EM officials in charge of each project team, consider the project's execution plan, and use DOE staffing guidance as a tool to inform staffing decisions.²⁵

EM officials also said that EM sites serve diverse functions and that, therefore, some variation in the workforce plans and their descriptions of mission-critical occupations and competencies is to be expected. Nonetheless, without a workforce plan or summary document presenting a consistent set of occupations and skills that are critical to every site office's mission, such as project and contract management, it is difficult for DOE and us to understand EM's most critical current and future human capital needs.

Conclusions

The 71 nonmajor projects that we reviewed cost an estimated \$10.1 billion and are critical to DOE's mission to secure the nation's nuclear weapons stockpile and manage the radioactive waste and contamination that resulted from the production of such weapons. EM and NNSA are making some progress in managing these projects. For example, we identified some NNSA and EM nonmajor projects that used sound project management practices, such as the application of effective acquisition strategies, to help ensure the successful completion of these projects. However, some contract and project management problems persist. Specifically, both EM and NNSA have approved the start of construction and cleanup activities for some nonmajor projects without clearly defining and documenting performance targets for scope, cost, or completion date in the appropriate CD-2 documentation, as required by DOE's project management order. In addition, EM and NNSA have not consistently tracked project performance, particularly for scope, in DOE's centralized database for tracking and reporting project performance, as required by DOE's project management order. Moreover, EM has approved new

²⁵EM's project teams consist of federal project directors, scientists, and others who manage each individual EM project. DOE's staffing guidance (DOE Guide 413.3-19, Oct. 12, 2011) includes a staffing model, which provides a recommended range of project staffing, based on specific project attributes, and a proposed distribution of staffing by project functions, based on the project type and project phase.

performance targets for projects without ensuring that these targets are reviewed by an independent team of experts, as required by DOE's project management order. Without clearly defining and documenting a project's performance targets and tracking performance against these targets through project completion, and without ensuring that projects are independently reviewed, neither DOE nor we can determine whether the department is truly delivering on its commitments when its contractors complete work on its projects.

Problems also persist regarding DOE's workforce—specifically, its current and potential shortfalls in federal personnel with the skills necessary to manage its contracts and projects, an issue that has received attention in our high-risk list. EM recognizes the need to address this issue and has taken steps to do so, such as conducting succession planning based on an assessment of key skills, as well as having EM's Office of Project Management consult with EM's project teams to ensure that the project teams have the skilled personnel they need to execute projects successfully. However, EM does not consistently identify in its workforce plans the occupations and skills most critical to the agency's mission, as well as current and future shortfalls in these areas. This issue is compounded by EM's decentralized planning process, in which site offices produce their own workforce plans that do not use consistent terminology and are not aggregated centrally by EM headquarters into a single workforce plan or summary document. Some variation among sitespecific workforce plans is to be expected, but EM officials have stated that it would be useful to establish a consistent set of terms for missioncritical occupations and skills and told us that they plan to address this issue in the fiscal year 2013 planning cycle. That said, previous EM quidance for workforce planning specified that the plans describe shortfalls and surpluses in the skills most critical to site performance, but not all of EM's plans did so. Without a summary document or single workforce plan presenting a consistent set of occupations and skills that are critical to every site office's mission, such as project and contract management, using consistent terms, it is difficult for DOE or us to understand EM's most critical current and future human capital needs.

Recommendations for Executive Action

To ensure that DOE better tracks information on its nonmajor projects, including the extent to which these projects meet their performance targets, and that EM consistently identifies mission-critical occupations and skills, as well as any current and future shortfalls in these areas, in its workforce plans, we recommend that the Secretary of Energy take the following five actions:

- Ensure that the department clearly defines performance targets—including targets for scope, cost, and completion date—for each of its projects and documents the targets in appropriate CD-2 documentation, as is required by DOE's project management order.
- Ensure that the department tracks the performance of its projects using the performance targets, particularly scope, it establishes for its projects, as is required by DOE's project management order.
- Ensure that each project is reviewed by an independent team of experts before the department approves performance targets, as is required by DOE's project management order.
- Direct EM to develop a summary document or a single workforce plan that contains information on mission-critical occupations and skills, as well as current and potential future shortfalls in these areas, for all EM sites.
- Ensure that EM follows through on its plan to address the use of consistent terms across all EM sites for mission-critical occupations and skills.

Agency Comments

We provided a draft of this report to DOE for review and comment. In written comments, DOE agreed with our recommendations. DOE's written comments are reprinted in appendix IV. DOE also provided technical clarifications, which we incorporated as appropriate.

As agreed with your offices, unless you publicly announce the contents of this report earlier, we plan no further distribution until 30 days from the report date. At that time, we will send copies to the Secretary of Energy, the appropriate congressional committees, and other interested parties. In addition, the report will be available at no charge on the GAO website at http://www.gao.gov.

If you or your staff members have any questions about this report, please contact me at (202) 512-3841 or trimbled@gao.gov. Contact points for our Offices of Congressional Relations and Public Affairs may be found on the last page of this report. GAO staff who made key contributions to this report are listed in appendix V.

David C. Trimble

Director, Natural Resources and Environment

Dard C. Timble

Appendix I: Scope and Methodology

To determine the extent to which the Department of Energy's (DOE) Office of Environmental Management (EM) and National Nuclear Security Administration (NNSA) nonmajor projects have met their scope, cost, and completion date targets, we obtained performance information on 71 nonmajor projects. These 71 nonmajor projects included 30 EM projects and 41 NNSA projects that were either: (1) completed (i.e., reached critical decision 4) from fiscal year 2008 to fiscal year 2011 or (2) ongoing from fiscal year 2008 to fiscal year 2011 and for which EM and NNSA had established performance baselines at critical decision 2. We also collected performance information for ongoing projects for fiscal year 2012. The total estimated cost of these 71 projects is approximately \$10.1 billion. The names and locations of these 71 projects are provided in apps. II and III. We excluded the following types of projects from our review: (1) major projects, or those projects that each cost more than \$750 million; (2) EM projects funded entirely by the American Recovery and Reinvestment Act of 2009 because of a separate GAO review looking at these projects; (3) information technology acquisitions; and (4) operational activities. We identified these projects using DOE's Project Assessment and Reporting System (PARS). To assess the reliability of PARS data, we interviewed officials about the system and reviewed relevant documents. On the basis of this information, we determined that the system has adequate and sound controls for entering and maintaining data. We also conducted electronic testing on the specific data fields of interest, including cost, schedule, and scope targets. We determined that the cost and schedule data were complete and sufficiently reliable for our purposes; however, we found the scope data to be incomplete. Through interviews with officials, we ascertained that the scope data were not missing because of a system or data entry problem; instead, because EM and NNSA had not consistently identified and documented scope targets for the 71 projects we reviewed, these data could not be entered into PARS. Therefore, we obtained data on project scope, cost, and schedule directly from EM and NNSA officials.

For the 71 nonmajor projects, we reviewed selected documents providing information about the projects' targets for scope, cost, and completion date. We relied on DOE Order 413.3 for requirements on (1) specifying the scope, cost, and schedule targets for a project's performance

¹See GAO, Recover Act: Most DOE Cleanup Projects Are Complete, but Project Management Guidance Could Be Strengthened, GAO-13-23 (Washington, D.C.: Oct. 15, 2012).

baseline and (2) documenting the performance baseline. 2 Using these requirements, we reviewed the relevant documentation (including critical decision memoranda and project execution plans) and compared the performance targets established for scope, cost, and schedule with the actual performance of completed projects and the expected performance of ongoing projects. For completed projects, we compared the performance targets for scope, cost, and schedule—as documented in critical decision 2 (CD-2) approval memorandum and project execution plans—with the completed scope, actual costs, and approval dates as documented in critical decision 4 (CD-4) approval memorandum. For ongoing projects, we compared the performance targets for scope, cost, and schedule with DOE project performance reports; we also had officials from EM, NNSA, and DOE's Office of Acquisition and Project Management review performance information as of August 29, 2012. In cases where key project documents—including the CD-2 and CD-4 approval memoranda and project execution plans—did not identify all three performance targets for scope, cost, and completion, we requested and reviewed alternative project documents. These included, among other things: independent project review reports; briefing slides prepared for DOE advisory boards; contractor work packages; DOE documents listing the functional and operational requirements of projects; memoranda used to request approval of changes to project baselines; final acceptance reports documenting that contractors delivered project requirements; and DOE quarterly and monthly status reports on ongoing projects. When reviewing alternative project documents, we requested documents dated as close to CD-2 and CD-4 as possible. If documents were not dated within 1 year of CD-2 approval, we did not consider them sufficient and reliable for purposes of determining scope targets.

In keeping with our prior work, and in recognition of Office of Management and Budget guidance and DOE's project performance goals, we characterized nonmajor projects that met or exceeded (or are expected to meet or exceed) their cost and schedule targets by less than 10 percent as completed within budget and on time, whereas we considered projects that exceeded (or will exceed) their targets by 10

²DOE has revised Order 413.3 several times over the past decade. We reviewed five versions of DOE Order 413.3, the earliest of which is dated October 2000.

percent or more to be over cost or late.³ In addition, we considered whether a project had successfully met its scope target. Projects that reduced their scope target to meet their cost targets were considered not to have met their scope targets. In a few cases, EM and NNSA increased the scope of work associated with a project after establishing performance targets at CD-2; in these cases, we noted that these projects had been modified and did not calculate whether they had met or exceeded their original cost and schedule targets.

To evaluate factors affecting EM's and NNSA's management of nonmajor projects, we selected a nongeneralizable sample of 20 out of the 71 projects—including 10 EM projects and 10 NNSA projects—for more detailed review. The names of these 20 projects are provided in apps II and III. Results from nonprobability samples, including our sample of 20 projects, cannot be used to make inferences about EM's and NNSA's overall project performance or generalized to projects we did not include in our sample. We were interested in gathering information on the selected projects to identify material factors that may not exist across all projects but could help us understand EM's and NNSA's organization strengths and potential challenges. We selected these 20 projects to ensure that our sample included completed and ongoing projects, with a wide range of project costs. Together, the 20 projects represented about \$4.1 billion, or approximately 41 percent, of the total value of the 71 projects.

For these 20 projects, we developed a structured interview template to identify the key factors that affected the management of these projects. We used three primary sources in developing this structured interview template—GAO's cost guide, DOE's Order 413.3, and DOE's guidance document on conducting project reviews.⁴ The structured interview

³See GAO-08-641; Office of Management and Budget, Capital Programming Guide: Supplement to Office of Management and Budget Circular A-11: Planning, Budgeting, and Acquisition of Capital Assets (Washington, D.C.: August 2011); and U.S. Department of Energy, Contract and Project Management: Root Cause Analysis and Corrective Action Plan Closure Report: Final (Washington, D.C.: February 2011).

⁴See GAO, GAO Cost Estimating and Assessment Guide: Best Practices for Developing and Managing Capital Program Costs, GAO-09-3SP (Washington, D.C.: March 2009); U.S. Department of Energy, Program and Project Management for the Acquisition of Capital Assets, Order 413.3B (Washington, D.C.: Nov. 29, 2010); and U.S. Department of Energy, Project Review Guide for Capital Asset Projects, Guide 413.3-9 (Washington, D.C.: Sept. 23, 2008).

template focused on certain aspects of project management, such as the preparation of project designs, risk estimates, and cost and schedule targets, as well as the adherence to DOE project management requirements. We pretested the structured interview template during a site visit to the Y-12 National Security Complex and the Oak Ridge Reservation near Oak Ridge, Tennessee. At each site, we selected six projects and interviewed relevant EM and NNSA federal project directors and other knowledgeable staff using the structured interview template. Based on our pretesting, we revised the structured interview template and conducted 20 interviews with the relevant EM and NNSA federal project directors and other knowledgeable staff to gather their perspectives on their projects' performance and reasons for it.

To evaluate the extent to which EM's workforce plans identify missioncritical occupations and skills and any current and future shortfalls in these areas, we examined EM's strategic workforce plans for its headquarters and site office staff, DOE's corrective action plan for contract and project management, and the Office of Personnel Management's Human Capital Assessment and Accountability Framework. Specifically, we obtained the eight EM workforce plans, prepared by EM headquarters, the Consolidated Business Center, the Richland Operations Office and Office of River Protection (which manage operations at the EM site in Hanford, Washington), the Portsmouth/Paducah Site Office, the Savannah River Operations Office, the Idaho Operations Office, the Carlsbad Field Office, and the Oak Ridge Office. We reviewed these plans in their entirety, and also searched for relevant terms, to determine the extent to which the plans identified mission-critical occupations and skills and any current and future shortfalls in these areas. In addition to our document review, we interviewed DOE and EM officials with knowledge of EM's practices in workforce planning, including officials in EM's Office of Acquisition and Project Management and Office of Human Capital and Corporate Services. We conducted these interviews to determine how EM develops its workforce plans and to obtain EM officials' points of view regarding the state of the EM workforce.

We conducted this performance audit from June 2011 to December 2012 in accordance with generally accepted government auditing standards. Those standards require that we plan and perform the audit to obtain sufficient, appropriate evidence to provide a reasonable basis for our findings and conclusions based on our audit objectives. We believe that the evidence obtained provides a reasonable basis for our findings and conclusions based on our audit objectives.

Appendix II: Summary of Office of Environmental Management Nonmajor Projects Reviewed

We obtained and reviewed performance information on 30 EM nonmajor projects that were either completed or ongoing from fiscal year 2008 through fiscal year 2012. Table 6 summarizes this information for 17 EM projects for which we could determine performance. Table 7 summarizes this information for 6 projects for which EM did not establish performance targets. Table 8 summarizes this information for 4 EM projects with incomplete documentation of their performance targets, which meant that we could not determine performance. Table 9 summarizes this information for 3 projects for which EM modified the scope after establishing performance targets for these projects, rendering the original performance targets unusable for purposes of assessing performance.

Dollars in millions						
Site and project	Status	Scope ^a	Cost ^b	Percentage over (under) cost target ^c	Completion date ^b	Percentage over (under) completion target ^c
Argonne National Laboratory, Illino	is					
Building 301 Hot Cell Decontamination and Demolition	Complete	Met target	Target: \$18 Final: \$14	(19)	Target: 5/20/2009 Final: 2/23/2010	28
Brookhaven National Laboratory, N	lew York					
Brookhaven Graphite Research Reactor, Nuclear Facility Decontamination and Decommissioning	Complete	Met target	Target: \$54 Final: \$74	37	Target: 9/30/2012 Final: 8/31/2012	(2)
High Flux Beam Reactor, Nuclear Facility Decontamination and Decommissioning ^d	Complete	Met target	Target: \$12 Final: \$16	31	Target: 9/30/2012 Final: 12/20/2010	(57)
Idaho National Laboratory, Idaho						
Sodium Bearing Waste Treatment ^d	Complete	Met target	Target: \$462 Final: \$571	24	Target: 7/31/2010 Final: 4/11/2012	32
Soil and Water Remediation–2012 ^d	Complete	Met target	Target: \$743 Final: \$480	(35)	Target: 9/30/2012 Final: 9/26/2012	0
Nevada National Security Site, Nev	ada					
Solid Waste Stabilization and Disposition	Complete	Met target	Target: \$30 Final: \$29	(4)	Target: 9/30/2008 Final: 11/23/2009	63
Oak Ridge Reservation, Tennessee						
Cell 6 Expansion ^d	Complete	Met target	Target: \$31 Final: \$22	(29)	Target: 6/24/2011 Final: 6/24/2011	0

Dollars in millions						
Site and project	Status	Scope ^a	Cost ^b	Percentage over (under) cost target ^c	Completion date ^b	Percentage over (under) completion target ^c
K-25 Decontamination and	Ongoing	Meeting	Target: \$479	191	Target: 9/30/2017	(31)
Decommissioning		target	Current: \$1,397		Current: 12/31/2015	
Soil and Water Remediation–Offsites	Complete	Met target	Target: \$13	(22)	Target: 9/30/2012	(80)
			Final: \$11		Final: 9/10/2010	
Tank W1A	Ongoing	Meeting	Target: \$48	7	Target: 6/7/2011	52
		target	Current: \$51		Current: 9/30/2012	
U-233 Disposition–Building 3019 ^d	Cancelled	Target not	Target: \$240	Not	Target: 12/18/2014	Not
		met	Final: \$225	applicable	Final: not applicable	applicable
Zone 1 Remedial Actions	Complete	Met target	Target: \$19	1	Target: 12/15/11	(14)
			Final: \$19		Final: 9/30/2011	
Paducah, Kentucky						
Depleted Uranium Hexafluoride	Complete	Met target	Target: \$346	68	Target: 6/30/2008	46
Conversion ^{d, e}			Final: \$580		Final: 11/12/2010	
Nuclear Facility Decontamination and	Complete	Met target	Target: \$30	17	Target: 12/12/2012	(8)
Decommissioning—Paducah Gaseous Diffusion Plant			Final: \$35		Final: 9/27/2012	
Savannah River Site, South Carolina	a					
Saltstone Disposal Unit 2	Complete	Met target	Target: \$32	3	Target: 11/30/2012	(19)
			Final: \$33		Final: 6/27/2012	
Saltstone Disposal Units 3 & 5 ^d	Ongoing	Meeting	Target: \$77	0	Target: 7/31/2014	0
		target	Current: \$77		Current: 7/31/2014	
West Valley, New York						
Main Plant Process Building	Complete	Target not	Target: \$46	117	Target: 6/30/2011	22
Decontamination and Decommissioning ^d		met	Final: \$100		Final: 10/26/2011	

Source: GAO analysis of EM project documentation.

^aDOE Order 413.3 requires a project to establish a performance target for scope at critical decision 2. In cases where these targets were not clearly documented, we worked with agency officials to identify equivalent targets. For completed projects, "met target" means that the project completed all work associated with its scope target as documented at critical decision 4; "target not met" means that the project did not complete all work associated with its scope target as documented at critical decision 4. For ongoing projects, "meeting target" means that the project is expected to meet its scope target, based on DOE's projections as of Aug. 29, 2012.

^bDOE Order 413.3 requires a project to establish performance targets for cost and completion date at critical decision 2. In cases where completion date targets were not clearly documented, we worked with agency officials to identify equivalent targets. For completed projects, the final cost is documented at critical decision 4, and the date of the memorandum approving critical decision 4 reflects the formal completion of the project. For ongoing projects, the current cost and completion date reflect DOE's projections as of Aug. 29, 2012.

Appendix II: Summary of Office of Environmental Management Nonmajor Projects Reviewed

^cTo determine the extent to which each project finished or is expected to finish under or over its target cost, we computed the percentage change from the target cost to the final or current cost. To determine the extent to which each project finished or is expected to finish before or after its target completion date, we computed the percentage change from the planned project length (the period between DOE's approval of critical decision 2, which is not shown in the table, and the target completion date) to the actual or projected project length (the period between critical decision 2 and critical decision 4).

^dPart of our nongeneralizable sample of 10 EM nonmajor projects selected for in-depth review.

^eThis project also includes construction activities at Portsmouth, Ohio.

Dellara in millione										
Dollars in millions										
Site and project	Status	Cost	Completion date							
Lawrence Livermore National Laboratory, California										
Soil and Groundwater Remediation, Operable Units 1-8	Complete	\$125	6/10/2010							
Miamisburg, Ohio										
Nuclear Facility Decontamination and Decommissioning	Complete	\$505	4/25/2011							
Soil and Water Remediation	Complete	\$250	4/25/2011							
Solid Waste Stabilization and Disposal	Complete	\$265	4/25/2011							
Pantex Site, Texas										
Soil and Water Remediation	Complete	\$76	2/1/2010							
Sandia National Laboratories, New M	lexico									
Soil and Water Remediation	Complete	\$235	6/10/2010							

Source: GAO analysis of EM project documentation.

Table 8: Four EM Nonmajor Projects with Incomplete Documentation of Performance Targets

Dollars in millions								
Site and project	Status	Scope ^a	Cost ^b	Percentage over (under) cost target ^c	Completion date ^b	Percentage over (under) completion target ^c		
Grand County, Utah								
Moab Uranium Mill Tailings – Capital Assets ^d	Complete	Met target	Target: \$41 Final: \$39	(3)	Target: undefined	Unable to determine		
					Final: 7/16/201	0		

Dollars in millions						
Site and project	Status	Scope ^a	Cost ^b	Percentage over (under) cost target ^c	Completion date ^b	Percentage over (under) completion target ^c
Niskayuna, New York						
Nuclear Facility Decontamination and	Ongoing	Target undefined	Target: \$79 Current: to	Unable to determine	Target: undefined	Unable to determine
Decommissioning– Separations Process Research Unit ^d			be determined		Current: to be determined	
Los Alamos National La	aboratory, No	ew Mexico				
Corrective Actions– Canon de Valle	Ongoing	Target undefined	Target: \$53 Current:	0	Target: undefined	Unable to determine
			\$53		Current: undefined ^e	
Oak Ridge Reservation	Tennessee					
ETTP Main Plant Area Decontamination and Decommissioning	Complete	Target undefined	Target: \$19 Final: \$11	(43)	Target: 9/30/2011 Final: 9/30/2011	0

Source: GAO analysis of EM project documentation.

^aDOE Order 413.3 requires a project to establish a performance target for scope at critical decision 2. In cases where these targets were not clearly identified and documented at critical decision 2, we listed these targets as "undefined." For ongoing projects, "meeting target" means that the project is expected to meet its scope target, based on DOE's projections as of Aug. 29, 2012.

^bDOE Order 413.3 requires a project to establish performance targets for cost and completion date at critical decision 2. In cases where these targets were not clearly identified and documented at critical decision 2, we listed these targets as "undefined." For completed projects, the final cost is documented at critical decision 4, and the date of the memorandum approving critical decision 4 reflects the formal completion of the project. For ongoing projects, the current cost and completion date reflects DOE's projections as of Aug. 29, 2012.

^cTo determine the extent to which each project finished or is expected to finish under or over its target cost, we computed the percentage change from the target cost to the final or current cost. To determine the extent to which each project finished or is expected to finish before or after its target completion date, we computed the percentage change from the planned project length (the period between DOE's approval of critical decision 2, which is not shown in the table, and the target completion date) to the actual or projected project length (the period between critical decision 2 and critical decision 4). In cases where we were unable to make these calculations, we listed the percentage as "unable to determine."

^dPart of our nongeneralizable sample of 10 EM nonmajor projects selected for in-depth review.

^eBecause we were unable to determine the completion date target for this ongoing project, we listed the current estimate of the completion date target as "undefined."

Appendix II: Summary of Office of Environmental Management Nonmajor Projects Reviewed

Dollars in millions				
Site and project	Status	Scope modification	Cost ^a	Completion date ^a
Idaho National Laborat	ory, Idaho			
Nuclear Material Stabilization and Disposition	Complete	The original scope target was to dispose of around 300 items of special nuclear material. The project was able to refurbish and reuse existing containers to ship two subsets of the original scope off-site, which resulted in significant cost savings. EM used these savings to dispose of additional special nuclear material items. EM decided to continue storage of one item when the only receipt location (Nevada National Security Site) could not receive the item within the project period. According to EM officials, the item will be disposed of in fiscal year 2013.	Final: \$6	Final: 4/30/2010
Miamisburg, Ohio				
Soil and Water Remediation–OU-1	Complete	In 2005, Congress directed DOE to perform additional remediation and appropriated \$30 million. DOE believed this amount to be inadequate to complete full excavation of the OU-1 area and directed the contractor to sequence the remediation in accordance with a list of priorities. Additional funding was provided in 2007 and 2009 to completion additional remediation work.	Final: \$47	Final: 4/25/2011
Savannah River Site, S	outh Carolin	a		
Purification Area Vault	Ongoing	The original scope target was to modify a room in an existing facility to accommodate at least 500 containers of special nuclear material. Subsequently, EM decided to increase the amount of storage space associated with this project, which increased the project's overall completion date target.	Current: \$27	Current: 12/31/2014

Source: GAO analysis of EM project documentation.

^aFor completed projects, the final cost is documented at critical decision 4, and the date of the memorandum approving critical decision 4 reflects the formal completion of the project. For ongoing projects, the current cost and completion date reflects DOE's projections as of Aug. 29, 2012.

Appendix III: Summary of National Nuclear Security Administration Nonmajor Projects Reviewed

We obtained and reviewed performance information on 41 NNSA nonmajor projects that were either completed or ongoing from fiscal year 2008 through fiscal year 2012. Table 10 summarizes this information for 27 NNSA projects for which we could determine performance. Table 11 summarizes this information for 2 projects for which NNSA did not establish performance targets. Table 12 summarizes this information for 7 NNSA projects with incomplete documentation of their performance targets or final cost, which meant that we could not determine performance. Table 13 summarizes this information for 5 projects for which NNSA modified the scope after establishing performance targets for these projects, rendering the original performance targets unusable for purposes of assessing performance.

Dollars in millions						
Site and project	Status	Scope ^a	Cost ^b	Percentage over (under) cost target ^c	Completion date ^b	Percentage over (under) completion target ^c
Lawrence Livermore Nation	al Laborator	y, California				
Tritium Facility Modernization	Complete	Met target	Target: \$13 Final: \$13	0	Target: 8/31/2009 Final: 9/30/2009	2
Los Alamos National Labora	atory, New N	lexico				
Demolition of Building South Mesa-43	Complete	Met target	Target: \$30 Final: \$15	(50)	Target: 8/31/2012 Final: 10/11/2011	(55)
TA-55 Reinvestment Phase I	Complete	Met target	Target: \$27 Final: \$19	(28)	Target: 12/31/2010 Final: 6/30/2010	(14)
Dual Axis Radiographic Hydrodynamic Test Facility, 2nd Axis Refurbishment & Commissioning	Complete	Did not meet target	Target: \$90 Final: \$90	0	Target: 5/16/2008 Final: 5/16/2008	0
Demolition of PF-41	Complete	Met target	Target: \$13 Final: \$11	(15)	Target: 10/18/2008 Final: 9/30/2008	(5)
National Security Sciences Building Phase II Site Office Building Replacement	Complete	Met target	Target: \$12 Final: \$12	2	Target: 9/30/2008 Final: 9/30/2008	0
Radiological Laboratory/ Utility/Office Building Equipment Installation	Ongoing	Meeting target	Target: \$199 Current: \$199	(0)	Target: 6/30/2013 Current: 6/30/2013	0
Sanitary Effluent Reclamation Facility	Ongoing	Meeting target	Target: \$16 Current: \$16	0	Target: 9/30/2012 Current: 12/21/2012	14

Site and project	Status	Scope ^a	Cost ^b	Percentage over (under) cost target ^c	Completion date ^b	Percentage over (under) completion target ^c
Nevada National Security S		Сооро		- coot tai got	Completion date	tui got
Building B-3 Remediation,	Complete	Met target	Target: \$19	(12)	Target: 3/31/2008	(2)
Restoration, and Upgrade			Final: \$17	(/	Final: 3/20/2008	(=)
Replace Fire Stations No. 1	Complete	Did not	Target: \$32	8	Target: March 2009	32
& No. 2		meet target	Final: \$35		Final: 9/30/2010	
Pantex Site, Texas						
Electrical Distribution	Complete	Met target	Target: \$13	25	Target: 9/22/2008	31
System Upgrade			Final: \$16		Final: 12/28/2009	
Gas Main and Distribution	Complete	Met target	Target: \$11	(9)	Target: 3/31/2010	7
System Upgrade			Final: \$10		Final: 6/4/2010	
High Explosive Pressing	Ongoing	Meeting	Target: \$81	80	Target: 6/30/2012	43
Facility		target	Current: \$145		Current: 9/30/2016	
Rochester, New York						
OMEGA Extended	Complete	Met target	Target: \$99	0	Target: 4/30/2008	0
Performance ^e			Final: \$99		Final: 5/6/2008	
Russia						
Seversk Plutonium	Complete	Did not	Target: \$387	(6)	Target: 12/31/2008	(7)
Production Elimination Program		meet target	Final: \$363		Final: 9/26/2008	
Zheleznogorsk Plutonium	Complete	Did not	Target: \$571	(4)	Target: 12/31/2010	9
Production Elimination Program ^d		meet target	Final: \$548		Final: 7/5/2011	
Sandia National Laboratori	es, New Mexi	со				
Ion Beam Laboratory ^d	Complete	Met target	Target: \$40	(14)	Target: 6/30/2012	(22)
			Final: \$34		Final: 9/7/2011	
Microsystems and	Complete	Met target	Target: \$519	(10)	Target: 5/31/2011	(57)
Engineering Sciences Applications			Final: \$469		Final: 4/11/2008	
Test Capabilities	Ongoing	Not meeting	Target: \$53	10	Target: 9/30/2013	8
Revitalization (Phase II)		target	Current: \$58		Current: 3/17/2014	
Z-Machine Refurbishment	Complete	Met target	Target: \$90	1	Target: 11/30/2006	28
Project ^d			Final: \$91		Final: 10/2/2007	
Savannah River Site, South	Carolina					
Waste Solidification Building	Ongoing	Meeting	Target: \$345	10	Target: 9/30/2013	13
		target	Current: \$380		Current: 6/30/2014	

Dollars in millions						
Site and project	Status	Scope ^a	Cost ^b	Percentage over (under) cost target ^c	Completion date ^b	Percentage over (under) completion target ^c
Y-12 National Security Site,	Tennessee					
Beryllium Capability Project	Complete	Met target	Target: \$36	(3)	Target: 4/21/2010	12
			Final: \$35		Final: 10/14/2010	
Highly Enriched Uranium Materials Facility	Complete	Met target	Target: \$251	119	Target: 4/30/2008	29
			Final: \$549		Final: 3/12/2010	
Nuclear Facility Risk	Ongoing	Meeting target	Target: \$76	0	Target: 12/7/2015	0
Reduction			Current: \$76		Current: 12/7/2015	
Potable Water System	Complete	Met target	Target: \$62	(6)	Target: 9/29/2010	(0)
Upgrade			Final: \$58		Final: 9/23/2010	
Security Improvements	Ongoing	Meeting	Target: \$72	(29)	Target: 6/30/2014	(18)
Project		target	Current: \$51		Current: 10/01/2013	
Steam Plant Life Extension	Complete	Met target	Target: \$62	(3)	Target: 9/30/2010	(11)
			Final: \$60		Final: 6/14/2010	

Source: GAO analysis of NNSA project documentation.

^aDOE Order 413.3 requires a project to establish a performance target for scope at critical decision 2. In cases where these targets were not clearly documented, we worked with agency officials to identify equivalent targets. For completed projects, "met target" means that the project completed all work associated with its scope target as documented at critical decision 4; "target not met" means that the project did not complete all work associated with its scope target as documented at critical decision 4. For ongoing projects, "meeting target" means that the project is expected to meet its scope target, based on DOE's projections as of Aug. 29, 2012.

^bDOE Order 413.3 requires a project to establish performance targets for cost and completion date at critical decision 2. For completed projects, the final cost is documented at critical decision 4, and the date of the memorandum approving critical decision 4 reflects the formal completion of the project. For ongoing projects, the current cost and completion date reflect DOE's projections as of Aug. 29, 2012.

^cTo determine the extent to which each project finished or is expected to finish under or over its target cost, we computed the percentage change from the target cost to the final or current cost. To determine the extent to which each project finished or is expected to finish before or after its target completion date, we computed the percentage change from the planned project length (the period between DOE's approval of critical decision 2, which is not shown in the table, and the target completion date) to the actual or projected project length (the period between critical decision 2 and critical decision 4).

^dPart of our nongeneralizable sample of 10 NNSA nonmajor projects selected for in-depth review.

^eNNSA approved CD-2 for this project in August 2004. However, in February 2006, NNSA expanded the scope of the project and increased its cost and completion date targets, in accordance with congressional direction. We used the new congressionally directed performance targets in measuring the performance of this project.

Dollars in millions			
Site and project	Status	Cost	Completion date
Los Alamos National Laboratory, New Me	xico		
Cerro Grande Rehabilitation-1.1: Physical Damage & Destruction	Complete	\$95	10/30/2007
Cerro Grande Rehabilitation -1.2: Restoring Services	Complete	\$50	10/30/2007

Source: GAO analysis of NNSA project documentation.

Dollars in millions						
Site and project	Status	Scope ^a	Cost ^b	Percentage over (under) cost target ^c	Completion date ^b	Percentage over (under) completion target ^c
Los Alamos National Labora	tory, New Me	exico				
Chemistry and Metallurgy Research Replacement Radiological Laboratory/Utility/ Office Building ^d	Complete	Met target	Target: \$164 Final: to be determined ^e	Unable to determine	Target: 1/31/2010 Final: 6/24/2010	8
Nuclear Materials Safeguards and Security Upgrades Project Phase II ^a	Ongoing	Meeting target	Target: \$245 Current: \$245	0	Target: 1/24/2013 Current: to be determined	Unable to determine
Power Grid Infrastructure Upgraded	Complete	Target undefined	Target: \$20 Final: \$16	(22)	Target: 12/31/2007 Final: 10/18/2007	(8)
Waste Management Risk Mitigation ^d	Complete	Did not meet target	Target: \$31 Final: to be determined ^e	Unable to determine	Target: 9/30/2004 Final: 3/25/2010	77
Sandia National Laboratories	s, New Mexic	;o				
Heating System Modernization, TA-1	Complete	Target undefined	Target: \$59 Final: \$56	(5)	Target: 1/17/2011 Final: 12/16/2010	(2)
Y-12 National Security Site,	Tennessee					
Oven Consolidation	Ongoing	Target undefined	Target: \$23 Current: \$29	27	Target: 8/30/2012 Current: 5/21/2013	20
Production Microwave Deployment	Ongoing	Target undefined	Target: \$18 Current: \$22	23	Target: 9/8/2011 Current: 12/31/2012	35

Source: GAO analysis of NNSA project documentation.

^aDOE Order 413.3 requires a project to establish a performance target for scope at critical decision 2. In cases where these targets were not clearly identified and documented at critical decision 2, we

Appendix III: Summary of National Nuclear Security Administration Nonmajor Projects Reviewed

listed these targets as "undefined." For ongoing projects, "meeting target" means that the project is expected to meet its scope target, based on DOE's projections as of Aug. 29, 2012.

^bDOE Order 413.3 requires a project to establish performance targets for cost and completion date at critical decision 2. For completed projects, the final cost is documented at critical decision 4, and the date of the memorandum approving critical decision 4 reflects the formal completion of the project. For ongoing projects, the current cost and completion date reflects DOE's projections as of Aug. 29, 2012.

^cTo determine the extent to which each project finished or is expected to finish under or over its target cost, we computed the percentage change from the target cost to the final or current cost. To determine the extent to which each project finished or is expected to finish before or after its target completion date, we computed the percentage change from the planned project length (the period between DOE's approval of critical decision 2, which is not shown in the table, and the target completion date) to the actual or projected project length (the period between critical decision 2 and critical decision 4). In cases where we were unable to make these calculations, we listed the percentage as "unable to determine."

^dPart of our nongeneralizable sample of 10 NNSA nonmajor projects selected for in-depth review.

^eThe final cost of this project has not been determined due to ongoing litigation.

Dollars in millions					
Site and project	Status	Scope modification	Cost ^a	Completion date ^a	
Los Alamos National Laboratory, New Mexico					
TA-55 Reinvestment Phase II A	Ongoing	The original scope target included an upgrade of fire protection features for multiple gloveboxes at Technical Area 55. Subsequently, a new safety analysis indicated that only one glovebox needed to be upgraded, prompting NNSA to reduce the scope and cost of this project.	Current: \$14	Current: 9/27/2013	
TA-55 Reinvestment Phase II B	Ongoing	The original scope target included an upgrade of fire protection features for multiple gloveboxes at Technical Area 55. Subsequently, a new safety analysis indicated that only one glovebox needed to be upgraded, prompting NNSA to reduce the scope and cost of this project.	Current: \$11	Current: 12/16/2013	
Nevada National Secu	rity Site, Nev	vada			
Criticality Experiments Facility ^b	Complete	The original scope target included a 60-seat conference room. Subsequently, NNSA eliminated the conference room and added new fire suppression features to the scope target.	Final: \$151	Final: 5/11/2011	

Appendix III: Summary of National Nuclear Security Administration Nonmajor Projects Reviewed

Dollars in millions				
Site and project	Status	Scope modification	Cost ^a	Completion date ^a
Mercury Highway Construction	Complete	The original scope target called for the construction of a 19.2-mile highway at an estimated cost of \$14 million. The project team completed the original scope plus an additional 12 miles at an additional cost of \$4 million but ahead of the original completion date target. According to NNSA officials, the original bid submittals exceeded the available budget allowance. The project scope was reduced, and the project was issued for proposal. During this period, the construction market was much more favorable to NNSA and, as a result, NNSA was able to increase the scope for considerably less cost.	Final: \$18	Final: 12/16/2009
Pantex Site, Texas				
High Pressure Fire Loop ^b	Ongoing	The original scope target included the replacement of 16,000 feet of piping, valves, and hydrants. Subsequently, NNSA added the replacement of high-pressure tanks, pumps, and pump houses, as well as an additional 3,350 feet of piping, to the original scope target. According to NNSA officials, when the project was initially issued for proposals, the construction market was unfavorable to NNSA, and the bid prices were higher than the budget allowance. This resulted in a reduction in scope. When the reduced scope was issued for proposal, market conditions had changed and were more favorable to NNSA, and the bids were lower than the budget allowance. The scope that was originally removed was reinserted into the project.	Current: \$42	Current: 12/23/2013

Source: GAO analysis of NNSA project documentation.

^aFor completed projects, the final cost is documented at critical decision 4, and the date of the memorandum approving critical decision 4 reflects the formal completion of the project. For ongoing projects, the current cost and completion date reflects DOE's projections as of Aug. 29, 2012.

^bPart of our nongeneralizable sample of 10 NNSA nonmajor projects selected for in-depth review.

Appendix IV: Comments from the Department of Energy



Department of Energy National Nuclear Security Administration Washington, DC 20585

2012

November 19, 2012

Mr. Mark Gaffigan Managing Director Natural Resources and Environment Government Accountability Office Washington, DC 20458

Dear Mr. Gaffigan:

Thank you for the opportunity to review the Government Accountability Office's (GAO) draft report, Better Information Needed to Determine if Non-Major Projects Meet Performance targets, GAO-13-129. I understand the GAO was asked to examine (1) the extent to which Office of Environmental Management (EM) and National Nuclear Security Administration (NNSA) non-major projects have met their scope, cost and completion date targets; (2) factors affecting EM's and NNSA's management of non-major projects; and (3) the extent to which EM's workforce plans identify mission critical occupations and skills and any current and future shortfalls in these areas. We have reviewed the draft report and the related recommendations for executive action, and I am pleased to provide a consolidated response on behalf of EM and NNSA.

We appreciate the GAO's efforts to review our projects and recognize the difficulty in applying the objective standards of DOE Order 413.3B to the complex projects managed by EM and NNSA from an audit perspective. Due to factors such as changes to scope, cost and schedule which are common, justified and allowed by DOE 413.3B, given the unique nature of many of our projects, it is difficult to evaluate many projects against "original" cost and schedule and without applying more subjective analysis to evaluate final results and outcomes. Without this additional analysis, it is possible that a reader of the report who doesn't have a complete understanding of the nuances of technical project management requirements could draw inaccurate conclusions regarding our internal ability to evaluate projects. Given the specific and limited compliance-based methodology of the audit, we believe it is important to clarify that both NNSA and EM have confidence in and believe we have demonstrated our ability to effectively evaluate project performance throughout the critical decision process.

With that said, we acknowledge that we can continue to improve and do more to ensure transparency in our project management activities. As such, we agree with the GAO's draft recommendations and have attached our initial response which outlines our intended actions to address the recommendations, along with "General Comments" to clarify and highlight additional work EM is doing in the project management arena. I also understand you have received under separate cover, technical comments from the NNSA Internal Control Director,



providing suggested changes to enhance the factual accuracy and clarity of information presented If you have any questions regarding this response, please contact Dean Childs, Director, Internal Control, at (301) 903-1341. Associate Administrator For Management and Budget Enclosure

Appendix V: GAO Contact and Staff Acknowledgments

GAO Contact	David C. Trimble, (202) 512-3841 or trimbled@gao.gov
Staff Acknowledgments	In addition to the individual named above, Dan Feehan, Assistant Director; Sandra Davis; Robert Grace; and Jason Holliday made key contributions to this report. Also contributing to this report were John Bauckman; Jennifer Echard; Cindy Gilbert; Steven Lozano; Minette Richardson; Cheryl Peterson; and Carol Hernnstadt Shulman.

GAO's Mission	The Government Accountability Office, the audit, evaluation, and investigative arm of Congress, exists to support Congress in meeting its constitutional responsibilities and to help improve the performance and accountability of the federal government for the American people. GAO examines the use of public funds; evaluates federal programs and policies; and provides analyses, recommendations, and other assistance to help Congress make informed oversight, policy, and funding decisions. GAO's commitment to good government is reflected in its core values of accountability, integrity, and reliability.	
Obtaining Copies of GAO Reports and Testimony	The fastest and easiest way to obtain copies of GAO documents at no cost is through GAO's website (http://www.gao.gov). Each weekday afternoon, GAO posts on its website newly released reports, testimony, and correspondence. To have GAO e-mail you a list of newly posted products, go to http://www.gao.gov and select "E-mail Updates."	
Order by Phone	The price of each GAO publication reflects GAO's actual cost of production and distribution and depends on the number of pages in the publication and whether the publication is printed in color or black and white. Pricing and ordering information is posted on GAO's website, http://www.gao.gov/ordering.htm .	
	Place orders by calling (202) 512-6000, toll free (866) 801-7077, or TDD (202) 512-2537.	
	Orders may be paid for using American Express, Discover Card, MasterCard, Visa, check, or money order. Call for additional information.	
Connect with GAO	Connect with GAO on Facebook, Flickr, Twitter, and YouTube. Subscribe to our RSS Feeds or E-mail Updates. Listen to our Podcasts. Visit GAO on the web at www.gao.gov.	
To Report Fraud,	Contact:	
Waste, and Abuse in Federal Programs	Website: http://www.gao.gov/fraudnet/fraudnet.htm E-mail: fraudnet@gao.gov Automated answering system: (800) 424-5454 or (202) 512-7470	
Congressional Relations	Katherine Siggerud, Managing Director, siggerudk@gao.gov, (202) 512-4400, U.S. Government Accountability Office, 441 G Street NW, Room 7125, Washington, DC 20548	
Public Affairs	Chuck Young, Managing Director, youngc1@gao.gov, (202) 512-4800 U.S. Government Accountability Office, 441 G Street NW, Room 7149 Washington, DC 20548	

