

November 2009

FINANCIAL AUDIT

IRS's Fiscal Years 2009 and 2008 Financial Statements





Highlights of GAO-10-176, a report to the Secretary of the Treasury

Why GAO Did This Study

Because of the significance of Internal Revenue Service (IRS) collections to overall federal receipts and, in turn, to the consolidated financial statements of the U.S. government, which GAO is required to audit, and Congress's interest in financial management at IRS. GAO audits IRS's financial statements annually to determine whether (1) the financial statements are fairly stated, and (2)IRS management maintained effective internal control over financial reporting. GAO also tests IRS's compliance with selected provisions of significant laws and regulations and its financial systems' compliance with the Federal Financial Management Improvement Act of 1996 (FFMIA).

What GAO Recommends

Based on prior audits, GAO made numerous recommendations to IRS to address the internal control and compliance issues that continued to persist during fiscal year 2009. GAO will continue to monitor IRS's progress in implementing the 136 recommendations that remain open as of the date of this report, of which 74 relate to the material weakness in information security.

IRS stated that it is dedicated to improving financial management and cited several recent achievements. It noted that it has a solid management team in place to address remaining financial management challenges and is committed to improving information security as an ongoing priority.

View GAO-10-176 or key components. For more information, contact Steven J. Sebastian at (202) 512-3406 or sebastians@gao.gov.

FINANCIAL AUDIT

IRS's Fiscal Years 2009 and 2008 Financial Statements

What GAO Found

In GAO's opinion, IRS's fiscal years 2009 and 2008 financial statements are fairly presented in all material respects. However, serious internal control and financial management systems deficiencies continued to make it necessary for IRS to use resource-intensive compensating processes to prepare its balance sheet. Because of these and other deficiencies, IRS did not, in GAO's opinion, maintain effective internal control over financial reporting as of September 30, 2009, and thus did not provide reasonable assurance that losses and misstatements material to the financial statements would be prevented, or detected and corrected timely.

During fiscal year 2009, IRS continued to make significant strides in addressing its internal control deficiencies. Specifically, IRS sufficiently addressed several issues constituting its material weakness over financial reporting and its significant deficiency over tax revenue collection and refund issuance such that we do not consider the remaining unresolved issues in those areas to constitute reportable deficiencies in internal control. However, continued management commitment and sustained efforts are necessary to build on the progress made to date and to fully address IRS's remaining internal control, compliance, and system deficiencies. These remaining deficiencies pertain to IRS's (1) material weaknesses in internal control over unpaid tax assessments and over information security, (2) noncompliance with the law concerning the timely release of tax liens, and (3) financial management systems' nonconformance with FFMIA requirements.

The serious challenges IRS faces as a result of these remaining deficiencies adversely affect IRS's ability to (1) produce reliable financial statements without significant compensating procedures and (2) obtain current, complete, and accurate information it needs to make well-informed decisions. As IRS continues to progress toward increasingly automated financial management processes, the continued material weakness in internal control over information security that jeopardizes the reliability of the financial information IRS processes could have serious implications for our future ability to determine whether IRS's financial statements are fairly stated. This weakness also continues to significantly increase the risk that sensitive taxpayer information may be compromised.

During fiscal year 2009, IRS also continued to face significant financial management challenges in developing and instutionalizing the use of financial management information to assist it in making operational decisions and measuring the effectiveness of its programs. IRS has not fully integrated the use of cost- and revenue-based performance information into its routine management and decision-making processes or in its externally reported performance metrics.

Contents

Letter		1
Auditor's Report		4
	Opinion on IRS's Financial Statements	9
	Opinion on Internal Control	10
	Compliance with Laws and Regulations	12
	Systems' Compliance with FFMIA Requirements	12
	Consistency of Other Information	13
	Objectives, Scope, and Methodology	13
	Agency Comments and Our Evaluation	15
Management Discussi	ion and Analysis	17
Financial Statements		53
Required Supplement	tary Information	79
Other Accompanying	Information	82
Appendix I	Material Weaknesses and Compliance Issues	91
	Material Weaknesses	91
	Compliance Issues	101
Appendix II	Management's Report on Internal Control over	
	Financial Reporting	106
Appendix III	Comments from the Internal Revenue Service	107

Abbreviations

CDDB	Custodial Detail Data Base
CFO	Chief Financial Officer
FFMIA	Federal Financial Management Improvement Act of 1996
FFMSR	Federal Financial Management System Requirements
FMFIA	Federal Managers' Financial Integrity Act of 1982
IFS	Integrated Financial System
IRACS	Interim Revenue Accounting Control System
IRS	Internal Revenue Service
MD&A	Management Discussion and Analysis
OMB	Office of Management and Budget
RRACS	Redesign Revenue Accounting Control System
SGL	U.S. Government Standard General Ledger
TFRP	Trust Fund Recovery Penalty

This is a work of the U.S. government and is not subject to copyright protection in the United States. The published product may be reproduced and distributed in its entirety without further permission from GAO. However, because this work may contain copyrighted images or other material, permission from the copyright holder may be necessary if you wish to reproduce this material separately.



United States Government Accountability Office Washington, DC 20548

November 10, 2009

The Honorable Timothy F. Geithner The Secretary of the Treasury

Dear Mr. Secretary:

The accompanying report presents the results of our audits of the financial statements of the Internal Revenue Service (IRS) as of, and for the fiscal years ending, September 30, 2009, and 2008. We performed our audits in accordance with the Chief Financial Officers Act of 1990. This report contains our (1) unqualified opinions on IRS's financial statements, (2) opinion that IRS's internal control over financial reporting was not effective as of September 30, 2009, (3) conclusion that IRS did not comply with one of the legal provisions we tested, and (4) conclusion that IRS's financial management systems were not in substantial compliance, as of September 30, 2009, with the requirements of the Federal Financial Management Improvement Act of 1996. The accompanying report also discusses other significant issues that we identified in performing our audit that we believe should be brought to the attention of IRS management and users of IRS's financial statements.

During fiscal year 2009, IRS continued to make progress in addressing its financial management challenges. IRS sufficiently addressed the internal control deficiencies constituting its material weakness¹ over financial reporting such that we do not consider the remaining unresolved issues to constitute a reportable deficiency in internal control. IRS substantially completed developing traceability of its revenue and refund transactions from its general ledger to supporting detailed transaction information. However, IRS continues to experience challenges in developing an adequate general ledger system and transaction traceability for taxes receivable, and we have included this deficiency as a component of the material weakness in internal control over unpaid assessments.

Additionally, during fiscal year 2009, IRS continued to enhance its ability to develop managerial cost accounting information such that we no longer

¹A material weakness is a deficiency, or a combination of deficiencies, in internal control such that there is a reasonable possibility that a material misstatement of the entity's financial statements will not be prevented, or detected and corrected on a timely basis.

consider IRS to have a reportable significant deficiency² in internal control over tax revenue and refunds. However, IRS continues to experience significant financial management challenges with respect to (1) developing full cost information on the full range of its programs and activities, (2) institutionalizing the use of cost accounting agencywide, and (3) developing and routinely using cost-based (and where appropriate enforcement revenue–based³) performance metrics to measure the results of its efforts and to assist in making resource allocation decisions. It is important that IRS continue to aggressively pursue and expand the financial management initiatives it has underway in order to achieve comprehensive and lasting financial management reform.

In fiscal year 2009, as in past years, IRS continued to have material weaknesses in its internal control over Unpaid Assessments and Information Security. We continued to find that IRS lacked a subsidiary ledger for unpaid tax assessments that would allow it to support a reliable balance for taxes receivable on its balance sheet and the related compliance assessments and write-off amounts in its required supplementary information. To compensate for this deficiency, IRS relies on resource-intensive statistical sampling techniques to estimate these amounts. In addition, these amounts are not recorded in IRS's general ledger system for tax-related transactions because they are the product of this statistical estimation process rather than an accumulation of individual underlying transactions. As a result, IRS does not have transaction traceability from these amounts as reported in its financial statements and required supplementary information through its general ledger system back to underlying source documents.

Also in fiscal year 2009, IRS's internal control over its information systems' security continued to be ineffective, particularly as it relates to controls over access to mission-critical applications and the often sensitive information they process. As a result, IRS cannot rely on the internal controls contained in its automated financial management systems to provide reasonable assurance that, in the absence of effective

²A significant deficiency is a deficiency, or a combination of deficiencies, in internal control that is less severe than a material weakness, yet important enough to merit attention by those charged with governance.

³The term enforcement revenue refers to the tax revenue received as a result of IRS's tax collection actions—enforcement—taken against taxpayers who do not voluntarily pay their taxes when due.

compensating procedures, (1) its financial statements, taken as a whole, are fairly stated, (2) the information IRS relies on to make decisions on a daily basis is accurate, complete, and timely, and (3) proprietary financial and taxpayer information is appropriately safeguarded.

We are sending copies of this report to the Chairmen and Ranking Members of the Senate Committee on Appropriations; Senate Committee on Finance; Senate Committee on Homeland Security and Governmental Affairs; Subcommittee on Financial Services and General Government, Senate Committee on Appropriations; Subcommittee on Federal Financial Management, Government Information, Federal Services, and International Security, Senate Committee on Homeland Security and Governmental Affairs; House Committee on Appropriations; House Committee on Ways and Means; House Committee on Oversight and Government Reform; Subcommittee on Financial Services and General Government, House Committee on Appropriations; and Subcommittee on Government Management, Organization, and Procurement, House Committee on Oversight and Government Reform. We are also sending copies of this report to the Chairman and Vice Chairman of the Joint Committee on Taxation, the Commissioner of Internal Revenue, the Director of the Office of Management and Budget (OMB), the Chairman of the IRS Oversight Board, and other interested parties. The report is available at no charge on GAO's Web site at http://www.gao.gov.

If you have any questions concerning this report, please contact me at (202) 512-3406 or sebastians@gao.gov. Contact points for our Offices of Congressional Relations and Public Affairs may be found on the last page of this report.

Sincerely yours,

Steven J. Abuilin

Steven J. Sebastian Director Financial Management and Assurance



United States Government Accountability Office Washington, DC 20548

To the Commissioner of Internal Revenue

In accordance with the Chief Financial Officers (CFO) Act of 1990,¹ we are responsible for conducting audits of the financial statements of the Internal Revenue Service (IRS). The financial statements report the assets, liabilities, net position, net costs, changes in net position, budgetary resources, and custodial activity related to IRS's administration of its responsibilities for implementing federal tax legislation. The financial statements do not include an estimate of the amount of taxes that are owed the federal government but have not been paid by taxpayers, often referred to as the tax gap,² nor do they include information on tax expenditures.³

In our audits of IRS's fiscal years 2009 and 2008 financial statements, we found

- the financial statements are presented fairly, in all material respects, in conformity with U.S. generally accepted accounting principles;
- IRS's internal control over financial reporting was not effective as of September 30, 2009;
- IRS did not comply with one of the legal provisions we tested; and
- IRS's financial management systems were not in substantial compliance with the requirements of the Federal Financial Management Improvement Act of 1996 (FFMIA)⁴ as of September 30, 2009.

³Tax expenditures are revenue losses—the amount of revenue that the government forgoes—resulting from federal tax law provisions that (1) allow a special exclusion, exemption, or deduction from gross income, or (2) provide a special credit, preferential rate, or deferred tax liability. Under U.S. generally accepted accounting principles, tax expenditure amounts are not required to be disclosed as part of federal agencies' financial statements, but certain information on tax expenditures can be included as other accompanying information to the financial statements.

⁴Pub. L. No. 104-208, div. A, § 101(f), title VIII, 110 Stat. 3009, 3009-389 (Sept. 30, 1996).

¹See the CFO Act of 1990, Pub. L. No. 101-576, 104 Stat. 2838 (Nov. 15, 1990), *codified in relevant part, as amended, at* 31 U.S.C. § 3521(g). Under the authority of 31 U.S.C. § 3515, the Office of management and Budget requires IRS to issue separate annual audited financial statements.

²IRS includes an estimate of the tax gap in the other accompanying information to the financial statements. This estimate is based on a study conducted to measure the compliance rate of individual filers based on an examination of a statistical sample of tax returns filed for tax year 2001.

In its role as the nation's tax collector, IRS has a demanding responsibility in collecting taxes, processing tax returns, and enforcing the nation's tax laws. IRS is a large and complex organization, posing unique operational and financial management challenges for its management. IRS employs over 100,000 people in its Washington, D.C., headquarters and over 700 offices in all states and territories and some U.S. embassies and consulates. In fiscal years 2009 and 2008, IRS collected about \$2.3 trillion and \$2.7 trillion, respectively, in tax payments, processed hundreds of millions of tax and information returns, and paid about \$438 billion and \$426 billion, respectively, in refunds to taxpayers.

In fiscal year 2009, for the 10th consecutive year, IRS was able to produce financial statements covering its tax administration and nontax administrative activities that are fairly stated in all material respects. IRS also continued to make progress in modernizing its financial management capabilities and in addressing its financial management challenges.

In our November 2008 report on the results of our audit of IRS's fiscal years 2008 and 2007 financial statements,⁵ we reported a material weakness⁶ in IRS's internal control over financial reporting. Specifically, we reported that IRS (1) did not have an adequate general ledger system for tax-related transactions and (2) was unable to readily determine the costs of its discrete activities and programs. In fiscal year 2008, we also reported a significant deficiency⁷ in IRS's internal control over tax revenue and refunds. In particular, we reported that IRS did not have cost-benefit (return-on-investment) information on its programs and activities or the structures and processes to provide such key financial management data to IRS managers. During fiscal year 2009, IRS (1) substantially completed developing traceability of its revenue and refund transactions from its general ledger to supporting detailed transaction information⁸ and (2)

⁵GAO, Financial Audit: IRS's Fiscal Years 2008 and 2007 Financial Statements, GAO-09-119 (Washington, D.C.: Nov. 10, 2008).

^bA material weakness is a deficiency, or a combination of deficiencies, in internal control such that there is a reasonable possibility that a material misstatement of the entity's financial statements will not be prevented, or detected and corrected on a timely basis.

⁷A significant deficiency is a deficiency, or a combination of deficiencies, in internal control that is less severe than a material weakness, yet important enough to merit attention by those charged with governance.

⁸IRS continues to face difficulty with the traceability of certain transactions related to unpaid tax assessments, which we discuss in the section of this report on the material weakness in internal control over unpaid assessments.

continued to develop its cost accounting capabilities. IRS also developed (1) full cost information on numerous additional IRS programs and activities, (2) measures of the cost-benefit on the enforcement programs for which it developed full cost information, and (3) a plan to standardize the use of cost information agencywide. IRS made sufficient progress during fiscal year 2009 in addressing the outstanding internal control deficiencies over financial reporting and over tax revenue and refunds such that we no longer consider the remaining issues in those areas to be reportable deficiencies in internal control.

However, during fiscal year 2009, IRS continued to have a material weakness in its internal control over unpaid assessments.⁹ This material weakness results from IRS control deficiencies concerning its (1) inability to rely on its core financial system and underlying subsidiary records to report taxes receivable, compliance assessments, and write-offs in accordance with federal accounting standards without significant compensating procedures,¹⁰ (2) lack of transaction traceability for the reported balance in taxes receivable that comprises nearly 80 percent of IRS's total assets as of September 30, 2009, and an effective transactionbased subledger for unpaid tax assessment transactions, and (3) inability to effectively prevent or timely detect and correct errors in taxpayer accounts. These internal control weaknesses are caused primarily by IRS's continued reliance on software applications that were not designed to provide the accurate, complete, and timely transaction-level financial information that management needs to make well-informed decisions, or to accumulate and report financial information in accordance with federal accounting standards. These problems are likely to continue to exist until these software applications are either significantly enhanced or replaced. Successfully addressing these issues is vital and is one of the goals of IRS's ongoing systems modernization effort.

⁹An unpaid assessment is a legally enforceable claim against a taxpayer and consists of taxes, penalties, and interest that have not been collected or abated (a reduction in a tax assessment).

¹⁰Federal accounting standards classify unpaid assessments into one of the following three categories for reporting purposes: federal taxes receivables, compliance assessments, and write-offs. Federal taxes receivable are taxes due from taxpayers for which IRS can support the existence of a receivable through taxpayer agreement or a favorable court ruling. Compliance assessments are assessments where neither the taxpayer nor the court has affirmed that the amounts are owed. Write-offs represent unpaid tax assessments for which IRS does not expect further collections because of factors such as the taxpayer's death, bankruptcy, or insolvency. Of these three classifications of unpaid tax assessments, only net federal taxes receivable are reported on the financial statements.

In addition, we consider the internal control deficiencies that IRS experienced in fiscal year 2009 and in previous years in its management of information systems security to continue to be a material weakness in internal control. IRS made progress during fiscal year 2009 in addressing several of the information security weaknesses identified in our previous audits. Specifically, IRS (1) documented approved access privileges for its mainframe user groups, (2) implemented role-based access controls to reduce the number of users with special privileged access on the system supporting its administrative accounting system, and (3) changed vendorsupplied database accounts and passwords to avoid potential use by malicious users. Nevertheless, persistent, serious deficiencies in IRS's controls over information security remain uncorrected. Those deficiencies (1) render IRS unable to rely upon these controls to provide reasonable assurance that its financial statements are fairly stated in the absence of effective compensating procedures, (2) have serious adverse implications related to the reliability of other financial management information produced by IRS's systems, and (3) increase the risk that confidential IRS and taxpayer information will be compromised.

As IRS continues to increase the automation of accounting and reporting processes, the need for effective security over the data these systems process becomes increasingly more critical. Absent effective information security, confidential taxpayer records will remain at risk and both IRS's management and we, as IRS's auditors, will continue to be unable to rely on the automated controls built into these systems to assist in obtaining reasonable assurance that the reported balances generated by them are reliable. Opportunities for us to use the types of alternate audit procedures we have applied in the past to compensate for this condition, such as reviewing comparisons between automated systems and utilizing remaining hard-copy records, continue to diminish as IRS's modernization efforts progress. If IRS does not resolve its information security material weakness before these options disappear, it could have serious adverse implications for our ability to determine whether IRS's financial statements are fairly stated. In addition, as IRS continues to modernize its computer-based administrative processes, it will be important for IRS management to ensure that paperless transactions using electronic signatures are appropriately implemented. As part of the Office of Management and Budget's (OMB) implementation of the Government Paperwork Elimination Act, OMB procedures and guidance caution

agencies to carefully control access to electronic data associated with paperless transactions.¹¹

During fiscal year 2009, IRS continued to face significant financial management challenges in developing and instutionalizing the use of financial information to assist it in making operational decisions and measuring the effectiveness of its programs. The Federal Accounting Standards Advisory Board's (FASAB) Statement of Federal Financial Accounting Concepts No. 1, *Objectives of Federal Financial Reporting*,¹² in its discussion of financial reporting concepts, notes that federal financial data should provide accountability and decision-useful information on the costs of various programs and the outputs and outcomes achieved, and it should provide data for evaluating service efforts, costs, and accomplishments. A key objective of the CFO Act is for agencies to routinely provide and ensure the use of appropriate financial management information needed to evaluate program effectiveness, make fully informed operational decisions, and ensure accountability.

In fiscal year 2009, the financial information available to IRS's program managers and reported externally in its Management Discussion and Analysis (MD&A) did not fully meet these objectives. IRS had not yet fully integrated the use of cost-based (and when appropriate, revenue-based) performance information into its routine management and decision-making processes or in its externally reported performance metrics. Specifically, IRS had not (1) developed full cost¹³ information on the range of IRS programs and activities that could provide important resource allocation—related information; (2) completed the process of institutionalizing the use of its cost accounting policy; and (3) developed cost-based (and when appropriate, revenue-based) performance metrics for its programs and activities. These limitations inhibit IRS's ability to more fully assess and monitor the relative merits of its various programs,

¹¹See Government Paperwork Elimination Act, Pub. L. No. 105-277, div. C, tit. XVII, 112 Stat. 2681, 2681-749 (Oct. 21, 1998) (codified at 44 U.S.C. § 3504); see also 65 Fed. Reg. 25,508 (May 2, 2000), and OMB procedures and guidance to implement the Government Paperwork Elimination Act.

¹²FASAB Statement of Federal Financial Accounting Concept 1: *Objectives of Federal Financial Reporting*, version 7 (Washington, D.C.: June 30, 2008).

¹³The "full cost" of a program or activity includes all the direct costs, including personnel time charges, and indirect costs, such as the allocation of overhead costs, that are applicable to the program or activity.

especially its enforcement programs and new initiatives, and to consider alternatives and adjust its strategies as needed.

	We acknowledge that IRS may face significant challenges in developing such data, especially cost-benefit (return-on-investment) performance metrics. However, doing so would better position IRS to evaluate the effectiveness of its programs and work activities, optimize the allocation of resources among them, provide better information with which to defend its budgets, and evaluate alternative strategies. To date, IRS's CFO officials have provided significant leadership in developing and promoting the awareness of these challenges throughout IRS. Continued visible support and leadership from those officials as well as the involvement of IRS's business operating division executives and other officials remains essential.
	Although levels of electronic filing of tax and information returns have been steadily increasing, IRS also faces an ongoing management challenge due to the millions of hard-copy tax returns it continues to receive and process each year, along with hundreds of billions of dollars in associated taxpayer payments received. As long as IRS continues to receive such large volumes of hard-copy taxpayer payments and supporting data, there will continue to be a significant risk to the government and taxpayers alike that loss of receipts or inappropriate disclosure or compromise of taxpayer information may occur during this process. Safeguarding these taxpayer receipts and associated taxpayer information to prevent such events are among IRS's most important and demanding responsibilities, and congressional and taxpayer expectations in this regard are justifiably high. Thus, it is critical that IRS maintain effective internal control to mitigate this risk, including ongoing monitoring of key internal controls to verify that they do not deteriorate over time.
Opinion on IRS's Financial Statements	IRS's financial statements including the accompanying notes present fairly, in all material respects, in conformity with U.S. generally accepted accounting principles, IRS's assets, liabilities, and net position as of September 30, 2009 and 2008; and its net costs; changes in net position; budgetary resources; and custodial activity for the fiscal years then ended.
	However, misstatements may nevertheless occur in other financial information reported by IRS and not be detected as a result of the internal control deficiencies described in this report.

	IRS's financial statements include tax revenues collected during the fiscal year as well as the total unpaid taxes for which IRS and the taxpayers or courts agree on the amounts owed. Cumulative unpaid tax assessments for which there is no future collection potential or for which there is no agreement on the amounts owed are not reported in the financial statements. Rather, they are reported as write-offs and compliance assessments, respectively, in required supplemental information to IRS's financial statements. Also, in conformity with U.S. generally accepted accounting principles, to the extent that taxes owed in accordance with the nation's tax laws are not reported by taxpayers and are not identified through IRS's various enforcement programs, they are not reported in the financial statements. Additionally, in conformity with U.S. generally accepted accounting principles, tax expenditures, which represent the amount of revenue the government forgoes resulting from federal tax law provisions that (1) allow a special exclusion, exemption, or deduction from gross income, or (2) provide a special credit, preferential rate, or deferred tax liability, are not reported in the financial statements but rather are presented as other accompanying information.
Opinion on Internal Control	Because of the two material weaknesses in internal control discussed below, IRS did not maintain, in all material respects, effective internal control over financial reporting as of September 30, 2009, and thus did not provide reasonable assurance that losses and misstatements would be prevented or detected and corrected on a timely basis. Our opinion is based on criteria established under 31 U.S.C. sec. 3512 (c), (d), commonly known as the Federal Managers' Financial Integrity Act of 1982 (FMFIA). Despite its material weaknesses in internal control and its systems
	deficiencies, IRS was able to prepare financial statements that were fairly stated in all material respects for fiscal years 2009 and 2008. Nonetheless, IRS continues to face the following key issues that represent material weaknesses in internal control:
	• Weaknesses in internal control over unpaid tax assessments, resulting in IRS's inability to properly manage unpaid tax assessments and rendering IRS unable to rely on its core financial management system for tax-related transactions and its underlying subsidiary records to report taxes receivable, compliance assessments, or write-offs in accordance with federal accounting standards. These issues also lead to increased taxpayer burden.

• Weaknesses in internal control over information security, resulting in IRS's inability to rely on the controls embedded in its automated financial management systems to provide reasonable assurance that (1) the financial statements are fairly stated in accordance with U.S. generally accepted accounting principles, (2) financial information management relies on to support day-to-day decision-making is current, complete, and accurate, and (3) proprietary information processed by these automated systems is appropriately safeguarded. These issues increase the risk of unauthorized individuals accessing, altering, or abusing proprietary IRS programs and electronic data and taxpayer information.

These material weaknesses in internal control may adversely affect any decision by IRS's management that is based, in whole or in part, on information that is inaccurate because of these deficiencies. In addition, unaudited financial information reported by IRS, including budget information, may also contain misstatements resulting from these deficiencies. The issues constituting these material weaknesses were encompassed in the material weaknesses reported by IRS in (1) its fiscal year 2009 FMFIA assurance statement to the Department of the Treasury, and (2) Management's Report on Internal Control over Financial Reporting. We considered the material weaknesses identified above in determining the nature, timing, and extent of our audit procedures on IRS's fiscal years 2009 and 2008 financial statements. We caution that misstatements may occur and not be detected by our tests and that such testing may not be sufficient for other purposes.

We have reported on these material weaknesses in prior audits and have provided IRS recommendations to address these and other less-significant issues.¹⁴ As of the date of this report, 136 recommendations were still open, of which 12 relate to the material weakness in internal control over unpaid assessments and 74 relate to the material weakness in internal control over information security. IRS continues to make strides in resolving these matters. We will follow up in future audits to monitor IRS's progress in implementing these recommendations. For more details on the material weaknesses, see appendix I.

We also identified other deficiencies in IRS's system of internal control that we do not consider to be material weaknesses or significant

¹⁴GAO, Internal Revenue Service: Status of GAO Financial Audit and Related Financial Management Report Recommendations, GAO-09-514 (Washington, D.C.: June 25, 2009).

	deficiencies. We have communicated these matters to management informally and, as appropriate, will be reporting them to IRS separately.
Compliance with Laws and Regulations	Our tests of IRS's compliance with selected provisions of laws and regulations for fiscal year 2009 disclosed one area of noncompliance that is reportable under U.S. generally accepted government auditing standards. This area relates to IRS not releasing federal tax liens against taxpayers' property on time. ¹⁵ (For more details on this issue, see app. I.) Except as noted above, our tests for compliance with laws and regulations disclosed no other instances of noncompliance that would be reportable under U.S. generally accepted government auditing standards. However, the objective of our audit was not to provide an opinion on overall compliance with laws and regulations. Accordingly, we do not express such an opinion.
Systems' Compliance with FFMIA Requirements	We found that IRS's financial management systems did not substantially comply with the three requirements of the Federal Financial Management Improvement Act of 1996 (FFMIA) as of September 30, 2009. ¹⁶ Specifically, IRS's financial management systems did not substantially comply with <i>Federal Financial Management System Requirements</i> (FFMSR), federal accounting standards (U.S. generally accepted accounting principles), and the U.S. Government Standard General Ledger (SGL) at the transaction level. Our conclusion is based on criteria established under FFMIA for federal financial management systems, U.S. generally accepted accounting principles, and the SGL.
	The issues resulting in IRS's systems' lack of substantial compliance with the FFMIA requirements relate to the material weaknesses discussed above, and were reflected in the material weaknesses reported by IRS in (1) its fiscal year 2009 FMFIA assurance statement to Department of the Treasury and (2) Management's Report on Internal Control over Financial Reporting. IRS's FFMIA remediation plan details its planned corrective actions for the weaknesses that render its financial management systems

 $^{^{15}}$ Tax law requires IRS to release a federal tax lien within 30 days after the date the tax liability is satisfied or has become legally unenforceable, or the Secretary of the Treasury has accepted a bond for the assessed tax. 26 U.S.C. § 6325(a).

¹⁶Pub. L. No. 104-208, div. A, § 101(f), title VIII, 110 Stat. 3009, 3009-389 (Sept. 30, 1996).

	noncompliant with the requirements of FFMIA. For more details on these issues, see appendix I.
Consistency of Other Information	IRS's MD&A and other required supplementary and other accompanying information contain a wide range of information, some of which is not directly related to the financial statements. We did not audit and do not express an opinion on this information. However, we compared this information for consistency with the financial statements and discussed the methods of measurement and presentation with IRS officials. On the basis of this limited work, we found no material inconsistencies with the financial statements, U.S. generally accepted accounting principles, and OMB Circular No. A-136, <i>Financial Reporting Requirements</i> .
Objectives, Scope, and Methodology	Management is responsible for (1) preparing the financial statements in conformity with U.S. generally accepted accounting principles, (2) establishing and maintaining effective internal control over financial reporting and evaluating its effectiveness, (3) ensuring that IRS's financial management systems substantially comply with FFMIA requirements, and (4) complying with applicable laws and regulations. Management evaluated the effectiveness of IRS's internal control over financial reporting as of September 30, 2009, based on the criteria established under FMFIA. IRS management provided an assertion concerning the effectiveness of its internal control over financial reporting (see app. II). We are responsible for planning and performing the audit to obtain reasonable assurance and provide our opinion about whether (1) the IRS's financial statements are presented fairly, in all material respects, in conformity with U.S. generally accepted accounting principles, (2) IRS management maintained, in all material respects, effective internal control over financial requirements. We are also responsible for (1) testing compliance with selected provisions of laws and regulations that have a direct and material effect on the financial statements, and (2) performing limited procedures
	with respect to certain other information accompanying the financial statements. In order to fulfill these responsibilities, we
	 examined, on a test basis, evidence supporting the amounts and disclosures in the financial statements. This included selecting

statistical samples of unpaid assessments, revenue, refunds, payroll and nonpayroll expenses, property and equipment, and undelivered order transactions. These statistical samples were selected primarily to determine the validity of balances and activities reported in IRS's financial statements. We projected any errors in dollar amounts to the population of transactions from which they were selected. In testing some of these samples, certain attributes were identified that indicated deficiencies in the design or operation of internal control. These attributes, where applicable, were statistically projected to the appropriate populations;

- assessed the accounting principles used and significant estimates made by management;
- evaluated the overall presentation of the financial statements;
- obtained an understanding of IRS and its operations, including its internal control over financial reporting;
- considered IRS's process for evaluating and reporting on (1) internal control over financial reporting based on criteria established under FMFIA, and (2) financial management systems under FFMIA;
- assessed the risk of (1) material misstatement in the financial statements and (2) material weakness in internal control over financial reporting;
- tested relevant internal control over financial reporting;
- evaluated the design and operating effectiveness of internal control over financial reporting based on the assessed risk;
- tested compliance with selected provisions of the following laws and regulations: Internal Revenue Code; Antideficiency Act, as amended; Purpose Statute; Prompt Payment Act; Pay and Allowance System for Civilian Employees; Federal Employees' Retirement System Act of 1986, as amended; Social Security Act of 1935, as amended; Federal Employees Health Benefits Act of 1959, as amended; Continuing Appropriations Resolution, 2009, as amended; Department of the Treasury Appropriations Act, 2009; and American Recovery and Reinvestment Act of 2009;
- tested whether IRS's financial management systems substantially complied with the three FFMIA requirements; and

•	performed such other procedures as we considered necessary in the
	circumstances.

An entity's internal control over financial reporting is a process affected by those charged with governance, management, and other personnel, the objectives of which are to provide reasonable assurance that (1) transactions are properly recorded, processed, and summarized to permit the preparation of financial statements in accordance with U.S. generally accepted accounting principles, and assets are safeguarded against loss from unauthorized acquisition, use, or disposition; and (2) transactions are executed in accordance with the laws governing the use of budget authority and other laws and regulations that could have a direct and material effect on the financial statements.

We did not evaluate all internal control relevant to operating objectives as broadly established under FMFIA, such as controls relevant to preparing statistical reports and ensuring efficient operations. We limited our internal control testing to testing controls over financial reporting. Because of inherent limitations in internal control, internal control may not prevent or detect and correct misstatements due to error or fraud, losses, or noncompliance. We also caution that projecting any evaluation of effectiveness to future periods is subject to the risk that controls may become inadequate because of changes in conditions, or that the degree of compliance with policies or procedures may deteriorate.

We did not test compliance with all laws and regulations applicable to IRS. We limited our tests of compliance to those laws and regulations that have a direct and material effect on the financial statements for the fiscal year ended September 30, 2009. We caution that noncompliance may occur and not be detected by these tests and that such testing may not be sufficient for other purposes. Also, our work on FFMIA would not necessarily disclose all instances of noncompliance with FFMIA requirements.

We performed our audit in accordance with U.S. generally accepted government auditing standards. We believe our audit provides a reasonable basis for our opinions and other conclusions.

Agency Comments and Our Evaluation In responding to this report, IRS stated that it is dedicated to continuing to improve its financial management and noted several recent significant accomplishments in addressing related challenges. IRS reported that in fiscal year 2009 it (1) conducted A-123 activities by testing transaction

processes material to the Department of the Treasury's Consolidated Financial Statements, which included 16 administrative processes related to \$12 billion in administrative transactions and 3 custodial tax processes related to \$2.3 trillion in tax revenues; (2) established the CDDB as the subsidiary ledger to IRACS for revenue and refunds, which provided traceability for 98 percent of all revenue receipts to the detailed taxpayer transactions; (3) enhanced its financial management structure and processes to provide key management data on costs and enforcement tax revenue by publishing an IRS-wide Cost Accounting Manual and developing a plan to standardize the use of cost measures, and (4) ensured the continuity and resiliency of critical business processing systems by completing the development of disaster recovery plans for all general support systems.

IRS also stated that information security continues to be a priority, and noted that it had increased the security of IRACS, IFS, and the Treasury Information Executive Repository environment, by limiting access to a reduced number of authorized staff. Additionally, IRS stated it instituted role-based access in financial management systems and implemented controls to enforce the use of strong passwords in accordance with the Internal Revenue Manual. Finally, IRS recognized that challenges remain, but noted that it has a solid management team dedicated to promoting the highest standard of financial management and to continuing to increase the focus on information security and internal controls while improving financial reporting. The complete text of IRS's response is included in appendix III.

Sincerely yours,

even J. Abartin

Steven J. Sebastian Director Financial Management and Assurance

November 5, 2009

Management Discussion and Analysis



The Internal Revenue Service FY 2009 Management Discussion and Analysis

ATA GLANCE

Douglas Shulman became the 47th Commissioner of Internal Revenue on March 24, 2008. He presides over the nation's tax administration system, which annually collects over \$2.345 trillion in tax revenue that funds most government operations and public services.

History

The IRS is one of the oldest bureaus in the United States Government. Article 1, Section 8 of the Constitution gave the Federal Government the power to "lay and collect Taxes, Duties, Imposts and Excises, to pay the Debts and provide for the common Defence and general Welfare of the United States..." In 1862, President Lincoln and the Congress established the Bureau of Internal Revenue's name tax. In 1953, the Bureau of Internal Revenue's name was changed to the Internal Revenue Service (IRS).

Vision

Funding America's future by strengthening our system of voluntary tax compliance.

Mission

Provide America's taxpayers top-quality service by helping them understand and meet their tax responsibilities and enforce the law with integrity and fairness to all.

Organization

The IRS organizational structure (Appendix A) closely resembles the private sector model of organizing around customers with similar needs. The scope of IRS operations includes collection of individual and corporate taxes, examination of returns, taxpayer assistance, as well as oversight of tax-exempt organizations and the Earned Income Tax Credit program, the nation's largest federally administered means-tested benefits program.

Operating Divisions

- Wage and Investment
- Small Business and Self-Employed
- Large and Mid-Size Business

• Tax-Exempt and Government Entities

Employees

The IRS employs over 100,000 employees.

Location

The IRS is headquartered in Washington, DC. The IRS also has employees located at over 700 offices in all states and territories and some U.S. embassies and consulates.

IRS FY 2009 Statistics	
Total Revenue Collected	\$2.345 trillion
Total Enforcement Revenue Collected	\$48.9 billion
Total Refunds	\$438 billion
Number of Hits on IRS.gov	1.7 billion
Number of Downloads from IRS.gov	191 million
Number of Returns Filed	236 million
"Where's My Refund?" Usage	54 million
Number of Taxpayers Assisted	74 million
Number of Returns Filed Electronically	106 million

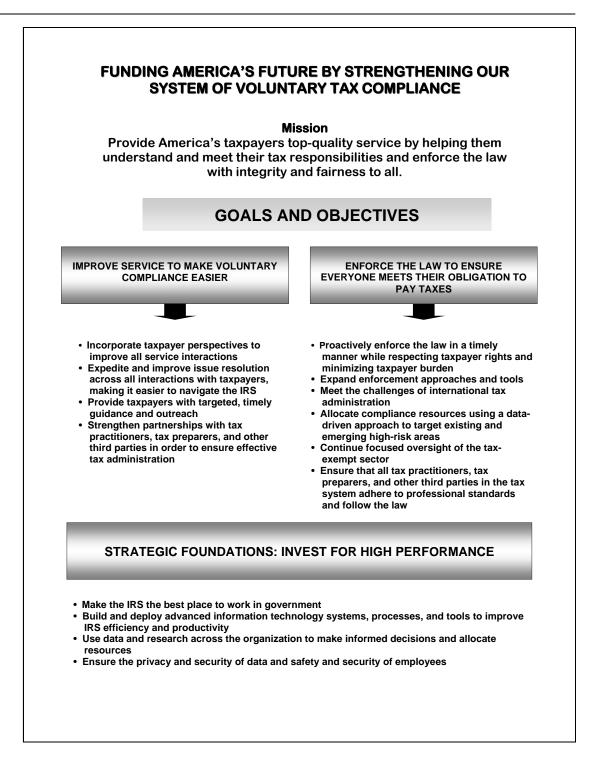
Financial Resources

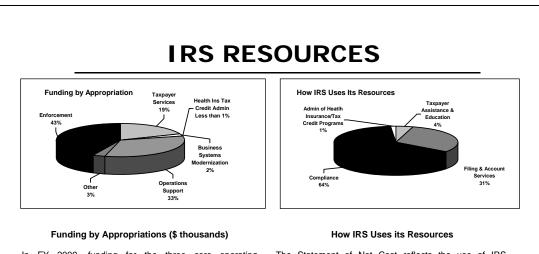
The IRS FY 2009 budget was \$11.52 billion in direct appropriations, supplemented by \$175.7 million in user fee revenue and \$152.5 million in reimbursable resources for a total operating level of \$11.9 billion. The IRS also received \$80 million in FY 2009 supplemental funding to execute the expanded Health Coverage Tax Credit (HCTC).

Internet

The IRS provides tax information, taxpayer services, forms, and publications at www.IRS.gov.

"Taxes are the price we pay for living in a civilized society" US Supreme Court Justice Oliver Wendell Holmes





In FY 2009, funding for the three core operating appropriations was allocated as follows:

- Taxpayer Services [\$2,293,000] funds processing tax returns and related documents, and assistance for taxpayers in filing returns and paying taxes due.
- Enforcement [\$5,117,267] funds examination of tax returns, collection of balances, the administrative and judicial settlement of taxpayer appeals of examination findings, as well as providing resources for strengthened enforcement to reduce invalid claims and erroneous fillings associated with the Earned Income Tax Credit (EITC) program.
- Operations Support [\$3,876,011] funds administrative services, policy management and IRSwide support. The appropriation also funds staffing, equipment, and related costs to manage, maintain, and operate critical information systems that support tax administration.

In addition to the core appropriations, the IRS has the following appropriations:

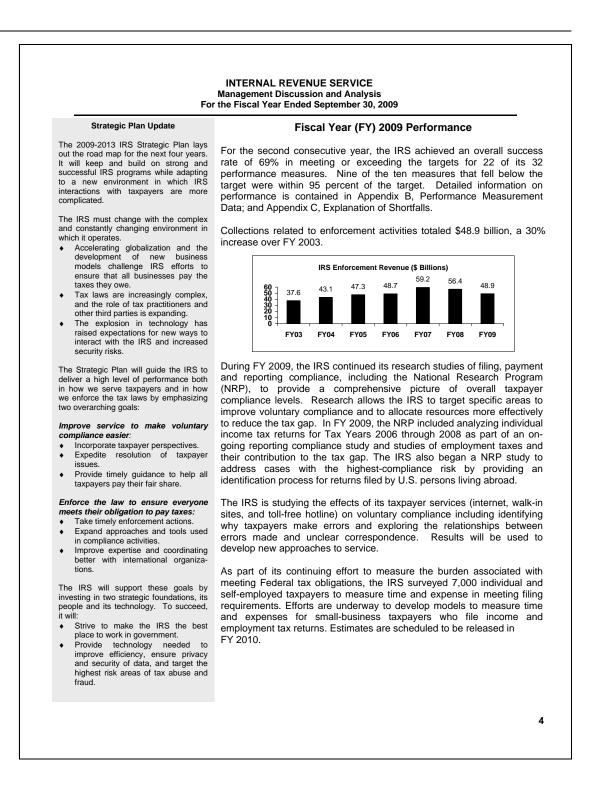
- Business Systems Modernization [\$229,914] funds capital asset acquisitions of information technology systems to modernize key tax administration systems.
- Health Insurance Tax Credit Administration [\$15,406] funds the administration of the Health Coverage Tax Credit (HCTC). The IRS also received a one-time \$80 million supplemental appropriation to expand the participants covered under this program as mandated by the American Recovery and Reinvestment Act (ARRA) of 2009.
- Other: Mandatory Appropriation (Special Funds): User Fees [\$175,700] are receipts from payment for services provided and reimbursable agreements [\$152,490].

The Statement of Net Cost reflects the use of IRS resources in conducting its major programs. The IRS uses a cost allocation methodology to assign support and overhead costs to each program described below. The Statement of Net Cost reports the full cost of these programs in accordance with the Statement of Federal Financial Accounting Standards No. 4, "Managerial Cost Accounting."

- Taxpayer Assistance and Education activities include taxpayer education and outreach, tax publication issuance and distribution.
- Filing and Account Services activities include filing tax returns, maintaining customer accounts, and processing taxpayer information.
- Compliance activities include pre-filing agreements, document matching, examination, collection, and criminal investigation activities.
- Administration of Health Insurance/Tax Credit
 Programs includes costs for Earned Income Tax
 Credit (EITC) and HCTC program activities.

The following table shows FY 2009 and 2008 data on the use of IRS resources by major programs:

Use of Resource	s (\$ thousands)
Program	FY 2009	FY 2008
Taxpayer Assistance and	\$555,735	\$622,852
Education		
Filing and Account Services	\$3,950,070	\$3,601,581
Compliance	\$8,174,550	\$8,136,464
Administration of Health	\$189,685	\$184,344
Insurance/Tax Credit		
Programs		

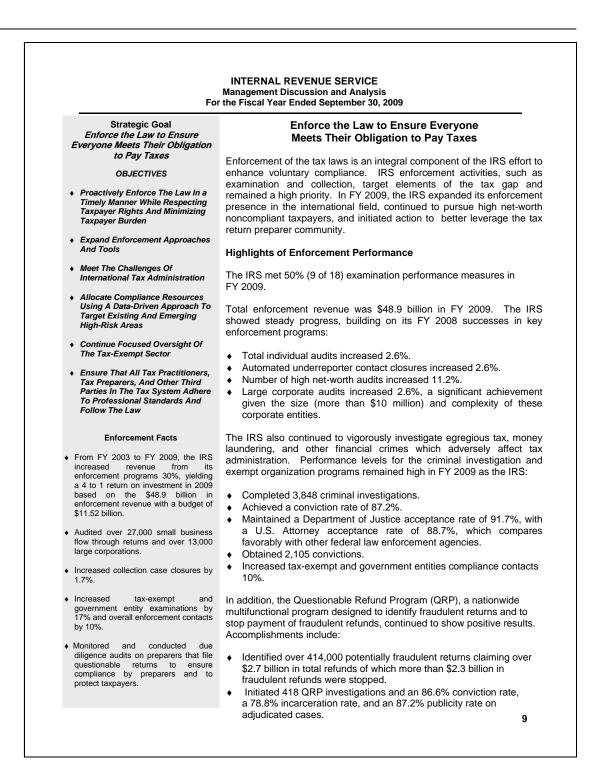


American Recovery and Reinvestment Act (ARRA) of 2009 The ARRA was signed into law on February 17, 2009. The bill was intended to create and save jobs, jumpstart the economy, and build the foundation for long term economic growth.	American Recovery and Reinvestment Act of 2009 (ARRA) Upon enactment of ARRA the IRS initiated work on the tax-related
ARRA includes federal tax credits and expansion of unemployment benefits that are being implemented by the IRS. Additionally, the President called on Federal agencies, including the IRS, to ensure that recovery funds are used for authorized purposes and every step is taken to prevent instances of fraud, waste, error and abuse. Therefore, every taxpayer dollar spent on the economic recovery is subject to unprecedented levels of transparency and accountability. In FY 2009, to meet these stringent accountability requirements, the IRS developed a process to assess and mitigate risk to timely implement each provision. The process includes completion of a risk assessment for each provision that follows a systematic and disciplined approach to identify, assess and manage risks to avoid negative consequences as the provisions are implemented. Once risks have been identified, risk mitigation plans are established that include steps necessary to prevent erroneous payments from being made and also to identify any attempts to commit fraud. Some of the most common steps included in the IRS mitigation plan are:	 provisions to ensure timely implementation, including: Planning before and after passage of the Act to expedite implementation of immediate and retroactive provisions. Establishing comprehensive plans to ensure all Act provisions are timely implemented. Completion of several revised and new products released 3 days after the bill signing, including: New Wage Withholding and Advanced Earned Income Credin Payment Tables and update to the withholding calculato available on IRS.gov First-Time Homebuyer Claim Form Employer's Quarterly Federal Tax Return Net Operating Loss publications Developing new publications to explain the tax provisions to individual and business filers. Informing taxpayers of the tax credits they may be entitled to through multiple communication channels including press releases television commercials, and updated information on the IRS.gov website. For the first time, the IRS launched a YouTube video site and an ITunes podcast site to provide information on ARRA, tax tips, and how-to videos.
 Developing controls to identify questionable claims for tax credits. Developing new forms for eligible taxpayers to calculate and claim tax credits that require proof of eligibility. Performing examinations of returns to ensure the credits are being claimed legitimately. Developing screening tools to be used during return processing that are designed to systemically reject claims for credits if all validation tests are not met. 	 and Schedule L to help taxpayers complete their 2009 standard deduction based on certain state and local real estate taxes, ne disaster losses, and qualified motor vehicle taxes. Developing updated information and educational materials detailing changes to the Health Coverage Tax Credit to be distributed to taxpayers through IRS partners and stakeholders.

For	INTERNAL REVENUE SERVICE Management Discussion and Analysis the Fiscal Year Ended September 30, 2009
Strategic Goal	Improve Service to Make Voluntary Compliance Easier
Improve Service to Make Voluntary Compliance Easier	Helping townships understand their toy reportion and powerst
OBJECTIVES	Helping taxpayers understand their tax reporting and payment obligations is the foundation of taxpayer compliance. In FY 2009, the IRS met or exceeded 100% (12 of 12) of the Taxpayer Service
 Incorporate Taxpayer Perspectives To Improve All Service Interactions. 	performance targets.
Expedite And Improve Issue Resolution Across All Interactions With Taxpayers, Making It Easier To Navigate The IRS.	In FY 2009, the IRS offered new and revised products including notices, forms, schedules and publications to improve return filing and to increase the number of taxpayers using electronic filing. The number and use of volunteers to assist taxpayers in meeting filing
 Provide Taxpayers With Targeted, Timely Guidance And Outreach. 	requirements increased as did the geographic locations. Communication with external stakeholder organizations including tax return preparers improved as more national and local events were held
 Strengthen Partnerships With Tax Practitioners, Tax Preparers, And Other Third Parties In Order To Ensure 	to share information on tax law changes and to solicit comments on tax issues affecting taxpayer groups.
Effective Tax Administration.	Highlights of the 2009 Filing Season
Taxpayer Service Facts	The IRS delivered a successful 2009 filing season, rising to challenges
The IRS improved services through automation, outreach and education of axpayers. In FY 2009, taxpayers continued o use the IRS website, IRS.gov, in record numbers to get current information.	posed by the residual effects of the 2008 Economic Stimulus Payment program and the implementation of the American Reinvestment and Recovery Act. Results of the 2009 filing season include:
Passage of the First-Time Homebuyer Credit and provisions of the American	 Processed 144.4 million individual returns and issued 111.4 million refunds totaling \$339.6 billion.
Reinvestment and Recovery Act as well as questions on Economic Stimulus Payments neant the IRS needed to provide real time	 Achieved a 70% telephone level of service while answering 39 million calls.
updated information to taxpayers as they iled their returns. Notable accomplish- nents include:	 Answered 29 million automated calls. Correctly responded to 92.9% of tax law questions and 94.9% of account questions.
 Provided free tax assistance, including the preparation of over 3.0 million tax returns, at the more than 12,100 	 Processed over 3.0 million Free File returns. Over 24 million people received approximately \$49 billion in Earned Income Tax Credit.
Volunteer Income Tax Assistance (VITA) and Tax Counseling for the Elderly (TCE) sites. Established 320 additional VITA sites to	 Processed over 385,000 First-Time Home Buyer Credit claims, including amended returns, for the credit totaling over \$2.88 billion.
provide face-to-face assistance to a larger population of taxpayers. In FY	Increased electronic filing over 2008:
2009, the IRS also served over 6.2 million taxpayers at its 401 TACs. Launched Spanish versions of the Free File Program, an interactive Spanish	 Individual returns electronically filed surpassed 65.9% with the total number of individual returns filed electronically reaching 95 million, up from 57.6%.
application for "How much was my Stimulus Payment?", and a Spanish Tax Practitioner Tool Kit.	 Business returns electronically filed reached 22.8%, an increase of 1.5 million.
• Developed a Recovery Rebate Credit Calculator to help taxpayers who did not	• Home-computer filing increased to 32.2 million returns, a 19% increase over 2008.
receive a stimulus payment in 2008 determine if they were eligible for the credit, and if so, how much they could	• Tax professional use of e-file increased to 63.2 million returns.
claim. Over 650,000 taxpayers used the calculator.	In FY 2009, taxpayers used the IRS website, IRS.gov, to view current information. The expansion of on-line information, described in the

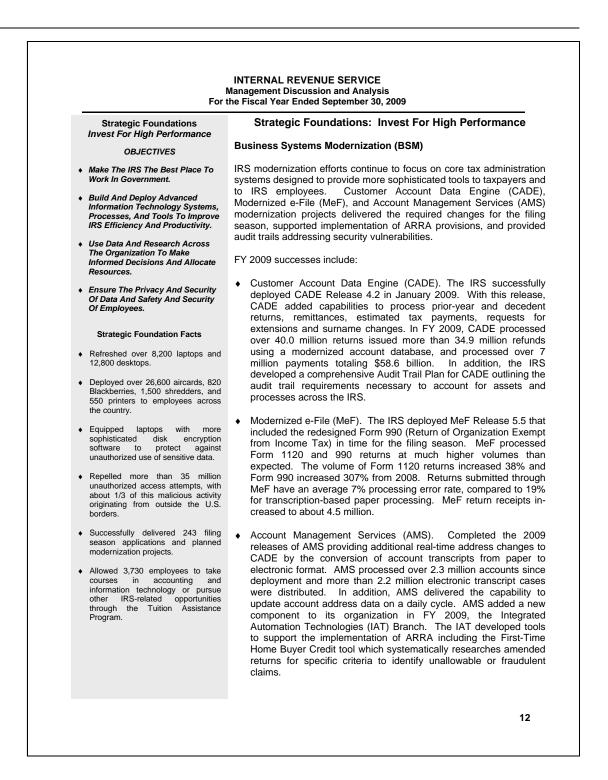
	INTERNAL REVENUE SERVICE Management Discussion and Analysis For the Fiscal Year Ended September 30, 2009	
Taxpayer Communications	taxpayers. For example:	
Each year, the IRS sends more than 150 million notices to individual and business taxpayers. It is critical that correspondence provide clear and accurate information to help taxpayers understand and comply with the tax law. Notices and letters need to be easier for taxpayers to understand to help them navigate the tax system.	 Over 1.7 billion web pages were viewed. More than 54 million taxpayers used "Where's My Refund?," ar increase of 39%, and over 453,000 taxpayers used the Spanish version. Taxpayer Education and Outreach	
In FY 2009, the IRS Commissioner established a Taxpayer Commun- ications Taskgroup (TACT) to study and improve the clarity, accuracy and effectiveness of written communica- tions to taxpayers.	The IRS enhanced its outreach and educational services through partnerships with the public to increase understanding and compliance with the tax law. Free tax seminars were offered to groups of people sharing common tax interests on a variety of topics tailored to the members and included films, video tapes, and discussions of tax questions.	
The TACT consists of five workgroups each focused on a key aspect of improving taxpayer communications:	The IRS partners with organizations such as state taxing authorities and volunteer groups to serve taxpayer needs. Through its 6,468 VITA and 5,692 TCE sites, the IRS provided free tax assistance to	
Collection Notices Correspondence Reduction E-Notices Error Reduction Exam Notices	the elderly, disabled, and limited English proficient individuals and families. Over 82,000 volunteers located at these sites filed over 3.0 million returns. VITA grants were awarded to 111 organizations resulting in funding 2,700 sites across the nation preparing over 777,000 returns.	
Notable TACT accomplishments in FY 2009 included: • Reduced the number of inserts	Based on last year's demand and positive feedback, the IRS held the 2 nd annual "Super Saturday" event resulting in the largest one-day	
included with a balance due notice from 13 to 2, reducing paper and improving clarity and readability. This streamlining effort will eliminate	outreach service event in IRS history. Successes from Super Saturday include:	
more than 16 million pieces of paper per year and also reduce annual postage costs by over \$570,000.	 Assisted over 11,000 taxpayers with a variety of services including tax advice and return preparation. Answered over 33,000 calls and prepared over 53,000 returns for taxpayers needing assistance. 	
 Eliminated inserts in practitioner copies of notices, reducing paper by approximately 15 million pieces per year and reducing annual postage 	 Promoted and achieved approximately 200 media stories or Super Saturday. Used over 1,700 VITA sites across the country. 	
 costs by nearly \$350,000. Developed new prototypes for 40 notices (these notices comprise 70% of the total volume of all notices sent out) that are clear, concise and provide better compre- 	With many people facing additional financial difficulties, the IRS took several steps to work with taxpayers who owed delinquent taxes especially those who have filed in the past and were facing unusua hardships. These included:	
hension for taxpayers.	 Postponement of Collection Actions: The IRS suspended collection actions in certain hardship cases where taxpayers were unable to pay. 	
	 Lien Relief for Homeowners trying to Refinance or Sell: In ar effort to raise taxpayer awareness of the availability of the discharge and lien subordination process, IRS conducted various outreach efforts and sought feedback from the National Society o 	

INTERNAL REVENUE SERVICE Management Discussion and Analysis For the Fiscal Year Ended September 30, 2009		
 Seamless Taxpayer Experience One of the IRS goals is to strengthen contacts with taxpayers and tax preparers so that every interaction is positive and seamless. In FY 2009, the IRS continued efforts to solicit feedback from taxpayers and practitioners regarding the products and services it provides. In addition, the IRS is conducting research to determine the types of services the taxpayers seek from various options (internet, walk-in, or toll-free) and their preferences among these options. As a result of the Taxpayer Assistance Blueprint, the Seamless Taxpayer Experience Group (STEG) was created to serve as a catalyst between the IRS and taxpayers. Current efforts of the STEG include: Improving international access to IRS services by offering overseas taxpayers with the same or comparable access to services offered to taxpayers in the United States. Reducing amended return processing time to allow additional case types to be transferred to the Submission Processing function. Developing a new job aid to reduce delays in processing refund claims by reducing the number of cases erroneously referred to Examination. Coordinating creation of an international brochure that provides step-by-step navigation tips for using IRS.gov, contacting the IRS, and general tips on filing requirements for international access to all U.S. embassies and Consulate offices. 	 Accountants, the American Bar Association and the Nationa Associations of Enrolled Agents and Tax Professionals resulting in a 20.8% increase in lien discharge applications and a 5.3% increase in lien subordination. Added Flexibility for Missed Payments: Previously compliar taxpayers in current Installment Agreements in certain cases were allowed to skip payments or pay a reduced monthly paymer amount without automatic suspension of the Installment Agreement. Prevention of Offer in Compromise (OIC) Defaults: Taxpayer who were unable to meet the payment terms of an accepted Old received a letter outlining options to avoid default. Expedited Levy Releases: The IRS released levies in a expedited manner for taxpayers suffering financial hardships. Offering Installment Agreements: The IRS offered installmer agreements at the end of an audit to taxpayers having difficult paying their tax liability. The IRS continued to reach out to taxpayers eligible for the Earne Income Tax Credit (EITC) through a vigorous outreach strategy to increase participation that included: Conducting a 3rd annual EITC Awareness Day to promote th EITC that may be a critical financial lifeline to many taxpayers community coalitions and IRS partners across the nation marke the day with a series of local news conferences and new releases promoting this refundable tax credit for low-wag taxpayers. The organizations operated free tax preparation site for low and moderate-income individuals, seniors and other eligible taxpayers in every state. Increasing electronic filing of EITC returns by 8.2%. 	



INTERNAL REVENUE SERVICE Management Discussion and Analysis For the Fiscal Year Ended September 30, 2009	
International Tax Administration	Enforcement Accomplishments
 International compliance is a key challenge as reflected in the IRS strategic plan. The IRS along with the Joint International Tax Shelter Information Centre identified new focus areas to curb cross-border abusive transactions to supplement the work being done on tax shelter transactions. They include: Tax administration issues arising from the global economic environment and financial crisis. Use of off-shore arrangements to avoid tax. Arrangements used by high net-worth taxpayers to minimize their tax liabilities. Tax administration approaches and activities to improve transfer pricing compliance. The IRS developed an approach to provide assistance to international taxpayers to improve voluntary compliance. Actions taken in FY 2009 include: Updated a "one-stop" tax page on IRS.gov for the more than 7 million non-military Americans living outside the U.S. Created an "International Tax Gap Series" on IRS.gov to educate the public on a variety of international issues. Released a new form for non-resident entertainers and athletes who plan to work in the U.S. The form provide assistance to international issues. 	 In FY 2009, the IRS placed unprecedented focus on detecting an bringing to justice those who hide assets overseas to avoid paying tay Two new initiatives were implemented as alternative methods of workload selection for offshore cases. Offshore Private Banking Initiative – the largest bank in Switzerlan agreed to provide the names of 4,450 of their U.S. account holder and to pay \$780M fine, including \$380 million to the IRS. Anothe bank entered into a deferred prosecution agreement to forfeit \$34 million, the largest seizure in IRS history, in connection wit violations of the International Emergency Economic Powers Ac. The bank falsified outgoing U.S. wire transfers that involve countries/persons on the U.S. sanctions list. Over 7,500 people have filed "voluntary disclosure" application since the IRS announced the partial amnesty in March. Th deadline was extended through October 15 at the request of accountants and tax lawyers who were experiencing an influx of inquiries and needed more time to prepare formal application under the program. Offshore Merchant Account Initiative – a summons was issued to large processor of merchant accounts to identify U.S. businesses that deposit unreported business receipts from debit and credit car sales in accounts in banks domiciled in secrecy jurisdictions. The IRS established an Offshore Voluntary Disclosures/Penalt Framework for taxpayers to voluntarily disclose their offshore activities The framework provides taxpayers that will be used to further the IR understanding of how foreign accounts and foreign entities ar promoted to U.S. taxpayers as ways to avoid or evade tax. Provide data to be used in developing additional IRS strategies to inhibit promoters and facilitators from soliciting new clients. The initiatives are part of an overall IRS strategy to improve offshor compliance. The publicity surrounding the IRS surdeys with offshore accounts voluntarily onling forward to disclose information. This strateg
	launched a settlement initiative for both Lease In/Lease Out (LILO) an
	10

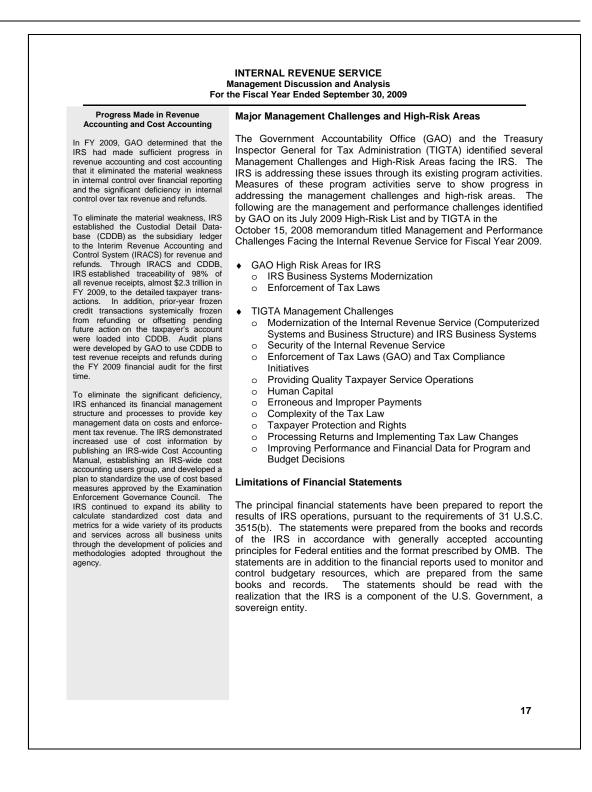
INTERNAL REVENUE SERVICE Management Discussion and Analysis For the Fiscal Year Ended September 30, 2009	
Ponzi Schemes In FY 2009, thousands of taxpayers were victimized by dozens of fraudulent investment schemes' including "Ponzi schemes" where the perpetrator of the fraud promises returns which turn out to be ficititious. In FY 2009, one such scheme affected a large and diverse pool of investors, some of whom are reported to have lost most of their life savings. These cases raise numerous tax and pension implications for the victims. To assist the affected taxpayers, the IRS issued guidance designed to provide "safe-harbor" procedures for taxpayers who sustained losses in investment arrangements that were determined to be calculate the timeframe and amount of the theft loss. Provides a uniform approach to calculate the timeframe damount of the taxpayers and the administrative burden on the IRS. Laleviates the compliance burden on taxpayers and the administrative burden on the IRS. The Furst-Time Homebuyer Credit (FTHBC) Schemes	Sale-in/Lease Out (SILO) transactions in FY 2009. These transactions involve complex leasing agreements in which some of the nation's largest corporations leased or purchased large assets such as rail systems, sewer systems and other large infrastructure mostly overseas, and immediately leased them back to the original owners. These arrangements allowed taxpayers to defer billions of dollars in tax liabilities for many years. In FY 2009, corporate entitie- who accepted the settlement offer had more than 80% of the total leases and dollars in dispute. The settlements required the corporations to concede billions of dollars in tax deferrals. The Compliance Assurance Process (CAP) identifies and resolver tax issues through open and transparent interaction between the IRS and large corporations. CAP participation has grown from 1 corporations in 2005 to 102 in 2009. The CAP program benefits both the IRS and the taxpayer by fostering compliance, reducing the time to process a return, and improving customer and employer satisfaction while maintaining a high level of quality. CAP involves some of the largest U.S. corporations. In FY 2009, the IRS developed a comprehensive set of potentia recommendations to ensure consistent standards for tax prepare qualifications, ethics and service. The recommendations were developed using information obtained from a large and diverse constituent community that included those licensed by state and federal authorities, unlicensed tax preparers, software vendors consumer groups and taxpayers. Over 450 taxpayers and tax professionals along with 600 IRS employees responded to the IRS request for comments to help better leverage the tax return prepare community with the twin goals of increasing taxpayer compliance and ensuring uniform and high ethical standards of conduct for ta
2009 increased this credit to \$8,000. Identified as a potential high risk area for fraudulent schemes, the IRS ident- ified over 160 schemes involving po- tentially false FTHBC claims and 115 criminal investigations initiated.	 preparers. The IRS continues to help pension plans, exempt organizations, and government entities comply with tax laws. In FY 2009, the IRS: Released the results of its nonprofit hospital study. The research presented demographics of nonprofit hospitals and their community benefit and executive compensation reporting and practices that can be used by Congress and others to revise community benefit and reasonable compensation standards. Created a new category of practitioner, "Enrolled Retirement Plat Agent" (ERPA). This new category allows practitioners who have administrative/financial information about a plan to have a limiter practice before the IRS under the safeguard of Circular 230. In addition, ERPAs provide valuable information to the IRS with respect to the administrative and financial issues affecting retirement plans.
	11



INTERNAL REVENUE SERVICE Management Discussion and Analysis For the Fiscal Year Ended September 30, 2009	
Workforce of Tomorrow	IT Security
The IRS Commissioner established a Workforce of Tomorrow (WOT) task force to address recruitment and retention issues so that the IRS has the necessary leadership and workforce to address future challenges.	The IRS collects a tremendous amount of sensitive information, ar protecting this information is vital to maintaining the public trust. Pub trust encourages voluntary compliance with the tax law and enables th IRS to conduct business effectively.
The IRS conducted research, developed solutions, and tested recommendations to produce a roadmap of initiatives to address the most significant workforce challenges.	The IRS takes the issue of Identity Theft very seriously. In FY 2009, preserve and enhance public confidence, the IRS advocated the protection and proper use of identity information by completing the following:
Highlights of the recommendations by the WOT task force included:	 Opened Identity Protection Specialized Units (IPSUs) and establishe a dedicated toll-free number to provide guidance and assistance taxpayers affected by identity theft. These units assist taxpayers we have experienced tax administration issues or problems as a result identity theft. In the first year, the IRS responded to 120,000 ca and opened nearly 34,000 cases for further action.
• Streaming the hiring process.	
• Revising all communications used in the hiring process.	
• Streamlining leadership competencies.	 Placed markers on more than 231,300 taxpayer accounts to a employees the account belongs to a substantiated identity th victim. The IRS also provided a portfolio of identity protect services for taxpayers, including letters to individuals triggered by account marker informing taxpayers that their personal informat was used by another individual to file a return or may have be compromised through phishing scams. In FY 2009, the IRS s nearly 79,600 letters.
• Launching a "One IRS" Community Events pilot across the nation.	
 Signing a Memorandum of Under- standing with NTEU to pilot the Ambassador Program pairing new hires with current employees. 	
 Implementing a single-sign-on initi- ative reducing the number of pass- words required for IRS systems. 	 Eliminated the use of Social Security Numbers (SSNs) on more th 8 million forms, notices, and letters. This is the first large-scale ef to eliminate and reduce the use of SSNs on taxpa correspondence. Over the next 2 to 5 years IRS will eliminate use of SSNs on more than 90 million notices and forms.
• Establishing a new centralized IRS Recruitment Office within the Human Capital Office.	
 Developing an attrition model to project attrition probabilities through 2020. The model estimates attrition by various organizational, demographic and work-related factors. 	The Office of Online Fraud Detection and Prevention (OFDP) prote the IRS and taxpayers from increasing and evolving online threa Through the OFDP, the IRS shut down 3,444 phishing Web sites in FY 2009 (1,578 domestic sites and 1,866 international sites), compar to 2,926 sites in 2008. The median shut down time was 2.35 hours domestic phishing sites and 6.85 hours for international. By monitori identifying, and mitigating fraudulent sites and phishing scams, OF helps to reduce the number of taxpayers who fall victim to online fra schemes.
 Developing consistent equipment profiles for each IRS occupation. 	
 Enhancing the focus on recognition and career development for em- ployees. 	
Implementation of the recommendations	Human Capital
is underway with periodic tracking and reporting of milestones. An Annual Work- force Summit is planned for February 2010 to evaluate progress and continue	In FY 2009, the IRS focused on workforce retention and replenishmer leadership succession planning, and competency gap assessment ar resolution.
the focus on work-force issues.	The level of employee engagement affects the ability to meet goal


INTERNAL REVENUE SERVICE Management Discussion and Analysis For the Fiscal Year Ended September 30, 2009	
OMB Circular A-123, "Management's Responsibility for Internal Control"	Systems Controls and Legal Compliance
IRS conducted the required evaluation of the effectiveness of its internal control over financial reporting in	The IRS continued to enhance financial management and appropriate controls that are an integral component of all IRS programs.
accordance with OMB Circular A-123.	Federal Managers' Financial Integrity Act (FMFIA)
In FY 2009, the IRS conducted the following A-123 activities:	During FY 2009, the IRS complied with the internal control requirements of FMFIA, the Office of Management and Budget (OMB) Circular A-123, and the Reports Consolidation Act of 2000.
 Tested 19 transaction processes material to Treasury's Consolidated 	and the Reports Consolidation Act of 2000.
 Financial Statements. 16 administrative processes re- 	The systems of management control for the IRS organizations are designed to ensure that:
lated to \$12 billion in administrative transactions.	 Programs achieve their intended results
 o 3 custodial revenue processes 	 Resources are consistent with the overall mission
related to \$2.345 trillion in tax revenues.	 Programs and resources are protected from waste, fraud, abuse, mismanagement, and misappropriation of funds
• Conducted supplemental testing of	 Laws and regulations are followed Controls are sufficient to minimize improper and erroneous payment
the FY 2009 transactions in the fourth quarter to verify that controls	 Performance information is reliable
remained effective throughout the year.	 System security is in substantial compliance with all relevant requirements
• Reviewed controls over financial	 Continuity of operations planning in critical areas is sufficient to reduce risk to recorded by levels
reporting, including Treasury Information Executive Repository (TIER) reporting.	 reduce risk to reasonable levels Financial management standards are in compliance with Federa financial systems standards, i.e., FMFIA Section 4 and Federa Financial Systems standards, i.e., FMFIA Section 4 and Finacial Systems standards, i.e., FMFIA Section 4 and
 Conducted a self-assessment of the IRS internal control environment using GAO's Abbreviated Internal 	Financial Management Improvement Act (FFMIA). Because the IRS has open material weaknesses and the financia
Control Evaluation Checklist.	management systems do not substantially comply with the FFMIA, the
 Reviewed IRS compliance with applicable laws and regulatory requirements regarding financial reporting and internal control. 	IRS provides qualified assurance that the above-listed systems of management control objectives were achieved by the IRS during FY 2009. This assurance is provided relative to Sections 2 and 4 of FMFIA. The FMFIA material weaknesses are:
Based upon the results of the	 Improve Modernization Management and Processes
evaluation, the IRS provided qualified assurance that its internal controls were operating effectively.	 Computer Security Financial Accounting of Revenue – Custodial
The qualified assurance is based on the fact that the IRS has open material waskespeaked	Federal Financial Management Improvement Act (FFMIA)
weaknesses currently being addressed in corrective action plans. The IRS has developed compensating procedures which are tested in the A-123 internal controls review program to produce financial statements that are fairly stated and on which GAO has issued an unqualified opinion in FY 2009 and 2008.	The IRS made significant progress in FY 2009 toward resolving the Financial Reporting material weakness to bring the tax revenue financial management systems in compliance with FFMIA. In FY 2009, the IRS completed the Custodial Detailed Database (CDDB) that serves as the subsidiary ledger for the Interim Revenue Accounting and Control System. In addition, IRS developed the Redesign Revenue Accounting and Control System (RRACS) that will be implemented in January 2010 allowing the IRS to comply with the U.S. standard general ledger and create traceability from the summary records to the detailed records in
	state taboubing from the burnhary robords to the dotaled records in

agency-wide program.information security program.securitysectionsecurity program.security security program.security security security controlssecurity security security controlssecurity security controlssecurity security controlssecurity security controlssecurity security controlssecurity security controlssecurity security controlssecurity security controlssecurity security security controlssecurity security security controlssecurity security security security controlssecurity security security security controlssecurity security security security controlssecurity security security security controlssecurity security security controlssecurity security security security controlssecurity security security security security security controlssecurity security security security security security security security controlssecurity secur		the subsidiary ledger in CDDB.
Certification and Testing of Systems 100% Systems Accreditation 98% Specialized training 99.9 % Annual Awareness 99% Training 99.9 % Contractor Systems 100% Reviews 100% Annual Security Controls 100% Plan Testing 100% Privacy Impact 100% Systems Accord Notice 100% The IRS continues to provide assurance that its critical perform measures are reliable. Internal Revenue Manual 1.5, "Mana Statistics in a Balanced Measurement System," provides a det template that documents each measure's definition, formula, relial and reporting frequency. These controls are in place to ensure the data are consistently and accurately collected over time.	FISMA, the IRS continued to take tions to establish a stronger ency-wide information security	Lien Release Non-Compliance Issue As of September 30, 2009, the IRS did not consistently comply v section 6325 of the Internal Revenue Code regarding the tim release of federal tax liens. The IRS Financial and Managem
 IRS received agreement with TIGTA to close the Security Training and the Certification and Accreditation components of the IRS Computer Security Material Weakness. The closing memorandum stated, "The actions taken by the IRS have yielded significant progress toward implementing effective, repeatable processes in these areas." The Disaster Recovery Program made major enhancements to ensure the continuity and resiliency of IRS critical business processing systems by completing the development of disaster recovery plans for all General Support Systems; updating all IT contingency plans; performing our 400 tests and exercises; and performing an in-depth assessment and gap analysis of business processes and enterprise disaster recovery capabilities. IRS continues to implement a risk management approach that costs of the cost of the theorement of the cost of the theorement and gap analysis of business processes and enterprise disaster recovery capabilities. IRS continues to implement a risk management approach that cost of the c	stems 98% stems Accredition 98% scialized training 99.9 % nual Awareness 99% ining 100% ntractor Systems 100% nual Security Controls 100% sting 100% mal Fcontingency 100% n Testing 100% acy Impact 100% sessment 100% addition to the sustained vformance from last year: S S received agreement with TIGTA close the Security Training and the prification and Accreditation mponents of the IRS Computer scurity Material Weakness. The using memorandum stated, "The sing memorandum stated, "The prificant progress toward plementing effective, repeatable occesses in these areas." and made major enhancements to usure the continuity and resiliency of S critical business processing the ycelopment of disaster recovery ans; performing over 400 tests and ercrises; and performing an in-depth sessment and gap analysis of siness processes and enterprise saster recovery capabilities. S continues to implement a risk	 by the IRS, Government Accountability Office (GAO), and the Treas Inspector General for Tax Administration (TIGTA). Reports Consolidation Act of 2000 The IRS continues to provide assurance that its critical performar measures are reliable. Internal Revenue Manual 1.5, "Manag Statistics in a Balanced Measurement System," provides a detai template that documents each measure's definition, formula, reliabil and reporting frequency. These controls are in place to ensure the data are consistently and accurately collected over time. Continuity of Operations (COOP) The IRS Disaster Response Plan established a comprehens partnership approach and response to Presidential-declared disaster. The IRS uses a combination of four integrated plans called Business Continuity "Suite of Plans" to prepare for, respond to, a recover from an incident. The Suite of Plans are integrated throw the use of the Incident Command System, that allows for a consiste efficient, and effective response and recovery. These four plainclude: The Occupant Emergency Plan/Shelter in Place Plan provides set of response procedures and actions taken during the onset an emergency to minimize the impact of the incident. The Incident Management Plan allows for management of incident. The Business Resumption Plan is the business/functional unit p that includes the advance planning and preparations necessary minimize loss and ensure continuity of the critical busines



INTERNAL REVENUE SERVICE Management Discussion and Analysis For the Fiscal Year Ended September 30, 2009		
Overview of Revenue and Administrative Accounts	Financial Highlights	
The IRS FY 2009 financial statements received an unqualified audit opinion for the tenth consecutive year. The Balance Sheet reflects total assets of \$37 billion of which \$29 billion (78%) are Federal Taxes Receivable, which represents amounts expected to be collected from past due accounts. The \$1 billion increase in total assets is primarily attributable to the increase in Due from Treasury for refunds payable to the taxpayer. The majority of IRS liabilities consist of amounts due to Treasury related to Federal Taxes Receivable. The Statement of Custodial Activity shows that IRS programs collected \$2.345 trillion in federal tax receipts. Financing Sources The IRS receives the majority of its funding through annual and multivear appropriations, which are available for use within certain specified statutory limits. Besides appropriations, the IRS used other financing sources. These included the transfers from other federal agrencies, and revenue from user fees for direct services provided to usuomers (for example, installment agreement fees, photocopy fees, and letter rulings and determinations fees).	Revenue and Refund Trend Information FY 2009 revenue receipts collected by IRS, \$2.345 trillion, du creased by approximately 15% from FY 2008. Federal tax revenue are collected through six major classifications: individual income are FICA/SECA, corporate income, excise taxes, estate and gift taxe railroad retirement, and federal unemployment taxes. FY 2009 tax refund activity, \$438 billion, increased by approxima 3% from FY 2008. Federal tax refunds include payments for interest, and Earned Income Tax Credit and Child Care Tax Credit at a function for Advanced Earned Income Tax Credit. Excise Tax Trust Fund The Quarterly Federal Excise Tax Return, Form 720, reports taxpa fibility for excise taxes. Taxpayers make periodic deposits in adva of filing the return. These deposits are classified as Federal Excise Tax. After the IRS receives and processes the returns, the certifies amounts for several trust funds. Amounts reported on Statement of Custodial Activity are for fiscal year collections (Octor 1 through September 30). Because Form 720 reporting requirement are completed after receipts certified to the Airport and Ain Trust Fund, Black Lung Disability Trust Fund and the Highway Trust Fund, Black Lung Disability Trust Fund and the Highway Tust Fund, Black Lung Disability Trust Fund and the Highway Tust Fund Statement of allocations to the trust funds. Marports Advanced Assessments - Most Unpaid Assessment <u>Black Ing Disability Trust Fund 381134174723.000</u> <u>Trust Fund 381134174723.000</u> <u>September 2008</u> . The Department 2006 <u>December 2006</u> <u>December 2006</u> <u>Tox September 2008</u> . The Department of the Treasury prepares and statement polysea and Are Largely Uncollectible. Marport & Ainway Trust Fund 381.1754.1753.0000 <u>Septembe</u>	

Custodial Detail Data Base (CDDB) CDDB was developed by the IRS to
 comply with the Federal Financial Management Improvement Act and to esolve a material weakness in inancial systems relating to accounting or duplicate Trust Fund Recovery Penalty (TFRP) assessments and the ack of a subsidiary ledger. Noteworthy FY 2009 accomplishments for include: IRS demonstrated traceability for 98% of the revenue receipts to GAO using Trace ID for the FY 2009 financial audit and all refunds. For the FY 2008 financial audit and all refunds. For the FY 2008 financial audit, IRS demonstrated the traceability for 78% of the revenue receipts. Implemented Release 4 to load frozen credit transactions into CDDB. Redesign Revenue Accounting Control System (RRACS) RRACS will allow the IRS to comply with the U.S. standard general ledger and create traceability from the summary records to the detailed ecords in the subsidiary ledger CDDB. RFQ 2009 accomplishments include: Completed IFS interface with GovTrip – implemented eGov. Significantly reduced user access to the mainframe by migrating legacy system reports to the business warehouse, retired legacy processes, and trained users on reporting capabilities. Implemented automated tax withholding for employee tuition assistance, created employee invoices, and automatically posted all payments received via pay.gov. Updated contingency plans, completed financial system and isaster receiver y testing. Exceeded the average system uptime target of 97%.



INTERNAL REVENUE SERVICE Management Discussion and Analysis For the Fiscal Year Ended September 30, 2009 Appendíx B Performance Measurement Data					
Measure	2006	2007	2008	20	09
Medsure	2006	2007	2008	Target	Actual
Goal 1: Improve Service to Make Volu	intary Co	mpliance 1	Easíer		
Customer Service Representative (CSR) Level of Service	82.0%	82.1%	52.8%	70%	70.0%
Customer Contacts Resolved per Staff Year	7,414	7,648	12,634	10,386	12,918
Percent of Eligible Taxpayers Who File for EITC (CY)	*	*	*	75%-80%	NA
Customer Accuracy – Tax Law Phones	90.9%	91.2%	91.2%	91.0%	92.9%
Customer Accuracy – Customer Accounts (Phones)	93.2%	93.4%	93.7%	93.5%	94.9%
Timeliness of Critical Individual Filing Season Tax Products to the Public	83.0%	83.5%	92.4%	92.0%	96.8%
Timeliness of Critical TE/GE and Business Tax Products to the Public	61.2%	84.0%	89.5%	89.0%	95.2%
Percent Individual Returns Processed Electronically	54.1%	57.1%	57.6%	64.0%	65.9%
Cost per Taxpayer Served (\$) (HCTC)	\$13.71	\$14.90	\$16.94	\$17.00	\$13.79
Sign-Up Time (Days) – Customer Engagement (HCTC)	98.7	93.3	94.0	97.0	91.3
Percent Business Returns Processed Electronically	16.6%	19.1%	19.4%	21.6%	22.8%
Refund Timeliness – Individual (Paper)	99.3%	98.9%	99.1%	98.4%	99.2%
Taxpayer Self Assistance Rate	46.8%	49.5%	66.8%	64.7%	69.3%
Goal 2: Enforcement the Law to Ensure Everyon	e Meets Th	neir Obliga	itíon to Pa	y Taxes	
Examination Coverage – Individual	1.0%	1.0%	1.0%	1.0%	1.0%
Field Examination National Quality Review Score	85.9%	85.9%	86.0%	87.0%	85.1%
Office Examination National Quality Review Score	88.2%	89.4%	90.0%	90.0%	92.1%
Examination Quality – Industry	85.0%	87.0%	88.0%	88.0%	88.0%
Examination Quality – Coordinated Industry	96.0%	96.0%	97.0%	96.0%	95.0%
Examination Coverage – Business (Corps. >\$10M)	7.3%	6.8%	6.1%	5.8%	5.6%
Examination Efficiency – Individual (1040)	128	137	138	132	138
Automated Underreporter (AUR) Efficiency	1.832	1.956	1.982	1.855	1.905
Automated Underreporter (AUR) Coverage	2.4%	2.5%	2.6%	2.5%	2.6%
Collection Coverage – Units	54.0%	54.0%	55.2%	54.4%	54.2%
Collection Efficiency – Units	1.677	1.828	1.926	1.872	1.845
Field Collection Embedded Quality	84.2%	84.0%	79.0%	80.0%	80.5%
Automated Collection System (ACS) Accuracy	91.0%	92.9%	95.3%	92.0%	94.3%
Criminal Investigations Completed	4.157	4.269	4.044	3.900	3.848
Number of Convictions	2,019	2,155	2,144	2,135	2,105
Conviction Rate	91.5%	90.2%	92.3%	92.0%	87.2%
Conviction Efficiency Rate (\$)	\$328,750	\$301.788	\$315,751	\$317,100	\$327,32
TE/GE Determination Case Closures	108.462	109,408	100.050	94.000	96.246
Strategic Foundations: Invest		,	,	,000	23,210
	- <u> </u>	**		00.0%	60.00/
Percent of BSM Projects within +/- 10% Cost Variance Percent of BSM Projects within +/- 10% Schedule Variance	N/A N/A	**	92.0% 92.0%	90.0% 90.0%	60.0% 90.0%

*The methodology for estimating the eligibility rate is being revised. **Cost and Schedule variance is based on +/- 10% and was reported separately for each project release/sub-release. In FY 2008, these measures were changed to reflect an overall percentage of all projects that were within the +/- 10% threshold for cost and schedule variance.

INTERNAL REVENUE SERVICE Management Discussion and Analysis For the Fiscal Year Ended September 30, 200	9
Appendíx C Explanation of Shortfalls	
Field Examination National Quality Review Score: Actions un weaknesses include: the National Quality Review Staff issued Quality Ale decline in the Solicit Payment attribute; Income Toolkit training began in area case quality improvement teams continue to work to address area area level quality targets will be reestablished in FY 2010, with specifi- within the weakest attributes.	rts to the Field to address the the final quarter of FY 2009; specific quality deficiencies;
Exam Quality – Coordinated Industry: Workpapers did not adequatel used and conclusions reached, and the Examination reports did not ade fact, law, arguments and conclusions. In addition, Administrative Procedu or not signed by the Team Coordinator and/or the Team Manager. Imp importance of meeting the Auditing Standards through direct feedback to the industries in Quality Improvement Efforts, Quality Quotes, Quarterly Re	equately document the issue, ires Documents were missing provements will focus on the o field teams, partnering with
Exam Coverage – Business: Although Large Business Closures (13,5 exceeded FY 2008 closures of 13,366. Actual return filings were 242, 237,315 used to compute the coverage percentage, causing the drop in co filings were primarily in the 1120 and 1120S categories.	037, surpassing estimates of
Collection Coverage – Units: A delay in the full implementation of Creation Nonfiler Identification Process caused a delay in processing notic have worked together throughout the year to identify and assign inventory the notice disposition shortfall.	ces. Collection organizations
Collection Efficiency: The large number of new employees in FY 200 experienced caseworkers. Notice dispositions were also down 1.0 m Factors in the notice decrease included: delays in return delinquency no year resulted in a corresponding delay in notice closures, and a programm accelerated notice accounts directly to revenue officers with related cases.	nillion (6.5%) over last year. otice processing earlier in the ming change in January 2009
Criminal Investigations Completed: Legal source investigations were (1,734 vs. 1,531) and tax-related investigations increased 14.4% (2,612 to on legal and tax cases (which are more complex and have a higher cycle time spent on reducing cases in the pipeline resulted in a lower number For FY 2010, the increase in the number of investigations initiated ir achievement of planned Investigations.	2,283). The increased focus time) coupled with additional of investigations completed.
Number of Convictions: Convictions from legal sourced investigations, rose 2% over FY 2008. Dismissals lowered the conviction rates and co illegal tax case convictions and a 5% drop in narcotics case convictions and ensuring appropriate and consistent contact with Department of Jus Office regarding prosecutorial priorities and quality investigations is planned	ontributed to an 11% drop in a. Monitoring of performance stice and the U.S. Attorney's
Conviction Rate: Tax-based and legal sourced cases were the focus in of convictions has not changed much over the last three years, the num Reasons for dismissal include fugitive subjects, uncooperative subjects, ar Monitoring of performance and ensuring appropriate and consistent conta and the U.S. Attorney's Office regarding prosecutorial priorities and quality	nber of dismissals increased. nd unavailability of witnesses. nct with Department of Justice
	22

INTERNAL REVENUE SERVICE Management Discussion and Analysis For the Fiscal Year Ended September 30, 2009		
Conviction Efficiency R increased the overall CI fi	Rate (\$): Higher than expected reimbursable amounts from asset forfei inancial plan thereby attributing to the increase.	tures
Percent of BSM Projec Management Services (A	ts within +/- 10% Cost Variance: Development costs for several Active MS) releases exceeded initial estimates.	count

For	INTERNAL REVENUE SERVICE Management Discussion and Analysis the Fiscal Year Ended September 30, 2009
	Appendíx D
	Performance Measures Descriptions
Goal 1: In	nprove Service to Make Voluntary Compliance Easier
Customer Service Representative (CSR) Level of Service	The number of toll free callers that either speak to a Customer Service Representative or receive automated informational messages divided by the total number of attempted calls.
Customer Contacts Resolved per Staff Year	The number of Customer Contacts resolved in relation to time expended.
Percent of Eligible Taxpayers Who File for EITC	The number of taxpayers who claim the Earned Income Tax Credit (EITC) compared to the number of taxpayers who appear to be eligible for the EITC.
Customer Accuracy – Tax Law Phones	The percentage of correct tax law answers given by a live assistor on Toll-free ta: law inquiries.
Customer Accuracy – Customer Accounts (Phones)	The percentage of correct account answers given by a live assistor on Toll-free account inquiries.
Timeliness of Critical Individual Filing Season Tax Products to the Public	The percentage of critical individual filing season tax products (tax forms, schedules, instructions, publications, tax packages, and certain notices required ta large number of filers to prepare a complete and accurate tax return) available the public in a timely fashion.
Timeliness of Critical TE/GE & Business Tax Products to the Public	The percentage of critical other tax products, paper and electronic, available to th public in a timely fashion.
Percent Individual Returns Processed Electronically	The number of electronically filed individual tax returns divided by the total individual returns filed.
Cost per Taxpayer Served (\$) (HCTC)	The costs associated with serving the taxpayers including program kit correspondence, registration, and program participation.
Sign-Up Time (Days) – Customer Engagement (HCTC)	The length of time between the first Program Kit mailing and the first payment received.
Percent Business Returns Processed Electronically	The percentage of electronically filed business tax returns divided by the total business tax returns filed.
Refund Timeliness – Individual (Paper)	The percentage of refunds resulting from processing Individual Master File paper returns issued within 40 days or less.
Taxpayer Self Assistance Rate	The percentage of taxpayer assistance requests resolved using self-assisted automated services.
Goal 2: Enforcement	the Law to Ensure Everyone Meets Their Obligation to Pay Taxes
Examination Coverage – Individual (1040)	The sum of all individual 1040 returns closed by Small Business/Self Employed (SB/SE), Wage & Investment (W&I), and Large and Mid-Sized Business (LMSB) (Field Exam and Correspondence Exam programs) divided by the total individual return filings for the prior calendar year.
Field Examination National Quality Review Score	The score awarded to a reviewed field examination case by a Quality Reviewer using the National Quality Review System quality attributes.
Office Examination National Quality Review Score	The score awarded to a reviewed office examination case by a Quality Reviewer using the National Quality Review System quality attributes.
Examination Quality – Industry	Average of the scores of Industry Cases reviewed. Case scores are based on the percentage of elements passed within each auditing standard.
Examination Quality – Coordinated Industry	Average of the scores of Coordinated Industry Cases reviewed. Case scores are based on the percentage of elements passed within each auditing standard.
Examination Coverage – Business (Corps. >\$10M)	The number of LMSB returns (C and S Corporations with assets over \$10 million and all partnerships) examined and closed by LMSB during the current fiscal year divided by the number of filings for the preceding calendar year.
Examination Efficiency – Individual (1040)	The sum of all individual 1040 returns closed by SB/SE, W&I, and LMSB (Field Exam and Correspondence Examination programs) divided by the total Full-Time Equivalent (FTE) expended in relation to those individual returns.

Appendíx D Performance Measures Descriptions (Continued) Goal 2: Enforcement the Law to Ensure Everyone Meets Their Obligation to Pay Taxes Automated Underreporter The total number of SB/SE and W&I contact closures (a closure r case where IRS made contact) divided by the total FTE, including Automated Underreporter The percentage representing the total number of SB/SE and W&I	(0
Goal 2: Enforcement the Law to Ensure Everyone Meets Their Obligation to Pay Taxes Automated Underreporter (AUR) Efficiency The total number of SB/SE and W&I contact closures (a closure r case where IRS made contact) divided by the total FTE, including Automated Underreporter The percentage representing the total number of SB/SE and W&I	(Dau Hinned)
Automated Underreporter (AUR) Efficiency The total number of SB/SE and W&I contact closures (a closure r case where IRS made contact) divided by the total FTE, including Automated Underreporter The percentage representing the total number of SB/SE and W&I	(O and time and)
Automated Underreporter (AUR) Efficiency The total number of SB/SE and W&I contact closures (a closure r case where IRS made contact) divided by the total FTE, including Automated Underreporter The percentage representing the total number of SB/SE and W&I	(Continueu)
Automated Underreporter The percentage representing the total number of SB/SE and W&	resulting from a
(AUR) Coverage (a closure resulting from a case where IRS made contact) divided	
return filings for the prior year.	i by the total
Collection Coverage – Units The volume of collection work disposed compared to the volume	of collection wor
available.	(100) (00)00
Collection Efficiency – Units The sum of all modules disposed by Automated Collection System and W&I) and by SB/SE Field Collection divided by the total colle	
Field Collection National The score awarded to a reviewed collection case by a Quality Re	
Quality Review Score NQRS quality attributes.	-
Automated Collection System The percent of taxpayers who receive the correct answer to their	ACS question.
(ACS) Accuracy The percent of dapayers who receive the context disverted them Criminal Investigations The total number of subject criminal investigations completed dur	ring the fiscal
Completed year, including those that resulted in prosecution recommendatio	
Department of Justice as well as those discontinued due to a lack	< of prosecution
potential.	
Number of Convictions The number of criminal convictions. Conviction Rate The percent of adjudicated criminal cases that result in conviction	20
Conviction Efficiency Rate (\$) The cost of Criminal Investigation's (CI) program divided by the n	
convictions.	
TE/GE Determination Case The number of cases closed in the Employee Plans or Exempt O	
Closures Determination programs, regardless of type of case or type of clo	sing.
Strategic Foundations: Invest for High Performance	
Percent of Major BSM Projects within +/- 10% Cost Variance The percentage of Major BSM projects that are within the +/- 10% cost. The cost variance is measured from the initial cost estimate	
cost estimate.	y versus current
Percent of Major BSM Projects The percentage of Major BSM projects that are within the +/- 10%	6 threshold for
within +/- 10% Schedule schedule. The schedule variance is measured from the initial sch	nedule estimate
Variance versus current schedule estimate.	

	INTERNAL REVENUE SERVICE Management Discussion and Analysis For the Fiscal Year Ended September 30, 2009
	Appendíx E
<u>Major Managem</u>	ent Challenges and High-Risk Areas With Future Challenges
cing the IRS. The IRS has identifi easures of these program activities llowing summarizes each Manageme	A, and the OIG for Treasury have identified several Management Challenges and High-Risk Areas ed specific steps and actions to address these issues through its existing program activities. serve to show progress in addressing the management challenges and high-risk areas. The nt Challenge and High-Risk Issue, FY 2009 accomplishments, actions identified for completion in nges. These have been arranged in the order of priority as determined by the TIGTA.
Challenge / Issue	Actions Taken in FY 2009 and Actions Planned or Underway
Modernization of the In-	ternal Revenue Service (Computerized Systems and Business Structure) and IRS Business Systems
Bring the IRS's business systems and financial systems o a level that provides nanagement current and eliable information to support nformed decision making. GAO, in its FY 2005 High Risk series, has consolidated IRS Business Systems Modernization and IRS Financial Management into one Business Systems Modernization high-risk area.	 Actions Taken: Customer Account Data Engine (CADE). The newest CADE Release was delivered on time adding the capabilities to process prior year and decedent returns, remittances received with original returns, process estimated tax payments and payments received with extension requests. For the filing season, CADE processed over 40.0 million returns, issued more than 34.9 million refunds, and processed over 7 million payments totaling \$58.6 billion. Delivered the system changes necessary to implement provisions of the American Recovery and Reinvestment Act (ARRA) during the filing season including changes to the First-Time Homebuyer Credit, Net Operating Loss Carryback, and changes to COBRA insurance limits. Account Management Services (AMS). Completed the 2009 releases of AMS providing real-time address changes to CADE, additional account transcript processing from paper to electronic format. AMS automated inventory and workflow capabilities like electronic transcript processing reduce IRS cost for both paper and printing and reduce transcript processing reduce IRS cost for both paper and printing and reduce transcript toronic transcript cases were distributed to IRS campuses. Pilot operations for an additional AMS release were initiated in 2009 to improve response time to taxpayer inquiries by expanding access to tax account information. Modernized e-File (MeF). The 2009 MeF release included the redesigned Form 990 (Return of Organization Exempt from Income Tax) to return processing, on time for the filing season. The processing error rates, under MeF rates are 7% compared to 19% of paper based processing. Delivered 100% of filing season applications and planned modernization project releases on schedule and the majority within cost. Developed an implemented CADE computer security incident monitoring procedures critical to assure the confidentiality, integrity and availability of IRS electronic systems, services and data. Conducted assess
	Completed RRACS development.
	26

	INTERNAL REVENUE SERVICE Management Discussion and Analysis For the Fiscal Year Ended September 30, 2009
	 Demonstrated traceability for 98% of the revenue receipts using CDDB Trace ID. Produced the CDDB Trace ID mismatch reports for accounting reconciliation.
	Actions Planned or Underway for FY 2010 and Beyond:
	 Implement requirements traceability for all corrective actions identified in the Computer Security Material Weakness plan.
	 Enhance features in the Security Management and Reporting Tool (C-SMART) to document and track results of internal security inspections conducted by the IRS Cybersecurity office.
	 Deliver MeF Release 6.1 (Form 1040 Phase I), providing capability to process Form 1040 (including 22 other schedules and supporting forms) which will reach 61 percent of the e-File population. A plan will be implemented with External Trading Partners to reduce risk and ensure stability of the MeF system.
	 Develop milestones necessary to implement CADE 2. Deliver production pilot for CADE Release 5 adding capabilities that include allowing individual taxpayer refunds to be applied to the next year's tax (Credit Elect) and refund hold capability for Criminal Investigation.
	 Use CDDB to reconcile all revenue receipts and refunds for the FY 2009 financial audit. Implement RRACS release 1 to incorporate USSGL
	Security of the Internal Revenue Service
trengthening the security nfrastructure and the pplications that guard ensitive data.	 Actions Taken: Began implementation of the IT Asset Centralization Initiative. Actions included: Completed Enterprise IT Asset Discovery document and developed transition plans for business units owing IT assets. Realigned hardware and personnel. Held a second Computer Security Material Weakness Summit and met all summit goals. Implemented audit trail capability on modernization projects, CADE, MeF and AMS, to address security vulnerabilities. Completed field training for Cybersecurity staff that focused on supporting internal self-inspection capability for computer security oversight and compliance on repeatable business processes. Eliminated the use of Social Security Numbers (SSNs) on over 6.5 million Notices of Intent to Levy issued by the Automated Collection System. This is the first large-scale effort to eliminate and reduce the use of SSNs on taxpayer correspondence. Over the next 2 to 5 years IRS will eliminate the use of SSNs on more than 90 million notices and forms. Created a "marker" to flag accounts of identity theft victims to indicate to an employee they are dealing with a substantiated case of identity theft. Created a portfolio of identity protection services for taxpayers, including letters to inform them of personal information used by another individual to file a return or information that may have been compromised through phishing scams. Opened assistance centers (Identity Protection Specialized Units), and established a toll-free number dedicated to providing guidance and help to taxpayers impacted by identity theft. Responded to 120,000 calls and opened nearly 34,000 case files for further action. Enhanced the ability to combat increased tax administration-related online fraud against taxpayers by shutting down 3,444 phishing Web sites (1,578 domestic and 1,866 international), with a median shut down time of 2.35 hours for domestic and

	INTERNAL REVENUE SERVICE Management Discussion and Analysis For the Fiscal Year Ended September 30, 2009
	6.85 hours for international sites.
	Actions Planned or Underway for FY 2010 and Beyond:
	 Initiate a Sign-on Pilot to improve security and reduce burden of managing multiple passwords for systems and applications utilizing the Homeland Security Presidential Directive-12 SmartID. Implement requirements traceability for all corrective actions identified in the Computer Security Material Weakness plan. Enhance features in the Security Management and Reporting Tool (C-SMART) to document and track results of internal security inspections conducted by the IRS Cybersecurity office. Initiate creation of a Criminal Investigation Disaster Recovery Site in Martinsburg, WV.
	Tax Compliance Initiatives
Administer programs to deal with tax gap issues, especially those resulting from corporate and high-income individual axpayers, as well as domestic and off-shore tax and financial riminal activity. Address the evolving challenge of unpaid axes and continuing Earned ncome Tax Credit (EITC) non- compliance.	 Individuals and Businesses Actions Taken: Collected 48.9 billion in enforcement revenue, a 30% increase over FY 2003. Increased examination closures for taxpayers with income over \$200,000 by over 11% and increased examination closures with income over \$1 million by over 29%. Implemented a National Research Program study to address cases with the highest compliance risk by providing an identification process for returns filed by U.S. persons living abroad. Established alternative methods of workload selection for offshore cases: Offshore Private Banking Initiative – issued summons to one of the largest banks in a Switzerland to obtain the identity of U.S. taxpayers with offshore accounts. As a result, the bank agreed to pay a \$780 million fine, of which \$380 million will be paid to the IRS. The bank also agreed to provide the names of 4,450 of their U.S. account holders. Entered into a deferred prosecution agreement with another bank. The bank agreed to forfeit \$340 million, the largest seizure in IRS history for falsifying outgoing U.S. wire transfers for countries/persons on the U.S. sanctions list. Offshore Merchant Account Initiative – a summons was issued to a large processor of merchant accounts to identify U.S. businesses that deposit unreported business income from debit and credit card sales in accounts located in banks domiciled in secrecy jurisdictions. Developed products and services to assist international taxpayers in complying with tax laws. Actions include: Updated a "one stop" tax page on IRS.gov for the more than 7 million nonmilitary Americans living outside the U.S. Created an "International Tax Gap Series" on IRS.gov to educate the public on a variety of international issues. Released new forms for non-resident entertainers and athletes who plan to work in the U.S. The form calculates the correct amount of withholding based upon net income. Opened a new Tax Attaché o

INTERNAL REVENUE SERVICE Management Discussion and Analysis For the Fiscal Year Ended September 30, 2009
 taxpayers, resulting in a 20.1% reduction of no change cases. Tested EITC paid preparer education and compliance notices and telephone contacts to determine the effect of early education and intervention on the accuracy of returns prepared by first-time paid preparers. Lessons learned from the first year of the test will be used to perfect methodology for a Year 2 test. Timely delivered a training program for campus and functional fraud coordinators. Initiated examinations against approximately 2,500 noncompliant locally hired employees of foreign embassies who either failed to report their wages, claimed deductions to which they were not entitled, incorrectly established retirement plans, failed to pay self-employment tax, or failed to file tax returns. Completed screening of taxpayers who did not participate in a settlement initiative and initiated examinations on selected returns. Tested an AUR Soft Notice program that provided the taxpayer the opportunity to self-correct income reporting errors. Completed new scoring formulas for the Discriminant Analysis System. Returns in active workload inventory system have new scores that reflect the level of reporting non compliance. Updated 16 audit technique guides that serve as reference material for users and stakeholders. Actions Planned or Underway for FY 2010 and Beyond: Use audit results and intelligence from ongoing offshore initiatives to refine case identification and selection methods and to identify promoters, facilitators and participants in abusive offshore arrangements. Improve the way compliance risks are identified and addressed in large, complex global businesses and high wealth individuals. Modify Examination case selection models in the Automated Collection System. Continue testing the effects of education, compliance notices and telephone contacts for EITC first-time and low-risk paid preparers on the accuracy of returns prepa
Actions Taken:
 Increased examinations by 17% and overall enforcement contacts by 10%. Expanded the use of risk modeling results to adjust filters for cases selection and tested new models for examinations of exempt organizations that report gaming activities on Form 990. Shut down 3 promoter schemes that use retirement plans as parties to abusive transactions. Secured over 2,700 delinquent employment tax returns from exempt organizations and initiated examination of 1,174 returns involving 297 exempt organizations through a Combined Annual Wage Reporting Project which addresses employment taxes. Assisted the Department of Justice in developing criminal cases and preparing prosecutions on over 60 abusive tax-exempt bond situations.
29

 Continued implementation of Taxpayer Assistance Blueprint (TAB) service improvements including creation of the Seamless Taxpayer Experience Group to 	Management Discussion and Analysis For the Fiscal Year Ended September 30, 2009		
 Continue to assist the Department of Justice in developing criminal cases and in preparing prosecutions on abusive tax-exempt bond situations. Analyze results from governmental bond questionnaires to identify areas of noncompliance and market trends. Utilize investigations to identify promoters of abusive transactions involving retirement plans to deter the market trends. Examine a sample of college and universities for unrelated business taxable income and compensation. Continue to address emerging compliance issues, including internationally sponsored pension plans, the movement of in-kind charitable gitts difshore, and cross-border commerce using Indian reservations. Providing top quality service to every taxpayer in every taxpayer in every taxpayer in every taxpayer. In every taxpayer, in the first release of the Customer Online Decision Support (COLDS) too to provide taxpayers with tax law information in an easily navigable format. Updated web applications for disabled taxpayers. Updated web applications for disabled taxpayers. Expanded service locations for disabled taxpayers. Created 322 "Talking Tax Forms" for visually impaired taxpayers. Developed a web-based application and information on claining the Recovery Rebate Credit for taxpayers with a variety of service event in IRS his		the reported community benefit and executive compensation data across various	
 Proparing prosecutions on abusive tax-exempt bond situations. Analyze results from governmental bond questionnaires to identify areas of noncompliance and market trends. Utilize investigations to identify promoters of abusive transactions involving retirement plans to deter the marketing of abusive promoter schemes. Examine a sample of college and universities for unrelated business taxable income and compensation. Continue to address emerging compliance issues, including internationally sponsored pension plans, the movement of in-kind charitable gifts offshore, and cross-border commerce using Indian reservations. Providing Quality Taxpayer Service Operations Actions Taken: Continue to address emerging creation of Taxpayer Assistance Blueprint (TAB) service improvements including creation of the Seamless Taxpayer Experience Group to identify and coordinate enterprise-wide improvements from the taxpayer's perspective. Initiatives included: Implemented the first release of the Customer Online Decision Support (CDLDS) tool to provide taxpayers with tax law information in an easily navigable format. Updated web applications for disabled taxpayers. Chaunched Spanish versions of the Firse File Program, an interactive Spanish application for Taxpayers throw and interactive Spanish application for the taxpayers. Chauched Spanish versions of the prese File Program, an interactive Spanish application for thaxpayers with a avertey of avpayers. Chaunched Spanish versions of the Prese File Program, an interactive Spanish application for thaxpayers tho did not receive an Economic Stimulus Payment or received less than the maximum amount. Based on last year's demand and positive feedback, the IRS held a 2nd annual "Super Saturday" event resulting in the largest one-day outreach service event in IRS history. Successes from Super Saturday inclu		Actions Planned or Underway for FY 2010 and Beyond:	
 Providing top quality service to years of the term of term of		 preparing prosecutions on abusive tax-exempt bond situations. Analyze results from governmental bond questionnaires to identify areas of noncompliance and market trends. Utilize investigations to identify promoters of abusive transactions involving retirement plans to deter the marketing of abusive promoter schemes. Examine a sample of college and universities for unrelated business taxable income and compensation. Continue to address emerging compliance issues, including internationally sponsored pension plans, the movement of in-kind charitable gifts offshore, and 	
 Continued implementation of Taxpayer Assistance Blueprint (TAB) service fimptovements including creation of the Seamless Taxpayer Experience Group to identify and coordinate enterprise-wide improvements from the taxpayer's perspective. Initiatives included: Implemented the first release of the Customer Online Decision Support (COLDS) tool to provide taxpayers with tax law information in an easily navigable format. Updated web applications with new web-based calculators and wizards. Implemented single issue toll-free product lines. Expanded service locations for disabled taxpayers. Created 332 "Talking Tax Forms" for visually impaired taxpayers. Launched Spanish versions of the Free File Program, an interactive Spanish application for "How much was my Stimulus Payment?", and a Spanish Tax Practitioner Tool Kit. Developed a web-based application and information on claiming the Recovery Rebate Credit for taxpayers who did not receive an Economic Stimulus Payment or received less than the maximum amount. Based on last year's demand and positive feedback, the IRS held a 2nd annual "Super Saturday" event resulting in the largest one-day outreach service event in IRS history. Successes from Super Saturday courd and return preparation. Answered over 33,000 calls and prepared over 53,000 returns for taxpayers needing assistance. Provided and achieved approximately 200 media stories on Super Saturday. Used over 1,700 VITA sites across the country. Provided extensive media attention and expanded electronic outreach activities to make taxpayers aware of new credits, deductions and exclusions for which they qualify. Three days after the American Recovery and Reinvestment Act became law, 		Providing Quality Taxpayer Service Operations	
	Providing top quality service to every taxpayer in every transaction is an integral part of the IRS strategic and modernization plans.	 Continued implementation of Taxpayer Assistance Blueprint (TAB) service improvements including creation of the Seamless Taxpayer Experience Group to identify and coordinate enterprise-wide improvements from the taxpayer's perspective. Initiatives included: Implemented the first release of the Customer Online Decision Support (COLDS) tool to provide taxpayers with tax law information in an easily navigable format. Updated web applications with new web-based calculators and wizards. Implemented single issue toll-free product lines. Expanded service locations for disabled taxpayers. Created 332 "Talking Tax Forms" for visually impaired taxpayers. Launched Spanish versions of the Free File Program, an interactive Spanish application for "How much was my Stimulus Payment?", and a Spanish Tax Practitioner Tool Kit. Developed a web-based application and information on claiming the Recovery Rebate Credit for taxpayers who did not receive an Economic Stimulus Payment or received less than the maximum amount. Based on last year's demand and positive feedback, the IRS held a 2nd annual "Super Saturday" event resulting in the largest one-day outreach service event in IRS history. Successes from Super Saturday include: Assisted over 11,000 taxpayers with a variety of services including tax advice and return preparation. Answered over 33,000 calls and prepared over 53,000 returns for taxpayers needing assistance. Provided attention and expanded electronic outreach activities to make taxpayers aware of new credits, deductions and exclusions for which they qualify. Three days after the American Recovery and Reinvestment Act became law, 	

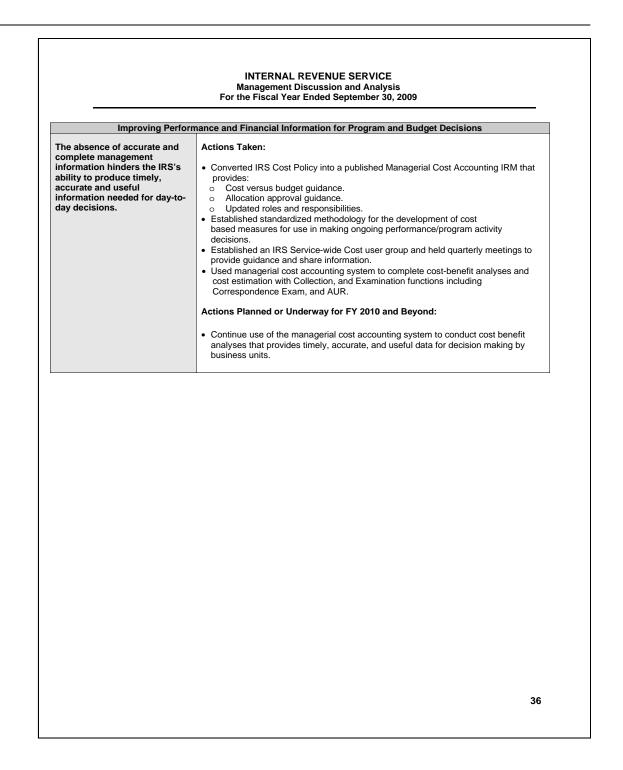
	INTERNAL REVENUE SERVICE Management Discussion and Analysis For the Fiscal Year Ended September 30, 2009
	 In March, announced that businesses with deductions exceeding their income in 2008 can use a new net operating loss tax provision to get an expedited refund of taxes paid in prior years. Shifted resources to handle the expected growth of bankruptcies and business workouts. For the first time, taxpayers were informed of available credits through YouTube videos and iTunes podcasts. Expanded partnerships with nonprofit and community organizations, opening more than 12,100 free tax preparation sites nationwide. Volunteers at these sites prepared over 3.0 million returns for low-income and elderly taxpayers. Expanded taxpayers served at IRS Taxpayer Assistance Centers to 6.2 million. Identified additional locations to expand and improve geographic coverage for walk-in services (e.g. Volunteer Income Tax Assistance (VITA) sites). Updated web applications, including Economic Stimulus Payment calculators and "Where's My Stimulus Payment?", to provide timely information to taxpayers. Actions Planned or Underway for FY 2010 and Beyond: Provide topical information, alternative resources, and expedited routing options through the toll-free telephone system. Provide greater access to available services on non-workdays through events such as "Super Saturday" and other special service days like EITC awareness days. Improve the taxpayer's experience by implementing new quality initiatives at Taxpayers Assistance Centers and volunteer return preparation sites using sampling reviews of selected returns to determine the accuracy of returns prepared. Gather feedback from professional organizations that represent external stakeholders (i.e. Accountants, Reporting Agents, etc.) to simplify forms and the tax filing process.
	Human Capital
The IRS ability to meet expectations in personnel nanagement area, such as ecruiting, training, and etaining employees.	 Actions Taken: Increased Enforcement hiring goals 148% over FY 2008, with Mission Critical Occupation positions making up 45% of new hires. Increased veteran hiring by 41%, making up 9% of all new hires, and 3% of disabled hires. Targeted recruitment efforts have resulted in an increase in veteran hires from 1 in every 17 new hires in FY 2006 to 1 in every 11 new hires in FY 2009. Continued efforts to quickly replace key leaders lost to retirement by expanding the Leadership Succession Review (LSR) process. LSR which identifies leadership competency proficiency and gaps to help address individual and organization developmental strategies has been recognized by The Best Practice Institute as a business "best practice". Implemented "Workforce of Tomorrow" provisions, including: Streamlined hiring process to reduce applicant burden. Revised new employee on-boarding process from a one day orientation to a 12-month experience to help them feel welcomed as members of the IRS community. Developed enhanced career progression strategies, including development of "fast track" training program for identified high potential candidates. Developed a new "Count on me" marketing campaign, which includes a

	INTERNAL REVENUE SERVICE Management Discussion and Analysis For the Fiscal Year Ended September 30, 2009
	 redesign of the IRS careers website. Established an improved employee recognition program to attract and retain the best employees.
	Actions Planned or Underway for FY 2010 and Beyond:
	 Develop an overall strategy for improving coaching and mentoring skills at all leadership levels, including implementation of an internal coaching certification program and core workshops for all leaders. Continue improvements to Leadership Succession Review utilizing new software to enhance reporting capabilities. Implement streamlined hiring enhancements using software that incorporates the full capabilities of automated ranking and rating. Implement the Accelerated Leadership Program pilot to test a "fast track" training program for identified high potential candidates.
	Erroneous and Improper Payments
Reduce improper payments that include base compliance activities and redesign efforts.	 Actions Taken: Protected \$3.2 billion in revenue through EITC enforcement efforts, which includes the examination of over 500,000 returns and 25,000 amended returns claiming EITC, 314,000 document matching reviews, and 300,000 math error process corrections. Identified more than 123,000 fraudulent returns claiming over \$361 million in refunds, stopped over \$90 million in fraudulent claims using the Electronic Fraud Detection System, with an average refund of \$2,867. Refined marketing for EITC Awareness Day based on data and internal/external feedback to increase overall participation, targeting the underserved and a new population segment emerging from the economic downturn. Public Service Announcement campaigns were provided in English and Spanish, utilizing TV, radio, and print ads with 57,772 airings/insertions. IRS partners increased free EITC return preparation. EITC dollars distributed, increased by almost 21% over the same period in 2008. Completed activities for year four of the EITC Return Preparer Study Analyzed short-term outcomes, including penalties and accuracy of returns and outcomes from due diligence visits, education/compliance notices, and phone calls to first-time EITC preparers. Improved EITC paid preparer due diligence visit by clarifying procedures and completing visits earlier, resulting in a 5% increase in due diligence visits over 2008 and proposed penalties of \$462,500. Continued to identify and investigate high-impact EITC fraud and tax scheme promoters by transitioning resources into Fraud Detection Center Workload Transition (FDC WLT) project. Identified research-based approaches to improve EITC participation and minimize taxpayer errors. Collaborated with two tax software associations to implement a joint IRS/EITC Software Developer Working Group. Developed an IRS.gov EITC Preparer Toolkit to help tax preparers assist taxpayers. Expanded outreach t
	· · · · · · · · · · · · · · · · · · ·

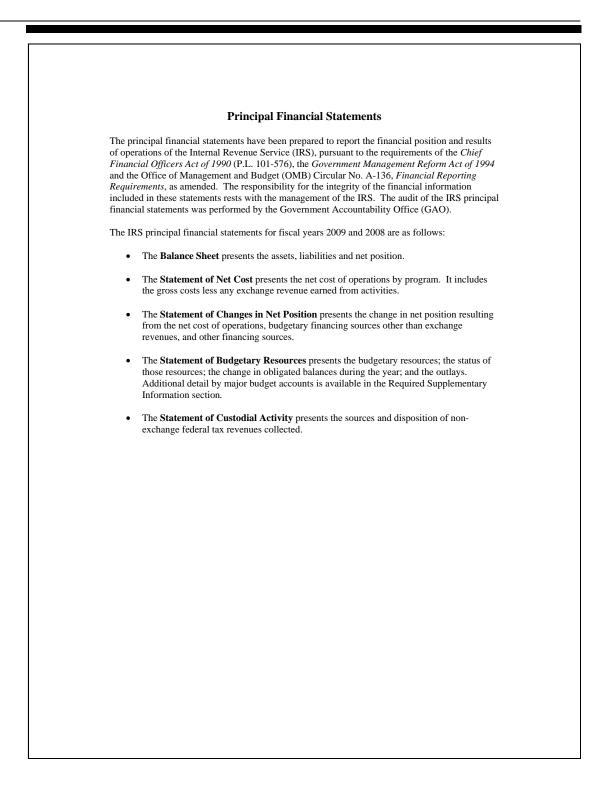
	INTERNAL REVENUE SERVICE Management Discussion and Analysis For the Fiscal Year Ended September 30, 2009
	 requirements. Completed the second phase of the EITC Longitudinal Study. Analysis of results will be used to identify trends in tax preparer behavior and to design solutions to enhance preparer outreach and compliance. Actions Planned or Underway for FY 2010 and Beyond: Hold a fourth annual EITC Awareness Day, targeting potentially eligible taxpayers and expanding partnerships and media coverage with an emphasis on markets where data suggests underserved communities reside. Use Census and market research data, recent EITC legislation, and economic factors to develop the 2009 EITC marketing/awareness campaign. Expand campaign to include more social media and other creative platforms to reach the underserved, increase overall participation and improve compliance. Increase the accuracy of EITC returns by refining EITC paid preparer treatment activities including due diligence audits, visits by revenue and criminal investigation agents, streamlined injunctions, and streamlining notice/phone contact treatments. Implement an on-line training module for preparers that cover requirements and standards. Continue partnerships with key tax software associations to identify program enhancements to help reduce EITC errors and assist preparers in meeting requirements. Improve data matching to ensure IRS has a solid base of cases from which to identify schemes for development. Utilize AUR data to identify outreach and education opportunities for identified patternes of noncompliance that may be replicated in EITC returns
	patterns of noncompliance that may be replicated in EITC returns.
Simplifying the tax process within current laws while at the same time modernize IRS systems and processes to reduce tax complexity for individual and business taxpayers.	 Complexity of the Tax Law Actions Taken: Developed and implemented multi-faceted treatments that address underlying behaviors that contribute to non-compliance, including: Used a wide range of strategies, outreach products and communication vehicles such as Webinars, tax practitioner institutes, and National Tax Forums to deliver outreach and education to the tax professional community, industry partners, and small business and self-employed taxpayers. Employed the Issue Management Resolution System (IMRS) to identify concerns raised by external partners. Developed presentations for liaison events based on IMRS topics. Requested feedback from stakeholders on existing outreach and educational programs to identify best practices and enhancements. Expanded IRS.gov outreach products to include online versions of the Small Business Resource Guide, Tax Calendar, and the small business Tax Center. Implemented an online Q&A database to facilitate issue resolution on emerging issues like ARRA for external stakeholders. Expanded access to outreach and education materials along with subscription services for IRS newsletters, <i>e-news for Tax Professionals and Small Businesses</i>, with approximately 300,000 online readers. Created additional Employee Plans Fix-It Guides for the Simplified Employee Pension and the Salary Reduction Simplified Employee Pension Plans to help employers find, fix, and avoid common plan mistakes. Streamlined the determination approval process for certain public charities by eliminating the advance ruling process for a section 501(c)(3) organization.
	33

 Completed an oversight review/approval process for preparer penalties to ensure uniform and consistent application of penalties. Established a single point of contact on return preparer penalties for all field personnel to ensure uniform and consistent application of penalties. Require approval is for all return preparer penalties to ensure uniform and consistent application. Continued efforts to remove or redact Social Security Numbers from outgoing correspondence. Completed an analysis of excluding all Social Security Administration recipients below certain income levels from the Federal Payment Levy Program. Results indicate excluding all Social Security Administration (SSA) recipients is not the correct approach. Initiated development of models with TAS to determine SSA recipients to exclude. Actions Planned or Underway for FY 2010 and Beyond: Implement a low-income filter that will exclude taxpayers that are more likely to 		INTERNAL REVENUE SERVICE Management Discussion and Analysis For the Fiscal Year Ended September 30, 2009
 Release forms for Build America Bonds and other tax credit bonds. Publish new IRM provisions to clarify the processes for handling rebate refund cases for Tax-Exempt Bonds. Streamline examination procedures for both walk-in closing agreements and closing agreements for exempt organizations. Expand Spanish language Small Business Tax Workshops to improve compliance. Continue to provide customers with access to tax law information on IRS.gov in an easily understandable format. Taxpayer Protection and Rights Actions Taken: Completed an oversight review/approval process for preparer penalties to ensure uniform and consistent application of penalties. Established a single point of contact on return preparer penalties for all field personnel to ensure uniform and consistent application of penalties. Established a single point of contact on return preparer penalties for all field personnel to ensure uniform and consistent application of penalties. Coordinate closely with business units to ensure uniform and consistent application. Coordinate closely with business units to ensure uniform and consistent application. Completed an analysis of excluding all Social Security Administration recipients below certain income levels from the Federal Payment Levy Program. Results indicate excluding all Social Security Administration (SSA) recipients is not the correct approach. Initiated development of models with TAS to determine SSA recipients to exclude. Actions Planned or Underway for FY 2010 and Beyond: Implement a low-income filter that will exclude taxpayers that are more likely to 		 Agreements to include tax-credit bonds and to streamline the program with standardized closing agreement settlement terms. Developed processes for allocating \$2.4 billion of ARRA provided Clean Renewable Energy Bonds (CREBS) and \$2 billion of Tribal Economic Development Bonds. Implemented the Build America Bond (BAB) and other ARRA tax credit bond provisions, including: Coordinating development of a new direct payment processing system. Development of a new return, Form 8038-CP, and instructions. Implementing new compliance programs related to BABs and other new forms of tax credit bonds. Conducting ARRA outreach presentations to groups that included underserved territories and tribes. Development of seven notices and educational documents related to the new provisions. Actions Planned or Underway for FY 2010 and Beyond: Finalize the allocations of \$2.4 billion of Clean Renewable Energy Bonds
 Actions Taken: Completed an oversight review/approval process for preparer penalties to ensure uniform and consistent application of penalties. Completed an oversight review/approval process for preparer penalties to ensure uniform and consistent application of penalties. Established a single point of contact on return preparer penalties for all field personnel to ensure uniform and consistent application of penalties. Established a single point of contact on return preparer penalties for all field personnel to ensure uniform and consistent application of penalties. Established a single point of contact on return preparer penalties for all field personnel to ensure uniform and consistent application. Coordinate closely with business units to ensure uniform and consistent application. Continued efforts to remove or redact Social Security Numbers from outgoing correspondence. Completed an analysis of excluding all Social Security Administration recipients below certain income levels from the Federal Payment Levy Program. Results indicate excluding all Social Security Administration (SSA) recipients is not the correct approach. Initiated development of models with TAS to determine SSA recipients to exclude. Actions Planned or Underway for FY 2010 and Beyond: Implement a low-income filter that will exclude taxpayers that are more likely to 		 (CREBS) and \$2 billion of Tribal Economic Development Bonds. Release forms for Build America Bonds and other tax credit bonds. Publish new IRM provisions to clarify the processes for handling rebate refund cases for Tax-Exempt Bonds. Streamline examination procedures for both walk-in closing agreements and closing agreements for exempt organizations. Expand Spanish language Small Business Tax Workshops to improve compliance. Continue to provide customers with access to tax law information on IRS.gov in
 Completed an oversight review/approval process for preparer penalties to ensure uniform and consistent application of penalties. Established a single point of contact on return preparer penalties for all field personnel to ensure uniform and consistent application of penalties. Require approval is for all return preparer penalty cases. Coordinate closely with business units to ensure uniform and consistent application. Continued efforts to remove or redact Social Security Numbers from outgoing correspondence. Completed an analysis of excluding all Social Security Administration recipients below certain income levels from the Federal Payment Levy Program. Results indicate excluding all Social Security Administration (SSA) recipients is not the correct approach. Initiated development of models with TAS to determine SSA recipients to exclude. Actions Planned or Underway for FY 2010 and Beyond: Implement a low-income filter that will exclude taxpayers that are more likely to 		Taxpayer Protection and Rights
experience a hardenp in herdeda in the redefait a ginetic zery i regram	The IRS has made significant progress in complying with the neternal Revenue Service Restructuring and Reform Act of 1998, and most provisions pertaining to taxpayer protection and rights have been implemented. Significant nanagement attention is still equired to ensure that emaining issues have been iddressed.	 Completed an oversight review/approval process for preparer penalties to ensure uniform and consistent application of penalties. Established a single point of contact on return preparer penalties for all field personnel to ensure uniform and consistent application of penalties. Require approval is for all return preparer penalty cases. Coordinate closely with business units to ensure uniform and consistent application. Continued efforts to remove or redact Social Security Numbers from outgoing correspondence. Completed an analysis of excluding all Social Security Administration recipients below certain income levels from the Federal Payment Levy Program. Results indicate excluding all Social Security (SA) recipients is not the correct approach. Initiated development of models with TAS to determine SSA recipients to exclude.

INTERNAL REVENUE SERVICE Management Discussion and Analysis For the Fiscal Year Ended September 30, 2009				
	 Identify parameters for contractors regarding the protection of taxpayer Personally Identifiable Information (PII) for inclusion in all publishing contracts. Complete and implement models to determine which SSA recipients to exclude from the Federal Payment Levy Program by FY 2011. Develop comprehensive set of return preparer recommendations and metrics to ensure uniform and high ethical standards of conduct for preparers. 			
Processing Return	s and Implementing Tax Law Changes During the Tax Filing Season			
The filing season remains a critical IRS program that impacts every American iaxpayer. Many programs, activities and resources have to be planned and managed effectively for the filing season to be successful.	 Actions Taken: Delivered a successful 2009 filing season, mitigating the impact of residual Economic Stimulus payment issues, deduction of real estate taxes for taxpayers who do not itemize deductions, and two versions of the First-Time Homebuyer Tax Credit (FTHBC) for homes purchased in 2008 and in 2009 resulting from the Emergency Economic Stabilization Act of 2008 and the 2009 ARRA. Processed 144.4 million individual returns and issued 111.4 million refunds totaling \$339.6 billion. Answered roughly 39 million calls from taxpayers to obtain information on new credits available to them. Processed 1.8 million automated telephone calls through the Toll-free Rebate Hotline for taxpayers to research the amount of their 2008 Economic Stimulus Payment for use in completing their returns. Provided two interactive online web application tools to assist taxpayers in calculating and claiming their recovery rebate credit - the Recovery Rebate Calculator and "How Much Was My 2008 Stimulus Payment?". These online applications served 56.4 million taxpayers. Reduced the size and age of adjustment inventory levels in order to attain a manageable inventory going inventory where appropriate to take advantage of trained resources. Best practices techniques were also shared between sites via weekly conference calls. Identified erroneous and fraudulent FTHBC claims through new programming and pre-refund filters that reject electronically filed returns claiming the credit when the following conditions were met: Claims in excess of the maximum allowable credit. Claims in excess of allowable amounts for those taxpayers with adjusted gross income exceeding income limitations. 			



Financial Statements



Internal Revenue Balance She As of September 30, 20 (In Milliom	et 009 and 2008		
	2009	2008	
Assets	2009	2008	-
Intragovernmental: Fund Balance with Treasury (Note 2) Due from Treasury (Note 6) Other Assets (Note 3)	\$ 2,46 4,03 14	1 3,064 7 186	
Total Intragovernmental Cash and Other Monetary Assets (Notes 4, 6) Federal Taxes Receivable, Net (Notes 5, 6) Property and Equipment, Net (Note 7) Other Assets (Note 3) Total Assets	6,64 29,00 1,09 1 \$ 36,81	3 133 0 29,000 4 1,159 2 17	-
			•
Liabilities Intragovernmental: Due to Treasury (Note 5) Other Liabilities (Note 8) Total Intragovernmental Federal Tax Refunds Payable Other Liabilities (Notes 8, 9)	\$ 29,00 20 29,20 4,03 1,65	8 197 8 29,197 1 3,064 9 1,685	
Total Liabilities Net Position	34,89	8 33,946	-
Unexpended Appropriations Cumulative Results of Operations Total Net Position	1,67 	7 162	-
Total Liabilities and Net Position	\$ 36,81		-
The accompanying notes are an integr			-

Statement of Ne For the Years Ended Septemb	er 30, 2009 and 2003	8	
(In Million			
Program	2	2009	 2008
Taxpayer Assistance and Education			
Gross Cost	\$	556	\$ 623
Earned Revenue		(5)	 (6)
Net Cost of Program		551	617
Filing and Account Services Gross Cost		3,950	3,602
Earned Revenue		(68)	 (61)
Net Cost of Program		3,882	 3,541
Compliance			
Gross Cost Earned Revenue		8,175 (295)	8,136 (285)
Net Cost of Program		7,880	 7,851
Administration of Tax Credit Programs			
Gross Cost		190	184
Earned Revenue		- 190	 - 184
Net Cost of Program		190	104
Net Cost of Operations (Note 11)	\$	12,503	\$ 12,193

Internal Revenue Service Statement of Changes in Net Position For the Years Ended September 30, 2009 and 2008

(In Millions)

	2009				2008			
	Res	ulative ults of rations		expended opriations	Re	mulative sults of erations		expended ropriations
Beginning Balances	\$	162	\$	1,523	\$	284	\$	1,482
Budgetary Financing Sources:								
Appropriations Received				11,603				11,095
Appropriations Transferred In/Out				130				18
Other Adjustments				(112)				(68)
Appropriations Used		11,469		(11,469)		11,004		(11,004)
Transfers In Without Reimbursement - Earmarked Funds		10				13		
Other Financing Sources:								
Imputed Financing		1,123				1,067		
Transfers In/Out Without Reimbursement		21				30		
Transfers to General Fund		(45)				(43)		
Total Financing Sources		12,578		152		12,071		41
Net Cost of Operations		(12,503)				(12,193)		
Net Change		75		152		(122)		41
Ending Balances	\$	237	\$	1,675	\$	162	\$	1,523

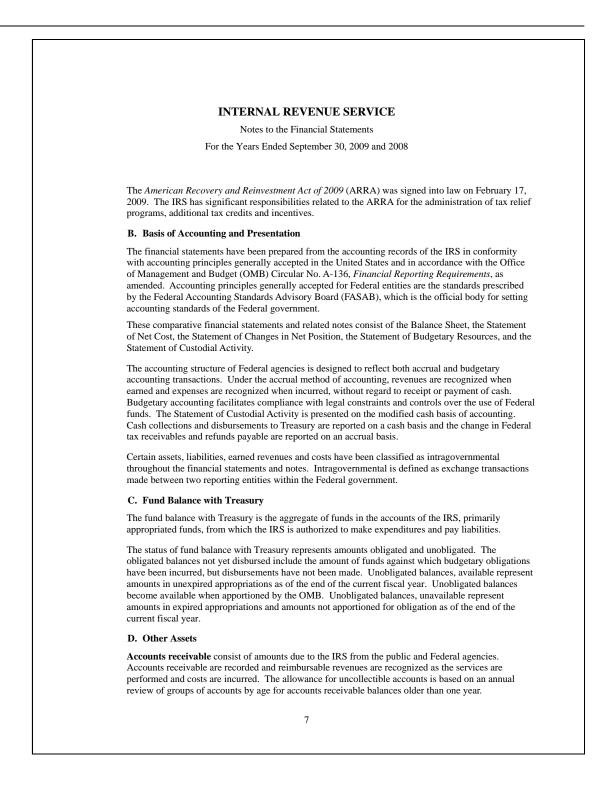
The accompanying notes are an integral part of these statements.

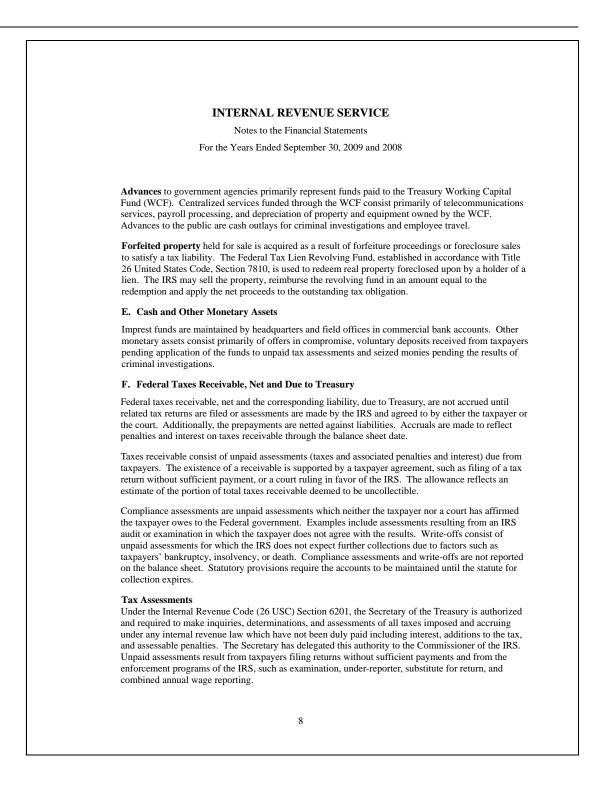
3

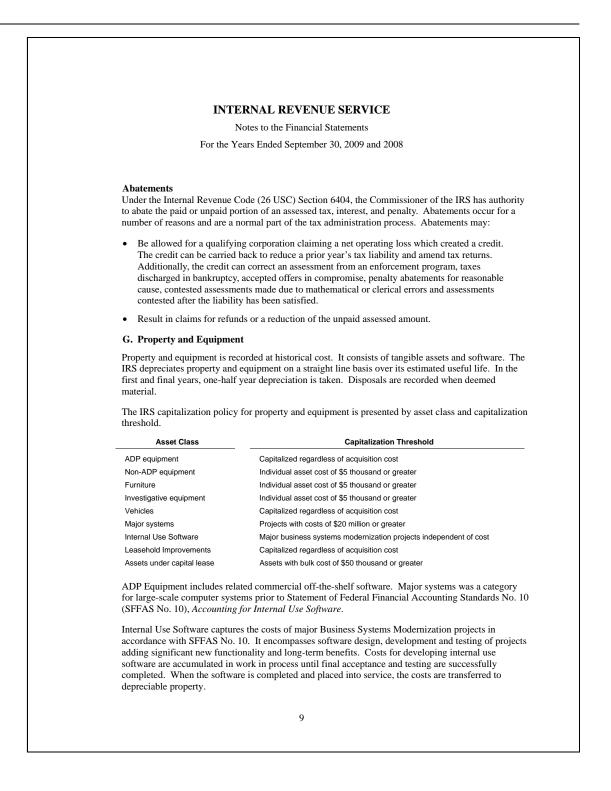
\$	2009		
	2009		
\$			2008
	690 94 11,851	\$	664 106 11,296
\$	130 130 (112) 12,783	\$	11,290 158 18 (68) 12,174
æ	12,703	æ	12,174
\$	11,896 384 503	\$	11,484 224 466
\$	12,783	\$	12,174
\$	1,394 11,896 (11,624) (94) 15 1,587	\$	1,427 11,484 (11,388) (106) (23) 1,394
φ	1,307	φ	1,374
\$	11,624 (144) (233)	\$	11,388 (136) (201)
\$	11,247	\$	11,051

(In Billions) Revenue Activity Collections of Federal Tax Revenue (Note 13) Individual Income, FICA/SECA, and Other Corporate Income Excise Estate and Gift Railroad Retirement Federal Unemployment Cotal Collections of Federal Tax Revenue Increase in Federal Taxes Receivable, Net Total Federal Tax Revenue Distribution of Federal Tax Revenue to Treasury Increase in Amount Due to Treasury Cotal Disposition of Federal Tax Revenue Net Federal Revenue Activity	\$ \$ \$	2,036 225 47 25 5 7 2,345 2,345 2,345	\$ \$	2,295 354 52 30 5 7 2,743 3 2,746 2,743 3
Collections of Federal Tax Revenue (Note 13) Individual Income, FICA/SECA, and Other Corporate Income Excise Estate and Gift Railroad Retirement Federal Unemployment Total Collections of Federal Tax Revenue Increase in Federal Taxes Receivable, Net Total Federal Tax Revenue Distribution of Federal Tax Revenue to Treasury Increase in Amount Due to Treasury Total Disposition of Federal Tax Revenue	\$ \$	2,036 225 47 25 5 7 2,345 2,345 2,345	\$	2,295 354 52 30 5 7 2,743 3 2,746
Collections of Federal Tax Revenue (Note 13) Individual Income, FICA/SECA, and Other Corporate Income Excise Estate and Gift Railroad Retirement Federal Unemployment Total Collections of Federal Tax Revenue Increase in Federal Taxes Receivable, Net Total Federal Tax Revenue Distribution of Federal Tax Revenue to Treasury Increase in Amount Due to Treasury Total Disposition of Federal Tax Revenue	\$	225 47 25 5 7 2,345 2,345 2,345	\$	354 52 30 5 7 2,743 3 2,746 2,743
Individual Income, FICA/SECA, and Other Corporate Income Excise Estate and Gift Railroad Retirement Federal Unemployment Total Collections of Federal Tax Revenue Increase in Federal Taxes Receivable, Net Total Federal Tax Revenue Distribution of Federal Tax Revenue to Treasury Increase in Amount Due to Treasury Total Disposition of Federal Tax Revenue	\$	225 47 25 5 7 2,345 2,345 2,345	\$	354 52 30 5 7 2,743 3 2,746 2,743
Corporate Income Excise Estate and Gift Railroad Retirement Federal Unemployment Total Collections of Federal Tax Revenue Increase in Federal Taxes Receivable, Net Total Federal Tax Revenue Distribution of Federal Tax Revenue to Treasury Increase in Amount Due to Treasury Total Disposition of Federal Tax Revenue	\$	225 47 25 5 7 2,345 2,345 2,345	\$	354 52 30 5 7 2,743 3 2,746 2,743
Excise Estate and Gift Railroad Retirement Federal Unemployment Total Collections of Federal Tax Revenue Increase in Federal Taxes Receivable, Net Total Federal Tax Revenue Distribution of Federal Tax Revenue to Treasury Increase in Amount Due to Treasury Total Disposition of Federal Tax Revenue	<u>.</u>	47 25 5 7 2,345 2,345 2,345		52 30 5 7 2,743 3 2,746 2,743
Estate and Gift Railroad Retirement Federal Unemployment Total Collections of Federal Tax Revenue Increase in Federal Taxes Receivable, Net Total Federal Tax Revenue Distribution of Federal Tax Revenue to Treasury Increase in Amount Due to Treasury Total Disposition of Federal Tax Revenue	<u>.</u>	25 5 7 2,345 2,345 2,345		30 5 7 2,743 3 2,746 2,743
Railroad Retirement Federal Unemployment Total Collections of Federal Tax Revenue Increase in Federal Taxes Receivable, Net Total Federal Tax Revenue Distribution of Federal Tax Revenue to Treasury Increase in Amount Due to Treasury Total Disposition of Federal Tax Revenue	<u>.</u>	5 7 2,345 - 2,345 2,345 -		5 7 2,743 3 2,746 2,743
Total Collections of Federal Tax Revenue Increase in Federal Taxes Receivable, Net Total Federal Tax Revenue Distribution of Federal Tax Revenue to Treasury Increase in Amount Due to Treasury Total Disposition of Federal Tax Revenue	<u>.</u>	2,345 2,345 2,345		2,743 3 2,746 2,743
Increase in Federal Taxes Receivable, Net Total Federal Tax Revenue Distribution of Federal Tax Revenue to Treasury Increase in Amount Due to Treasury Total Disposition of Federal Tax Revenue	<u>.</u>	 2,345 2,345 		3 2,746 2,743
Total Federal Tax Revenue Distribution of Federal Tax Revenue to Treasury Increase in Amount Due to Treasury Total Disposition of Federal Tax Revenue	<u>.</u>	2,345		2,746 2,743
Distribution of Federal Tax Revenue to Treasury Increase in Amount Due to Treasury Total Disposition of Federal Tax Revenue	<u>.</u>	2,345		2,743
Increase in Amount Due to Treasury Total Disposition of Federal Tax Revenue	\$	-	\$	
Increase in Amount Due to Treasury Total Disposition of Federal Tax Revenue	\$	-	\$	
Total Disposition of Federal Tax Revenue				3
•	\$	2 2 4 5		
•	\$	2,343		2,746
······································		-	\$	-
Federal Tax Refund Activity				
Total Refunds of Federal Taxes (Note 14)	\$	438	\$	426
Appropriations Used for Refund of Federal Taxes	Ŷ	(438)	Ψ	(426)
Net Federal Tax Refund Activity	\$	-	\$	
The accompanying notes are an integral part	t of these state	ements.		

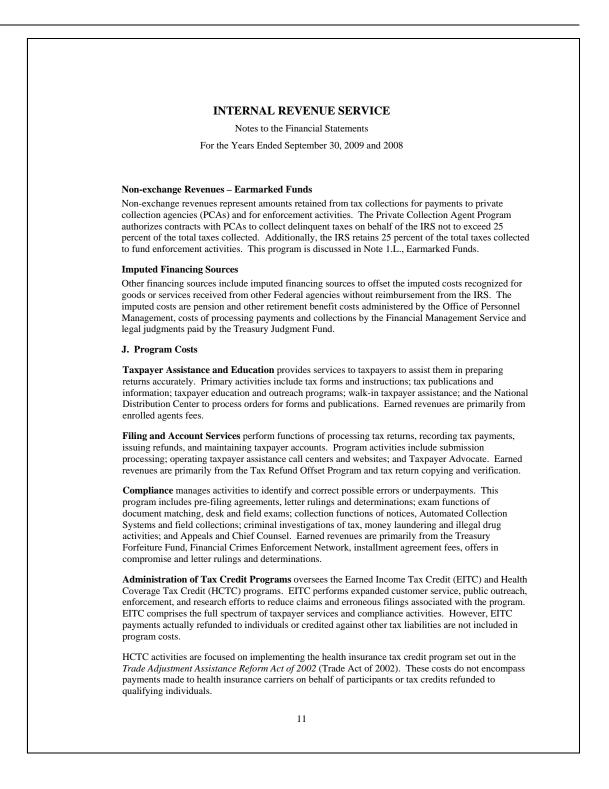
	INTERNAL REVENUE SERVICE
	Notes to the Financial Statements
	For the Years Ended September 30, 2009 and 2008
Note 1.	Summary of Significant Accounting Policies
	A. Reporting Entity
	The Internal Revenue Service (IRS) is a bureau of the U.S. Department of the Treasury (Treasury). The IRS originated in 1862, when Congress established the Office of the Commissioner of the Internal Revenue. In 1952, the Bureau was reorganized by Congress and became the Internal Revenue Service in 1953.
	The mission of the IRS is to provide America's taxpayers with top-quality service by helping them understand and meet their tax responsibilities and by applying the tax law with integrity and fairness to all.
	The organizational structure of the IRS consists of organizations and major programs which administer the tax laws and collect 96 percent of the revenues funding the Federal government.
	Organizations
	 Operating Divisions Functional Divisions Support Divisions
	There are four operating divisions. Wage and Investment (W&I) provides customer support, submission processing and compliance activities with respect to individuals with wage and investment income. Small Business and Self-Employed (SBSE) administers compliance activities with respect to small businesses, self-employed individuals and others with income from sources other than wages. Tax-Exempt and Government Entities (TEGE) oversees employee plans, tax exempt organizations, and government entities in complying with tax laws and regulations. Large and Mid-Size Business (LMSB) serves corporations, subchapter S corporations, and partnerships with assets greater than \$10 million on complex issues involving tax law and accounting principles.
	The five functional divisions are Appeals, Criminal Investigation, Communications and Liaison, Taxpayer Advocate Service and the IRS Chief Counsel. These divisions provide enforcement services supporting both internal and external operations. They are independent of the operating divisions and other units of the IRS. National Taxpayer Advocate Service reports directly to Congress and the IRS Chief Counsel reports to the Secretary of the Treasury.
	The seven support divisions are Modernization and Information Technology Services, Agency Wide Shared Services, Stewardship, Wage & Investment Stewardship, Executive Leadership and Direction, Human Capital Office and Chief Financial Officer. These divisions provide shared services support to all the IRS organizations.
	Major Programs
	 Taxpayer Assistance and Education Filing and Account Services Administration of Tax Credit Programs The major programs are discussed in Note 1. J., Program Costs.

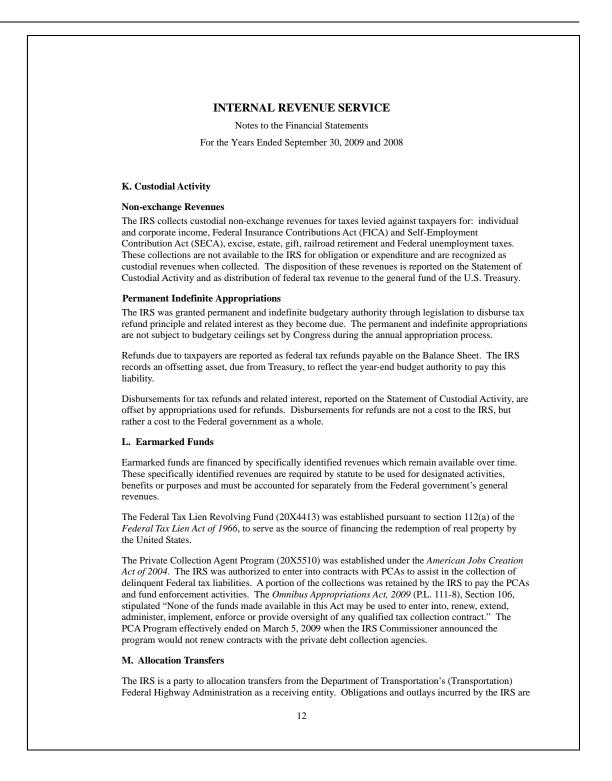


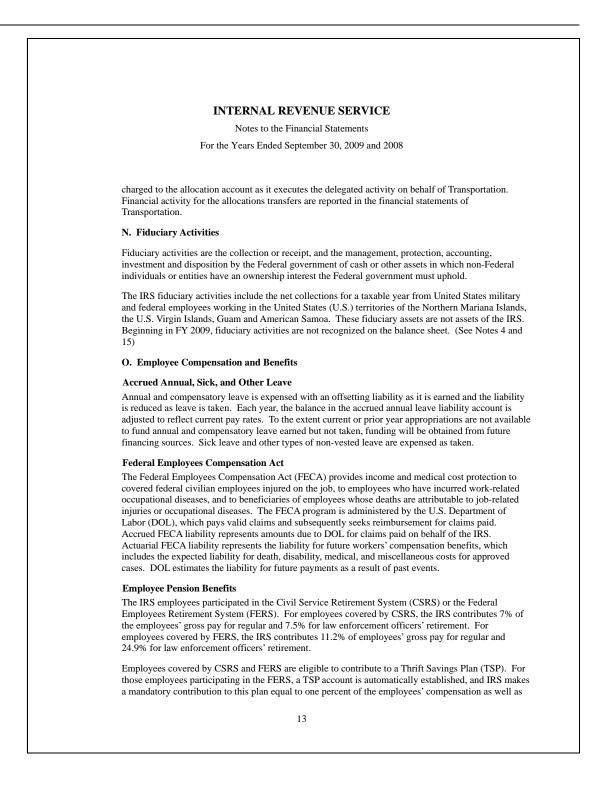


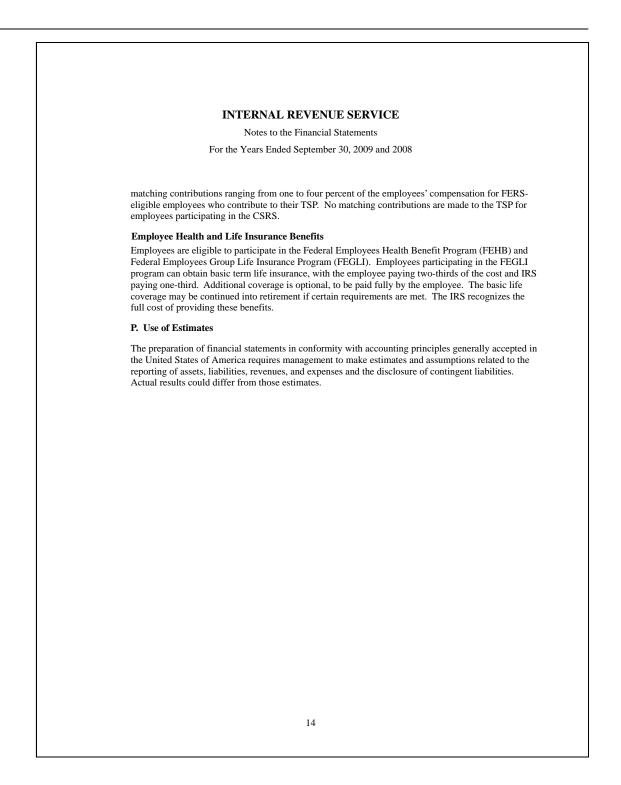


INTERNAL	A REVENUE SERVICE
Notes to t	he Financial Statements
For the Years End	ed September 30, 2009 and 2008
H. Federal Tax Refunds Payable a	nd Due from Treasury
	funded liability and is offset with a corresponding asset due fro Freasury to designate approved funding to pay year-end tax
I. Financing Sources and Revenue	s
Appropriations Received	
The IRS receives the majority of its fu available for use within statutory limit	inding through annual, multi-year, and no-year appropriations is for operating and capital expenditures. Appropriations are arces when the related expenses are incurred.
Appropriations	
Taxpayer Services	Operations Support
• Enforcement	Other Appropriations
	r the direct costs of the Taxpayer Assistance and Education and ams discussed in Note 1. J., Program Costs.
	he direct costs of the Compliance Program discussed in Note 1. nds the direct costs of administration of the Earned Income Tax
and direction; shared service support f and postage; headquarters activities su	et costs of all programs. Activities include executive planning or facilities, rent, utilities and security; procurement, printing ich as strategic planning, finance, human resources and Equal d statistics of income; and information systems, data processing
Recovery Act and Health and Insurand planning and capital asset acquisition Additionally, BSM is obligated pursua Expenses - Recovery Act supports the programs of the ARRA. Health and Ir insurance and refundable tax credits to	ess Systems Modernization (BSM), Administrative Expenses - ce Tax Credit Administration. BSM provides resources for the of information technology to modernize the business systems. unt to an expenditure plan approved by Congress. Administrative funding for the administration of new and expanded tax credit issurance Tax Credit Administration provides funding for health o qualified individuals. Additional funding was included by the ne health insurance tax credit under the <i>Trade Adjustment</i> <i>nent Act of 2009</i> .
Exchange Revenues	
Exchange revenues recognized by the are recognized as the result of costs in	IRS represent reimbursements and user fees. Reimbursements curred for services performed for Federal agencies or the public fees are derived from transactions with the public and are l.









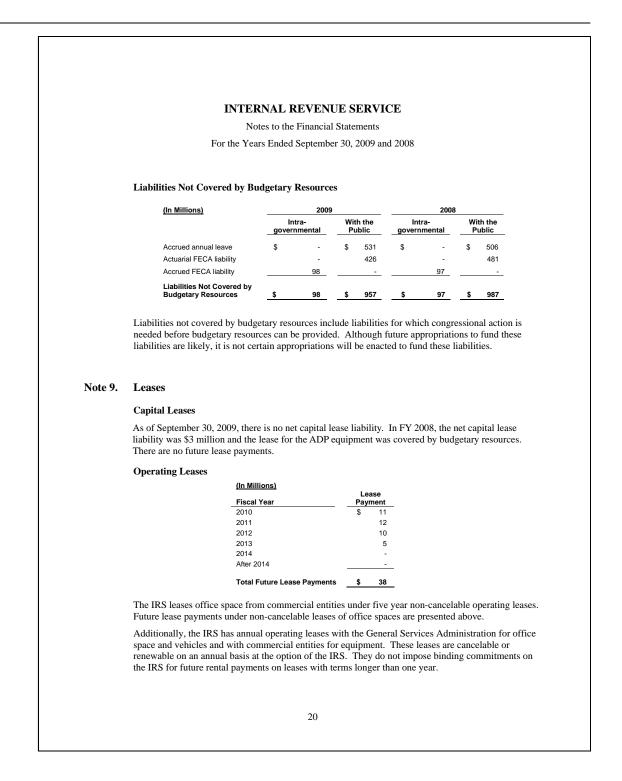
			AL REVE				2		
		Notes t	to the Finan	cial S	tateme	ents			
	For the Y	Years E	nded Septe	mber (30, 20	09 and 2	008		
Note 2.	Fund Balance with Tre	asury							
	(In Millions)				2009		2	008	
	General Funds				\$	2,300	\$	1,986	
	Special Funds					158		82	
	Revolving Funds					6		5	
	Other Funds					(1)		(1)	
	Fund Balance with T	reasury			\$	2,463	\$	2,072	
	<u>(In Millions)</u>	<u>(In Millions)</u>				2009	2	2008	
	Unobligated balances:								
	Available				\$	384	\$	224	
	Unavailable					503		466	
	Obligated Balance not		ursed			1,586		1,394	
	Non-Budgetary FBWT					(10)		(12)	
	Status of Fund Balan	ce with	Treasury		\$	2,463	\$	2,072	
Note 3.	Other Assets								
	<u>(In Millions)</u>		2009 Intra-			<u> </u>		800	
			ntra- rnmental		n the blic		ntra- nmental		h the Iblic
	Advances	\$	117	\$	7	\$	137	\$	9
	Accounts receivable, net		26		3		45		5
	Forfeited property held for sale Clearing accounts		- 4		2		- 4		3
	Other Assets	\$	147	\$	12	\$	186		17
Note 4.	Cash and Other Monet	ary As	ssets						
	(In Millions)			_	200		2008		
	Imprest Fund Other monetary assets				\$	4 59	\$ 1	4 29	
	Cash and Other Monetary Assets			_	\$	63	\$ 1		
	In FY 2009, fiduciary assets are not recognized on the balance sheet. In FY 2008, c assets included fiduciary cash totaling \$9 million.								other monetary
	,		3						

	INT	ERNAL REVE	NUE SEI	RVICE	2		
		Notes to the Finance	cial Stateme	nts			
	For the Y	Years Ended Septen	nber 30, 200	09 and 2	008		
Note 5.	Federal Towar Dessivel	la National Duo	40 Tuong				
note 5.	Federal Taxes Receivat	Die, Net and Due	to Treast	шу			
	<u>(In Billions)</u>	abla	<u>2</u> \$	009 128	<u>200</u> \$)8 112	
	Federal taxes receiva Allowance for uncolle	able ectible taxes receivable		(99)	φ	(83)	
	Federal taxes receiv Due to Treasury	vable, net and	\$	29	\$	29	
Note 6	Non-entity Assets		ansierred to	Treasur	y when c	collected.	tes
Note 6.	Non-entity Assets (In Millions)	2009			200	98	tes
Note 6.	<u>(In Millions)</u>	2009 Intra- governmental	With the Public	lı gove	20(ntra- nmental	08 With the Public	ies
Note 6.		2009 	With the	 Ii)8 With the	ces
Note 6.	<u>(In Millions)</u> Due from Treasury Federal taxes receivable, net	2009 Intra- governmental \$ 4,031 -	With the Public \$ - 29,000	lı gove	200 ntra- nmental 3,064 -	08 With the Public \$ - 29,000	ies

		NAL REV	ENU	JE SER	VICI	Ξ				
	Note	es to the Fina	ncial	Statemer	nts					
	For the Years	s Ended Sept	embe	r 30, 200	9 and 2	2008				
Note 7.	Property and Equipment	Useful					20	09 Net	20(08 Ne
	<u>(In Millions)</u>	Life (Years)		Cost		umulated reciation	E	Book alue	E	Book alue
	ADP assets	3 to 7	\$	1,522	\$	(1,111)	\$	411	\$	43
	Internal use software	3 to 7		969		(540)		429		3
	Leasehold improvements	10		397		(258)		139		1
	Major systems	7		422		(422)		-		
	Internal use software - work in process			75		-		75		17
	Vehicles	5		64		(37)		27		;
	Furniture and non-ADP equipment	8 to 10		37		(25)		12		
	Assets under capital lease	4		19		(19)		-		
	Investigative equipment	10		8		(7)		1		
	Property and Equipment		\$	3,513	\$	(2,419)	\$	1,094	\$	1,1
	 Modernized E-File is an Current Customer Access 						aa tha	mostor	filos f	or
	Current Customer Account taxpayer accounts.Account Management Set	unt Data Eng ervices (AM	ine (C S) is a	ADE) is	a proje which e	ect to replacestablishes	the fo	oundation	ı for ı	majo
	 Current Customer Accoutaxpayer accounts. Account Management Succompliance programs by issue enhanced notices a 	unt Data Eng ervices (AM providing th and deliver in	ine (C S) is a ne app nprove	ADE) is project v lications ed custon	a proje which e to mor ner sup	ect to replace establishes hitor and in port and fu	the fo terfac inctio	oundation e with ta nality.	ı for ı	majo
	 Current Customer Accoutaxpayer accounts. Account Management Succompliance programs by issue enhanced notices a Integrated Financial Sys 	unt Data Eng ervices (AMS providing th nd deliver in tem (IFS) is p	ine (C S) is a ne app nprove the IR	ADE) is project v lications ed custon S admini	a proje which e to mor ner sup istrative	ect to replace establishes hitor and in port and fu e financial	the fo terfac inction syster	oundation te with ta nality. m.	n for 1 1xpay	majo ers,
	 Current Customer Accoutaxpayer accounts. Account Management Succompliance programs by issue enhanced notices a Integrated Financial Sys E-Services is a system o 	Int Data Eng ervices (AMS providing th ind deliver in tem (IFS) is to f web-based	ine (C S) is a ne app nprove the IR produ	ADE) is project v lications ed custon S admini cts and s	a proje which e to mor ner sup istrative ervices	ect to replace establishes nitor and in port and fu e financial for tax pra	the fo terfac inction system actition	oundation te with tan ality. n. ners and	n for 1 1xpay the p	majo ers,
	 Current Customer Account taxpayer accounts. Account Management Si compliance programs by issue enhanced notices a Integrated Financial Sys E-Services is a system o Enterprise Systems Man 	int Data Eng ervices (AMS providing th nd deliver in tem (IFS) is f web-based agement (ES	ine (C S) is a ne app nprove the IR produ M) is	ADE) is project v lications ed custon S admini cts and s	a proje which e to mor ner sup istrative ervices	ect to replace establishes nitor and in port and fu e financial for tax pra	the fo terfac inction system actition	oundation te with tan ality. n. ners and	n for 1 1xpay the p	majo ers,
	 Current Customer Account taxpayer accounts. Account Management Succompliance programs by issue enhanced notices a Integrated Financial Sys E-Services is a system o Enterprise Systems Man monitoring and network 	unt Data Eng ervices (AMS 7 providing th nd deliver in tem (IFS) is 1 f web-based agement (ES management	ine (C S) is a ne app nprove the IR produ M) is t.	ADE) is project v lications ed custom S admini cts and s an infras	a proje which e to mor ner sup istrative ervices structur	ect to replace establishes nitor and in port and fue e financial for tax pra e system at	the fo terfac inction system actition llowir	oundation we with tanality. m. ners and ng remot	n for 1 axpay the p e	majo ers, oubli
	 Current Customer Accoutaxpayer accounts. Account Management Scompliance programs by issue enhanced notices a Integrated Financial Sys E-Services is a system o Enterprise Systems Man monitoring and network Security and Technology 	unt Data Eng ervices (AMS 7 providing th nd deliver in tem (IFS) is 1 f web-based agement (ES management	ine (C S) is a ne app nprove the IR produ M) is t.	ADE) is project v lications ed custom S admini cts and s an infras	a proje which e to mor ner sup istrative ervices structur	ect to replace establishes nitor and in port and fue e financial for tax pra e system at	the fo terfac inction system actition llowir	oundation we with tanality. m. ners and ng remot	n for 1 axpay the p e	majo ers, oubli
	 Current Customer Account taxpayer accounts. Account Management Secompliance programs by issue enhanced notices a Integrated Financial Sys E-Services is a system o Enterprise Systems Man monitoring and network Security and Technology technology security. 	unt Data Eng ervices (AMS ¹ providing th nd deliver in tem (IFS) is i f web-based agement (ES management y Infrastructu	ine (C S) is a ne app nprove the IR produ M) is t. ure Re	ADE) is project v lications ed custom S admini cts and s an infras lease (ST	a proje which e to mor ner sup istrative ervices structur FIR) is	ect to replace establishes hitor and in port and fu e financial for tax pra e system al the infrastr	the fo terfac inction system actition llowir	oundation we with tanality. m. ners and ng remot	n for 1 axpay the p e	majo ers, oubli
	 Current Customer Account taxpayer accounts. Account Management Secompliance programs by issue enhanced notices a Integrated Financial Sys E-Services is a system o Enterprise Systems Man monitoring and network Security and Technology technology security. Customer Communication 	unt Data Eng providing th nd deliver in tem (IFS) is i f web-based agement (ES management y Infrastructu ons is a custo	ine (C S) is a ne app nprove the IR produ M) is t. ure Re	ADE) is project v lications ed custon S admini cts and s an infras lease (ST ervice te	a proje which e to mor ner sup istrative ervices structur FIR) is lephone	ect to replace establishes hitor and in port and fu e financial for tax pra e system al the infrastr e system.	the fo terfac inction system actition llowin ucture	oundation e with tanality. n. ners and ng remot e for info	the p the p e	majo ers, oubl
	 Current Customer Accoutaxpayer accounts. Account Management Scompliance programs by issue enhanced notices a Integrated Financial Sys E-Services is a system o Enterprise Systems Man monitoring and network Security and Technology technology security. Customer Communication Internet Refund Fact of J 	unt Data Eng ervices (AMS providing th ind deliver in tem (IFS) is i f web-based agement (ES management y Infrastructu ons is a custo Filing allows	ine (C S) is a ne app prove the IR produ M) is t. ure Re omer s taxpa	CADE) is project v lications ed custon S admini cts and s an infras lease (ST ervice tel vyers to re	a proje which e to mor ner sup istrative ervices structur FIR) is lephone eview t	ect to replace establishes nitor and in port and fue e financial for tax pra e system al the infrastr e system. he status o	the fo terfac inction system actition llowin ucture f thein	oundation e with ta nality. n. ners and ng remot e for info	the p the p e	majo ers, vubl
	 Current Customer Accoutaxpayer accounts. Account Management Scompliance programs by issue enhanced notices a Integrated Financial Sys E-Services is a system o Enterprise Systems Man monitoring and network Security and Technology technology security. Customer Communication Internet Refund Fact of J Redesign Revenue and A 	unt Data Eng ervices (AM: providing th ind deliver in tem (IFS) is i f web-based agement (ES management y Infrastructu ons is a custo Filing allows Accounting S	ine (C S) is a ne app prove the IR produ M) is t. ure Re taxpa ystem	CADE) is project v lications ed custon S admini cts and s an infras lease (ST ervice tel vyers to re (RRAC	a proje which e to mor ner sup istrative ervices structur FIR) is lephone eview t S) will	ect to replace establishes nitor and in port and fue financial for tax pra- e system al the infrastr e system. he status o add enhand	the fo terfac inction system actition llowir ucture f thein cemer	oundation e with ta nality. n. ners and ng remot e for info c refund. nts to fin	the p the p ormati	majo ers, oubl ion
	 Current Customer Account taxpayer accounts. Account Management S. compliance programs by issue enhanced notices a Integrated Financial Sys E-Services is a system o Enterprise Systems Man monitoring and network Security and Technology technology security. Customer Communicatie Internet Refund Fact of J Redesign Revenue and A reporting of taxpayer recommunicational security and taxpayer recommunicational security and taxpayer recommendational security and the secur	Int Data Eng ervices (AMS y providing th and deliver in tem (IFS) is i f web-based agement (ES management y Infrastructur ons is a custo Filing allows Accounting S ceipts and add	ine (C S) is a ne app prove the IR produ M) is t. ure Re taxpa ystem	CADE) is project v lications ed custon S admini cts and s an infras lease (ST ervice tel vyers to re (RRAC	a proje which e to mor ner sup istrative ervices structur FIR) is lephone eview t S) will	ect to replace establishes nitor and in port and fue financial for tax pra- e system al the infrastr e system. he status o add enhand	the fo terfac inction system actition llowir ucture f thein cemer	oundation e with ta nality. n. ners and ng remot e for info c refund. nts to fin	the p the p ormati	majo ers, uubli ion
	 Current Customer Account taxpayer accounts. Account Management Si compliance programs by issue enhanced notices a Integrated Financial Sys E-Services is a system o Enterprise Systems Man monitoring and network Security and Technology technology security. Customer Communicatie Internet Refund Fact of 1 Redesign Revenue and A reporting of taxpayer rec subsidiary ledger (CDDI 	ant Data Eng ervices (AMS y providing th and deliver in tem (IFS) is i f web-based agement (ES management y Infrastructur ons is a custo Filing allows Accounting S ceipts and ado B).	ine (C S) is a ne app nprove the IR produ M) is t. ure Re taxpa ystem d trace	CADE) is project v lications ed custom S admini- cts and s an infras lease (ST ervice te yers to r (RRAC, eability b	a proje which e to mor ner sup istrative ervices structur FIR) is lephone eview t S) will between	ect to replace establishes hitor and in port and fu e financial for tax pra- e system al the infrastr e system. he status o add enhanor summary	the fo terfac inction system actitio llowin ucture f thein cemer record	oundation e with ta nality. n. ners and ng remot e for info e for info refund. nts to fin ds and th	the p e ormati ancia	majo ers, vubli ion 1 aileo
	 Current Customer Account taxpayer accounts. Account Management S. compliance programs by issue enhanced notices a Integrated Financial Sys E-Services is a system o Enterprise Systems Man monitoring and network Security and Technology technology security. Customer Communicatie Internet Refund Fact of J Redesign Revenue and A reporting of taxpayer recommunicational security and taxpayer recommunicational security and taxpayer recommendational security and the secur	unt Data Eng ervices (AM! y providing th and deliver in tem (IFS) is t f web-based agement (ES management y Infrastructur ons is a custor Filing allows reipts and ado B). tabase (CDD	ine (C S) is a ne app nprove the IR produ M) is t. mer Re omer s taxpa ystem d trace	CADE) is project v lications ed custon S admini cts and s an infras lease (ST ervice tel pyers to ru (RRAC) eability b the subsi	a proje which e to mor ner sup istrative ervices structur FIR) is lephone eview t S) will between diary le	ect to replace establishes nitor and in port and fu e financial for tax pra- e system al the infrastr e system. he status o add enhand a summary edger for R	the fo terfac inction system actitio llowin ucture f thein cemer record RAC	oundation e with ta nality. n. ners and ng remot e for info r refund. ts to fin ds and th S which	the p e ormati ancia	majo ers, vubli ion 1 aileo
	 Current Customer Account taxpayer accounts. Account Management St compliance programs by issue enhanced notices a Integrated Financial Sys E-Services is a system o Enterprise Systems Man monitoring and network Security and Technology technology security. Customer Communication Internet Refund Fact of 1 Redesign Revenue and A reporting of taxpayer recubisidiary ledger (CDD) The Custodial Detail Da 	int Data Eng ervices (AMS y providing th ind deliver in tem (IFS) is i f web-based agement (ES management y Infrastructu ons is a custo Filing allows Accounting S seipts and add B). tabase (CDD for custodial ing & Payme	ine (C S) is a app pprove the IR produ M) is t. ure Re staxpa ystem d trace B) is finan	CADE) is project v lications ed custom S admini- cts and s an infras lease (ST ervice tel vyers to r (RRAC, eability b the subsi icial man mpliance	a proje which e to mor- mer sup istrative ervices structur FIR) is lephone eview t S) will setween diary le agement e softwa	ect to replace establishes nitor and in port and fu e financial for tax pra- e system al the infrastr e system. he status o add enhand summary edger for R nt and repo- are system.	the fo terfac inction system ctitio llowir ucture f thein cemer record RAC: rting.	oundation e with ta nality. n. mers and g remot e for info refund. tts to fin ds and th S which	n for 1 ixpay the p e ormati ancia e det: provi	maj ers, oubl ion l aile des

3.7	NAL	REVE	ENUE	SERVIO	CE			
No	tes to tl	he Finan	cial Sta	tements				
For the Year	rs Ende	ed Septe	mber 30), 2009 and	1 200	8		
Deployed Internal Use Softwa	re							
<u>(In Millions)</u>		Cost		mulated	E	09 Net 3ook /alue		8 N ool
Current CADE	\$	267	\$	(82)	\$	185	\$	
Modernized E-File	Ŷ	183	Ŷ	(113)	Ŷ	70	Ŷ	
Integrated Financial System		147		(94)		53		
E-Services		141		(111)		30		
AMS		79		(3)		76		
STIR		76		(71)		5		
Customer Communications		25		(25)		-		
Enterprise Systems Management		16		(15)		1		
Internet Refund Fact of Filing		15		(14)		1		
CDDB		8		(1)		7		
Other		12		(11)		1		
Filing & Payment Compliance		-				<u> </u>		
Deployed Internal Use Software	\$	969	\$	(540)	\$	429	\$	3
Work in Process Internal Use (In Millions)		-		2002		200	0	
				2009		200		
Modernized E File Current CADE				\$ 4 2		\$	14 108	
RRACS					3 3		- 801	
AMS					-		48	
CDDB					-		2	
	Use So	oftware		\$7	5	\$ 1	72	

ote 8.	Notes to the For the Years Ended				VICE		
Note 8.	For the Years Ended	Septe	ncial Sta	temen	ts		
lote 8.		-	mber 30	0, 2009	9 and 200	8	
	Liabilities						
	Other Liabilities						
					2009		
	<u>(In Millions)</u>	Cı	irrent	Non	-Current		Total
	Intragovernmental: Accrued payroll and benefits	\$	80	\$	-	\$	80
	Accrued FECA liability		43		55		98
	Accrued expense		30		-		30
	Other Liabilities	\$	153	\$	55	\$	208
	With the Public:						
	Accrued annual leave	\$	531	\$	-	\$	531
	Actuarial FECA liability		-		426		426
	Accrued payroll and benefits		340		-		340
	Accrued expenses Liability for Deposit Funds and Clearing		215		-		215
	Accounts		62		-		62
	Accounts payable		85		-		85
	Other Liabilities	\$	1,233	\$	426	\$	1,659
					2008		
	(In Millions)	C	irrent	Non	-Current		
							Total
					ourrent	—	Total
	Intragovernmental: Accrued payroll and benefits	\$	67	\$	-	\$	Total 67
	Intragovernmental: Accrued payroll and benefits Accrued FECA liability		67 42			\$	
	Intragovernmental: Accrued payroll and benefits				-	\$	67
	Intragovernmental: Accrued payroll and benefits Accrued FECA liability		42		- 55	\$	67 97
	Intragovernmental: Accrued payroll and benefits Accrued FECA liability Accrued expenses	\$	42 33	\$	- 55 -		67 97 33
	Intragovernmental: Accrued payroll and benefits Accrued FECA liability Accrued expenses Other Liabilities	\$	42 33	\$	- 55 -		67 97 33
	Intragovernmental: Accrued payroll and benefits Accrued FECA liability Accrued expenses Other Liabilities With the Public: Accrued annual leave Actuarial FECA liability	\$ \$	42 33 142 506 -	\$ \$	- 55 - 55	\$	67 97 33 197 506 481
	Intragovernmental: Accrued payroll and benefits Accrued FECA liability Accrued expenses Other Liabilities With the Public: Accrued annual leave Actuarial FECA liability Accrued payroll and benefits	\$ \$	42 33 142 506 - 290	\$ \$	- 55 - 55 - 481 -	\$	67 97 33 197 506 481 290
	Intragovernmental: Accrued payroll and benefits Accrued FECA liability Accrued expenses Other Liabilities With the Public: Accrued annual leave Actuarial FECA liability Accrued payroll and benefits Accrued expenses	\$ \$	42 33 142 506 -	\$ \$	- 55 - 55 -	\$	67 97 33 197 506 481
	Intragovernmental: Accrued payroll and benefits Accrued FECA liability Accrued expenses Other Liabilities With the Public: Accrued annual leave Actuarial FECA liability Accrued payroll and benefits Accrued expenses Liability for Deposit Funds and Clearing	\$ \$	42 33 142 506 - 290 221	\$ \$	- 55 - 55 - 481 -	\$	67 97 33 197 506 481 290 221
	Intragovernmental: Accrued payroll and benefits Accrued FECA liability Accrued expenses Other Liabilities With the Public: Accrued annual leave Actuarial FECA liability Accrued payroll and benefits Accrued expenses	\$ \$	42 33 142 506 - 290	\$ \$	- 55 - 55 - 481 -	\$	67 97 33 197 506 481 290
	Intragovernmental: Accrued payroll and benefits Accrued FECA liability Accrued expenses Other Liabilities With the Public: Accrued annual leave Actuarial FECA liability Accrued payroll and benefits Accrued expenses Liability for Deposit Funds and Clearing Accrunts	\$ \$	42 33 142 506 - 290 221 132	\$ \$	- 55 - 55 - 481 -	\$	67 97 33 197 506 481 290 221 132



	TATTE	DNIAT	DEVI		е сер	WICI	7			
			REVI				<u>ب</u>			
	For the Ye	ars Ende	ed Septe	mber	30, 200	9 and 2	2008			
Note 10.	Commitments and Contin	ngencie	es							
	The IRS is a party to legal acti statements. For some of these of an unfavorable outcome is r contingent liabilities arising fro	ons who actions, emote.	ose outco manage As of Se	ement eptem	and leg	al cour	nsel have	determi	ned the li	kelihood
	For some of the legal actions to determine the likelihood of an The IRS does not accrue for pr estimated or the likelihood of a 2009 and 2008, there were two counsel are unable to determin potential losses.	unfavor ossible le an unfav o cases a	able out osses rel orable o nd three	come ated t outcon cases	nor can to cases ne is les s, respec unfavor	any re where s than tively able o	lated loss the poter probable for which utcome o	s be reas ntial loss As of s manag r establi	onably es cannot b Septembe ement and sh a rang	stimated. e r 30, d legal e of
	As of September 30, 2009 and obligations related to canceled			oes n	ot have	contrac	ctual com	imumen	is for pay	ments on
Note 11.		appropi	riations.		ot have		ctual com	imitmen	ts for pay	ments on
Note 11.	obligations related to canceled Cost and Earned Revenu	appropi e by Pi Taxp Assisi an	riations. rogram ayer tance	IS Filir Ac	ng and count	2	009	Admin of Tax	istration c Credit	
Note 11.	obligations related to canceled Cost and Earned Revenu (In Millions)	appropi e by Pi Taxp Assisi an Educ	riations. rogram ayer tance id ation	IS Filin Ac Ser	ng and count rvices	2	009 pliance	Admin of Tax	istration Credit grams	Total
Note 11.	obligations related to canceled Cost and Earned Revenu (In Millions) Intragovernmental Gross Cost	appropi e by Pi Taxp Assisi an	riations. rogram ayer tance ad ation 88	IS Filir Ac	ng and count rvices 1,639	2	009 ppliance 2,372	Admin of Tay Prog	istration Credit grams43	
Note 11.	obligations related to canceled Cost and Earned Revenu (In Millions)	appropi e by Pi Taxp Assisi an Educ	riations. rogram ayer tance id ation	IS Filin Ac Ser	ng and count rvices	2	009 pliance	Admin of Tay Prog	istration Credit grams	Total
Note 11.	obligations related to canceled Cost and Earned Revenu (In Millions) Intragovernmental Gross Cost Gross Costs with the Public	appropi e by Pi Taxp Assisi an Educ	rogram ayer tance ad ation 88 468	IS Filin Ac Ser	ng and count rvices 1,639 2,311	2	009 pliance 2,372 5,803	Admin of Tay Prog	istration c Credit grams 43 147	Total \$ 4,142 8,729 12,871
Note 11.	obligations related to canceled Cost and Earned Revenu (In Millions) Intragovernmental Gross Cost Gross Costs with the Public Program Costs	appropi e by Pi Taxp Assisi an Educ	riations. rogram ayer tance ad ation 88 468 556	IS Filin Ac Ser	ng and count rvices 1,639 2,311 3,950	2	009 pliance 2,372 5,803 8,175	Admin of Tay Prog	istration c Credit grams 43 147	Total \$ 4,142 8,729 12,871 (55
Note 11.	obligations related to canceled Cost and Earned Revenu (In Millions) Intragovernmental Gross Cost Gross Costs with the Public Program Costs Intragovernmental Earned Revenue	appropi e by Pi Taxp Assisi an Educ	riations. rogram ayer tance add ation 88 468 556 (2)	IS Filin Ac Ser	ng and count rvices 1,639 2,311 3,950 (12)	2	009 pliance 2,372 5,803 8,175 (41)	Admin of Tay Prog	istration c Credit grams 43 147	
Note 11.	obligations related to canceled Cost and Earned Revenu (In Millions) Intragovernmental Gross Cost Gross Costs with the Public Program Costs Intragovernmental Earned Revenue Earned Revenue from the Public	appropi e by Pi Taxp Assisi an Educ	riations. rogram ayer tance add ation 88 468 556 (2) (3)	IS Filin Ac Ser	ng and count rvices 1,639 2,311 3,950 (12) (56)	2	009 pliance 2,372 5,803 8,175 (41) (254)	Admin of Tay Prog	istration C Credit grams 43 147 190 -	
Note 11.	obligations related to canceled Cost and Earned Revenue (In Millions) Intragovernmental Gross Cost Gross Costs with the Public Program Costs Intragovernmental Earned Revenue Earned Revenue from the Public Program Revenues	appropri	riations. rogram ayer tance tance dd ation 88 468 556 (2) (3) (5) 551	IS Filin Ac Ser	ng and count 1,639 2,311 3,950 (12) (56) (68)	2 	pliance 2,372 5,803 8,175 (41) (254) (295)	Admin of Tay Prog	istration (Credit grams 43 147 190 - -	
Note 11.	obligations related to canceled Cost and Earned Revenue (In Millions) Intragovernmental Gross Cost Gross Costs with the Public Program Costs Intragovernmental Earned Revenue Earned Revenue from the Public Program Revenues	appropries by Priese by Pr	riations. rogram ayer tance dd ation 88 468 556 (2) (3) (5) 551 ayer tance bd	IS Filin Ac Ser \$ 	ng and count 1,639 2,311 3,950 (12) (56) (68)	2 	009 2,372 5,803 8,175 (41) (254) (295) 7,880	Admin of Ta: Prog \$ 	istration (Credit grams 43 147 190 - -	
Note 11.	obligations related to canceled Cost and Earned Revenu (In Millions) Intragovernmental Gross Cost Gross Costs with the Public Program Costs Intragovernmental Earned Revenue Earned Revenue from the Public Program Revenues Net Cost of Operations	appropi e by Pi Taxp Assis: arr Educ: \$ \$ \$ Taxp Assis: arr	riations. rogram ayer tance dd ation 88 468 556 (2) (3) (5) 551 ayer tance bd	IS Filin Ac Ser \$ 	ng and count rvices 1,639 2,311 3,950 (12) (56) (68) 3,882	2 	009 2,372 5,803 8,175 (41) (254) (295) 7,880 008	Admin of Ta: Prog \$ 	istration c Credit yrams 43 147 190 - - 190 istration c Credit	
Note 11.	obligations related to canceled Cost and Earned Revenue (In Millions) Intragovernmental Gross Cost Gross Costs with the Public Program Costs Intragovernmental Earned Revenue Earned Revenue from the Public Program Revenues Net Cost of Operations (In Millions)	appropi	riations. rogram ayer tance tance dd ation 88 468 556 (2) (3) (5) 551 ayer tance ad atance add ation	S Filin Ac Ser \$ \$ \$ \$ \$ \$ \$ \$ \$ \$ \$ \$ \$ \$ \$ \$ \$ \$ \$	ng and count rvices 1,639 2,311 3,950 (12) (56) (68) 3,882	2 <u>Com</u> \$ 2 <u>Com</u>	009 2,372 5,803 8,175 (41) (254) (295) 7,880 008	Admin of Tay Prog \$ \$ \$ Admin of Tay Prog	istration c Credit grams 43 147 190 - - - 190 istration c Credit grams	
Note 11.	obligations related to canceled Cost and Earned Revenue (In Millions) Intragovernmental Gross Cost Gross Costs with the Public Program Costs Intragovernmental Earned Revenue Earned Revenue from the Public Program Revenues Net Cost of Operations (In Millions) Intragovernmental Gross Cost	appropi	riations. rogram ayer tance dd ation 88 468 556 (2) (3) (5) 551 ayer tance dd ation 119	S Filin Ac Ser \$ \$ \$ \$ \$ \$ \$ \$ \$ \$ \$ \$ \$ \$ \$ \$ \$ \$ \$	ng and count rvices 1,639 2,311 3,950 (12) (56) (68) 3,882 ng and count rvices 1,494	2 <u>Com</u> \$ 2 <u>Com</u>	009 2,372 5,803 8,175 (41) (254) (295) 7,880 008 pliance 2,456	Admin of Tay Prog \$ \$ \$ Admin of Tay Prog	istration c Credit yrams 43 147 190 - - - 190 istration c Credit yrams 41	Total \$ 4,142 8,729 12,871 (55 (313 (366 \$ 12,503 \$ 12,503 \$ 12,503 \$ 12,503 \$ 12,503 \$ 12,503
Note 11.	obligations related to canceled Cost and Earned Revenu (In Millions) Intragovernmental Gross Cost Gross Costs with the Public Program Costs Intragovernmental Earned Revenue Earned Revenue from the Public Program Revenues Net Cost of Operations (In Millions) Intragovernmental Gross Cost Gross Costs with the Public	appropi	riations. rogram ayer tance dd ation 88 468 556 (2) (3) (5) 551 ayer tance tance tance tance 10 30 551 119 504	S Filin Ac Ser \$ \$ \$ \$ \$ \$ \$	ng and count rvices 1,639 2,311 3,950 (12) (56) (68) 3,882 ng and count rvices 1,494 2,108	2 <u>Com</u> \$ 2 <u>Com</u>	009 pliance 2,372 5,803 8,175 (41) (254) (295) 7,880 008 pliance 2,456 5,680	Admin of Tay Prog \$ \$ \$ Admin of Tay Prog	istration c Credit yrams 43 147 190 - - 190 istration c Credit yrams 41 143	<u>Total</u> \$ 4,142 8,729 12,871 (313 (336 \$ 12,503 \$ 12,503 \$ 12,503 \$ 12,503
Note 11.	obligations related to canceled Cost and Earned Revenu (In Millions) Intragovernmental Gross Cost Gross Costs with the Public Program Costs Intragovernmental Earned Revenue Earned Revenue from the Public Program Revenues Net Cost of Operations (In Millions) Intragovernmental Gross Cost Gross Costs with the Public Program Costs	appropi	riations. rogramm aver tance dd ation 88 468 556 (2) (3) (5) 551 aver tance dd 551 aver tance 119 504 623	S Filin Ac Ser \$ \$ \$ \$ \$ \$ \$	ng and count rvices 1,639 2,311 (12) (56) (68) 3,882 3,882 1,494 2,108 3,602	2 <u>Com</u> \$ 2 <u>Com</u>	009 pliance 2,372 5,803 8,175 (41) (254) (254) 7,880 008 pliance 2,456 5,680 8,136	Admin of Tay Prog \$ \$ \$ Admin of Tay Prog	istration c Credit yrams 43 147 190 - - 190 istration c Credit yrams 41 143	
Note 11.	obligations related to canceled Cost and Earned Revenue (In Millions) Intragovernmental Gross Cost Gross Costs with the Public Program Costs Intragovernmental Earned Revenue Earned Revenue from the Public Program Revenues Net Cost of Operations (In Millions) Intragovernmental Gross Cost Gross Costs with the Public Program Costs Intragovernmental Earned Revenue	appropi	riations. rogramm ayer tance dd ation 88 468 556 (2) (3) 551 ayer tance adion 119 504 623 (3)	S Filin Ac Ser \$ \$ \$ \$ \$ \$ \$	ng and count rvices 1,639 2,311 3,950 (12) (56) (68) 3,882 3,882 1,494 2,108 3,602 (15)	2 <u>Com</u> \$ 2 <u>Com</u>	009 pliance 2,372 5,803 8,175 (41) (254) (295) 7,880 008 pliance 2,456 5,680 8,136 (53)	Admin of Tay Prog \$ \$ \$ Admin of Tay Prog	istration c Credit yrams 43 147 190 - - 190 istration c Credit yrams 41 143	

	INTERNAL R	EVENUE SI	ERVICE		
	Notes to the	Financial Stater	ments		
	For the Years Ended	September 30, 2	2009 and 2008	3	
Note 12.	Statement of Budgetary Resources	s			
	Obligations Incurred	-			
	(In Millions)	20	009 2	2008	
	Direct - Category B	-		11,342	
	Reimbursable - Category B		114	142	
	Obligations Incurred	\$ 1	11,896 \$	11,484	
	Explanation of Differences Between the Budget			Distributed	
	(In Millions)	Budgetary Resources	Obligations Incurred	Offsetting Receipts	Net Outlays
	Statement of Budgetary Resources (SBR) Included on SBR, not in President's Budget	\$ 12,174	\$ 11,484	\$ 201	\$ 11,051
	Expired Funds Distributed Offsetting Receipts	(414)	(29)	- (201)	201
	Other	-	8	-	2
	Included in President's Budget, not on SBR Tax credits and interest refunds to taxpayers	94,484	94,484	-	94,484
	Payments to informants	22	22		22
	Budget of the United States Government	\$ 106,266	\$ 105,969	\$	\$ 105,76
	The FY 2011 Budget of the United States amounts for the year ended September 30 financial statements. The FY 2011 Presic A reconciliation of the FY 2008 column of amounts for FY 2008 in the FY 2010 Presi distributed offsetting receipts, and net out), 2009 has not dent's Budget is on the Statemen sident's Budget	been published s scheduled for at of Budgetary for budgetary	d as of the issue da r publication in Fe y Resources (SBR)	ate of these bruary 2010.) to the actual
	The President's Budget includes appropri		billion. The r	najority of the app r credits that excee	ropriations
	taxpayer refunds and informant payments represent budgetary resources and outlay taxpayer's income tax liability and intere			ons.	

		INT	ERN	AL I	REVI	ENU	E SE	RVI	CE				
			Notes	to the	Finar	ncial S	Statem	ents					
	Fo	or the Y	ears E	Ended	Septe	mber	30, 20)09 aı	nd 200	8			
	Undelivered Orders	at the	End o	f Per	iod								
	Undelivered orders ar received. This amour delivery or performan for the periods ended	nt inclu ce has	des an not ye	y ord t occu	ers wh 1rred.	ich n Unde	nay ha elivere	ve be d ord	en prep ers we	paid or	advance	ed but f	or which
Note 13.	Collections of Fed	eral T	ax R	even	ue								
					Тах	Year		F	Prior		lections		ections ceived
	(In Billions)	200	09		2008	2	2007		ears		Y 2009		2008
	Individual income, FICA/SECA, and other	\$1,	297 *	\$	702	\$	22	\$	15	\$	2,036	\$	2,295
	Corporate income		137 **		69		2		17		225		354
	Excise Estate and gift		34		13 4		- 1		- 20		47 25		52 30
	Railroad retirement		4		1				-		5		5
	Federal unemployment	-	5		2		-		-		7	-	7
	Collections of Federal Tax Revenue	\$1,	477	\$	791	\$	25	\$	52	\$	2,345	\$	2,743
	 Includes other collection ** Includes tax year 2010 c In FY 2009, individual collected from other H 	orporate i 1 incor	income ta ne, FI(ax recei				xes ir	nclude	\$83 bi	llion in p	oayroll	taxes
Note 14.	Federal Tax Refu		-										
					Tax \	(ear		D-			unds		inds
	(In Billions)	20	09	20	08	20	07		ior ars		ursed 2009		ursed 2008
	Individual income, FICA/SECA, and other	\$	1	\$	294	\$	31	\$	14	\$	340	\$	369
	Corporate income		7		33		17		38		95		55
	Excise Estate and gift		-		1		- 1		1		2 1		1 1
	Federal Tax Refund												
	Activity	\$	8	\$	328	\$	49	\$	53	\$	438	\$	426
		includ	le EIT	C, ch							er the AR		The recovery

INTERNAL	REVENU	E SE	RVIC	E			
Notes to t	he Financial	Statem	ents				
For the Years Ende	ed September	30, 20	009 and	1 2008			
e 15. Fiduciary Activities							
				2009			
(In Millions)	20X6737	20)	(6738	20X6740	20X6	6741	Tc
Fiduciary net assets, beginning of year	\$ (2)	\$	11	\$ -	\$	-	\$
Contributions Disbursements to and on behalf of beneficiaries	47 (45)		37 (30)	635 (635)		18 (18)	
Increase (Decrease) in fiduciary net Assets	(45)2		(30)	(635)		(10)	
Fiduciary Net Assets, end of year	\$ -	\$		\$ -	\$		\$
In accordance with Statement of Feder	ol Financial	A	nting St		21 4		und p
In accordance with Statement of Feder <i>Fiduciary Activities</i> , fiduciary cash and has four fiduciary funds not reported of • Internal Revenue Collections : • Coverover Withholdings – U.3 • Coverover Withholdings – Gu • Coverover Withholdings – An Internal Revenue Code (26 USC) Sect of the United States and the U.S. territe Guam and American Samoa. The collections of federal income taxes who are working in these U.S. territor disbursements of these collections to t individual tax liability for a taxable ye	d other assets on the balance for Northern S. Virgin Islau am nerican Samo ion 7654 gov ories of the N es withheld fr ies are mainta hese U.S. tern	are no e sheet: Mariar nds a rerns the Vorther om Un ained in	ot assets na Islan ne tax c n Maria nited Sta n fiduci	andards No. s of the Fede ds oordination ana Islands, ates military ary funds of	20X67 20X67	vernme 737 738 740 741 en the g S. Virg deral e S. The	ing for ent. T goverr in Isla e

INTERNAL REVENUE SERV	ICE			
Notes to the Financial Statements				
For the Years Ended September 30, 2009 a		18		
Note 16 Deconciliation of Not Cost of Openetions to Budget				
Note 16. Reconciliation of Net Cost of Operations to Budget (In Millions)	20	009		2008
Resources used to finance activities:				
Obligations incurred	\$	11,896	\$	11,484
Spending authority from offsetting collections and recoveries		(224)		(264)
Distributed offsetting receipts		(233)		(201)
Other exchange revenues not in budget		(51)		(40)
Imputed financing		1,123		1,067
Transfers in/out without reimbursement		21		30
		12,532		12,076
Resources that do not fund net cost of operations:				
Changes in goods, services and benefits ordered but not yet received				
or provided		(64)		40
Costs capitalized on the balance sheet		(300)		(321)
		(364)		(281)
Costs that do not require resources in current period:				
Depreciation and amortization		320		333
Increase (Decrease) in unfunded liabilities		(29)		41
Revaluation of assets and liabilities		42		22
Other		2		2
		335		398
Net Cost of Operations	\$	12,503	\$	12,193
In accordance with Statement of Federal Financial Accounting Accounting for Revenue and Other Financing Sources and Co Financial Accounting, a reconciliation is required for the relati obligated during the period for the programs and operations of The budgetary accounting reports the obligations and outlays of provide goods and services and the accrual basis of financial a resources used.	<i>ncepts</i> ionship the IR of finan	for Record between S to the r notal resort	the b the cost trees	g Budgetary and udgetary resour- st of operations. to acquire or

Required Supplementary Information

INTERNAL REVENUE SERVICE

Required Supplementary Information - Unaudited For the Years Ended September 30, 2009 and 2008

Schedule of Budgetary Resources by Major Budget Accounts

							2009			
(In Millions)	L	Ta S	xpayer ervice	Enfo	rcement	Op Si	erations upport		ther priations	 Total
Budgetary I	Resources									
Unobligated	Balance, Brought Forward, October 1	\$	181	\$	100	\$	184	\$	225	\$ 690
Recoveries of	of Prior Year Unpaid Obligations		23		20		47		4	94
Budget Auth	ority									
Appropri	ations		2,293		5,118		3,866		574	11,85
Spendin	g Authority from Offsetting Collections		30		53		41		6	13
Nonexpendit	ture Transfers, Net		129		1		44		(44)	13
Permanently	Not Available		(49)		(26)		(30)		(7)	 (11
Total Bu	idgetary Resources	\$	2,607	\$	5,266	\$	4,152	\$	758	\$ 12,78
Status of B	udgetary Resources									
Obligations I	ncurred	\$	2,451	\$	5,176	\$	3,935	\$	334	\$ 11,89
Unobligated	Balance – Available		23		16		102		243	38
Unobligated	Balance – Not Available		133		74		115		181	 50
Total St	atus of Budgetary Resources	\$	2,607	\$	5,266	\$	4,152	\$	758	\$ 12,78
Change in C	Obligated Balance:									
Obligated Ba	alance, Net, Brought Forward, October 1	\$	224	\$	301	\$	757	\$	112	\$ 1,39
Obligations I	ncurred		2,451		5,176		3,935		334	11,89
Gross Outlag	ys		(2,447)		(5,049)		(3,832)		(296)	(11,62
Recoveries of	of Prior Year Unpaid Obligations, Actual		(23)		(20)		(47)		(4)	(9
Change in U Federal Sou	ncollected Customer Payments from rces				2		13			 1
Obligate	ed Balances, Net, End of Period	\$	205	\$	410	\$	826	\$	146	\$ 1,58
Net Outlays										
Gross O	utlays	\$	2,447	\$	5,049	\$	3,832	\$	296	\$ 11,62
Offsettin	g Collections		(30)		(55)		(53)		(6)	(14
Distribut	ed Offsetting Receipts		-		-		-		(233)	 (23
	avs	\$	2.417	s	4.994	s	3.779	s	57	\$ 11,24
	-	s		\$		\$		\$		\$ 1

INTERNAL REVENUE SERVICE

Required Supplementary Information - Unaudited For the Years Ended September 30, 2009 and 2008

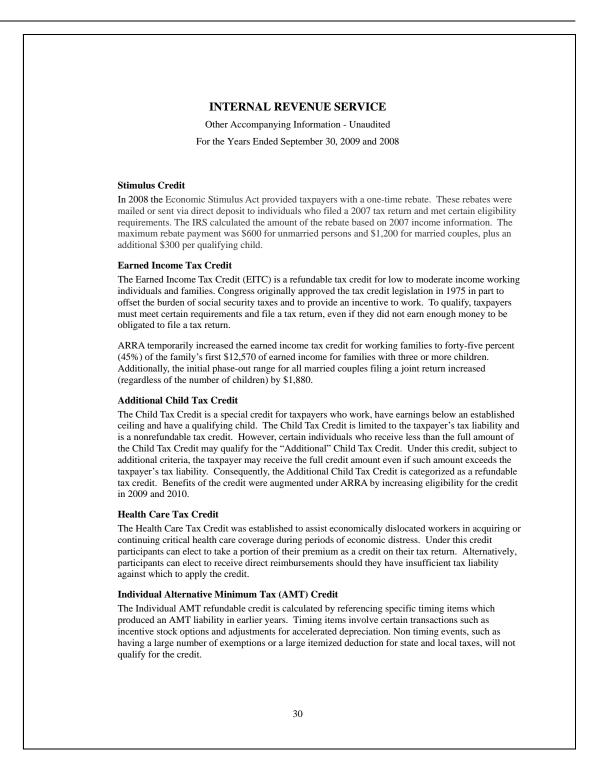
Schedule of Budgetary Resources by Major Budget Accounts

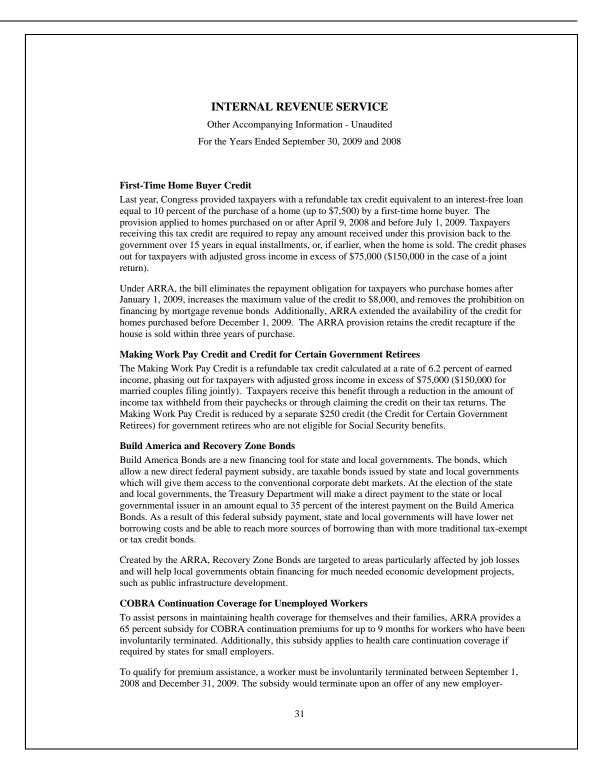
					2008			
(In Millio	<u>15)</u>	xpayer ervice	Enfo	rcement	erations upport		ther priations	 Total
Budgetar	y Resources							
Unobligat	ed Balance, Brought Forward, October 1	\$ 183	\$	101	\$ 134	\$	246	\$ 664
Recoverie	es of Prior Year Unpaid Obligations	22		21	51		12	106
Budget A	uthority							
Арр	ropriations	2,201		4,780	3,832		483	11,296
Spe	nding Authority from Offsetting Collections	42		61	47		8	15
Nonexper	nditure Transfers, Net	163		6	96		(247)	18
Permaner	ntly Not Available	 (34)		(17)	 (16)		(1)	 (6
Tota	I Budgetary Resources	\$ 2,577	\$	4,952	\$ 4,144	\$	501	\$ 12,17
Status of	Budgetary Resources							
Obligation	is Incurred	\$ 2,396	\$	4,852	\$ 3,960	\$	276	\$ 11,484
Unobligat	ed Balance – Available	23		13	74		114	22
Unobligat	ed Balance – Not Available	 158		87	 110		111	 46
Tota	I Status of Budgetary Resources	\$ 2,577	\$	4,952	\$ 4,144	\$	501	\$ 12,17
Change i	n Obligated Balance:							
Obligated	Balance, Net, Brought Forward, October 1	\$ 235	\$	296	\$ 753	\$	143	\$ 1,42
Obligation	is Incurred	2,396		4,852	3,960		276	11,48
Gross Ou	tlays	(2,385)		(4,814)	(3,894)		(295)	(11,38
Recoverie	es of Prior Year Unpaid Obligations, Actual	(22)		(21)	(51)		(12)	(10
Change in Federal S	n Uncollected Customer Payments from ources	 -		(12)	 (11)			 (2
Obli	gated Balances, Net, End of Period	\$ 224	\$	301	\$ 757	\$	112	\$ 1,39
Net Outla	iys							
Gros	ss Outlays	\$ 2,385	\$	4,814	\$ 3,894	\$	295	\$ 11,38
Offs	etting Collections	(42)		(49)	(36)		(9)	(13
Dist	ibuted Offsetting Receipts	 -		<u> </u>	 -		(201)	 (20
Net	Outlays	\$ 2,343	\$	4,765	\$ 3,858	s	85	\$ 11,05
Het	ounays	 2,040		4,705	 3,000	¥	00	 11,00

	INTERNAL REVENU	E SERV	/ICE			
	Required Supplementary Information			ł		
	For the Years Ended September	30, 2009	and 200	8		
Other Claim	s for Refunds					
esti rev (ind bill inte \$17	nagement has estimated amounts which may be mate represents an amount (principal and interes- tew by the Federal courts or, internally, by Appe luding principal and interest) for claims pending ion and by Appeals is \$6.3 billion. In FY 2008, rest) for claims pending judicial review by the F .0 billion. To the extent judgments against the g ated taxpayers to file similar refund claims, thes	st) which n als. In FY g judicial r the total es Federal cou governmen	may be p 2009, th eview by stimated arts was at in thes	baid for the tota the F payou \$5.0 b e cases	r claims p l estimate Federal co at (includ illion and s prompt	pending judicial ed payout ourts is \$4.7 ling principal and d by Appeals was other similarly
Federal Taxe	s Receivable, Net					
	ement recognition as discussed in Note 1. F., Fe					Due to Treasury.
acc Fec cate The	hough compliance assessments and write-offs ar ounting standards, they represent legally enforce leral government. There is, however, a significa egories. e components of the total unpaid assessments and ows:	eable claim nt differen	ns of the ice in the	IRS ac	cting on ction pote	er Federal behalf of the ential of these
acc Fec cate The	ounting standards, they represent legally enforce eral government. There is, however, a significa gories.	eable claim nt differen	ns of the ace in the	IRS ac collec Federa	cting on ction pote	er Federal behalf of the ential of these
acc Fec cate The	ounting standards, they represent legally enforce eral government. There is, however, a significa gories. e components of the total unpaid assessments and ows:	eable claim nt differen d derivatio	ns of the ace in the	IRS ac collec Federa	cting on ction pote al taxes r	er Federal behalf of the ential of these
acc Fec cate The	ounting standards, they represent legally enforce leral government. There is, however, a significa gories. e components of the total unpaid assessments and ows: (In Billions) Total unpaid assessments Compliance assessments Write-offs Gross Federal taxes receivables	eable claim nt differen d derivatio 20	ns of the ince in	IRS ac collect Federa	cting on l ction pote al taxes r 008 278 (67) (99) 112	er Federal behalf of the ential of these
acc Fec cate The	ounting standards, they represent legally enforce eral government. There is, however, a significa gories. e components of the total unpaid assessments and ows: (In Billions) Total unpaid assessments Compliance assessments Write-offs	eable claim nt differen d derivatio 20	ns of the ace in the on of net 09 308 (75) (105)	IRS ac collect Federa	cting on l ction pote al taxes r 008 278 (67) (99)	er Federal behalf of the ential of these

Other Accompanying Information

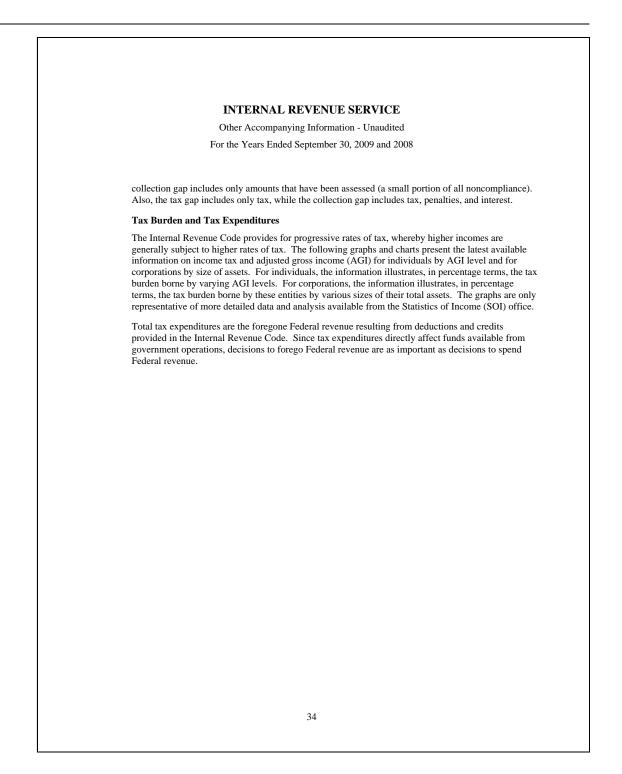
	INTERNAL REV	ENUE SERV	ICE
	Other Accompanying I	nformation - Una	udited
	For the Years Ended Sept		
Statement of Net	Cost by Responsibility Segme	nt	
	(In Millions)	2009	2008
	Operating divisions:		
	WAGE	\$ 3,323	\$ 3,266
	SBSE	2,702	2,585
	LMSB	884	842
	TEGE	286	272
	Total	7,195	6,965
	Functional divisions:		
	Appeals	238	218
	Chief Counsel	349	326
	Criminal Investigations Taxpayer Advocate	662 222	632 207
	Communications	222	28
	Total	1,499	1,411
	Operating Net Cost	8,694	8,376
	General and Administration	1,574	1,598
	Information Technology	1,872	1,864
	Depreciation/Loss on Disposal	363	355
	Net Cost of Operations	\$ 12,503	\$ 12,193
form of tax liabi	ide tax relief to targeted individuals a tax credits. For the majority of tax cr lity. Credits limited in this manner an	redits, the econor re termed nonref	nic benefit is limited to the ta

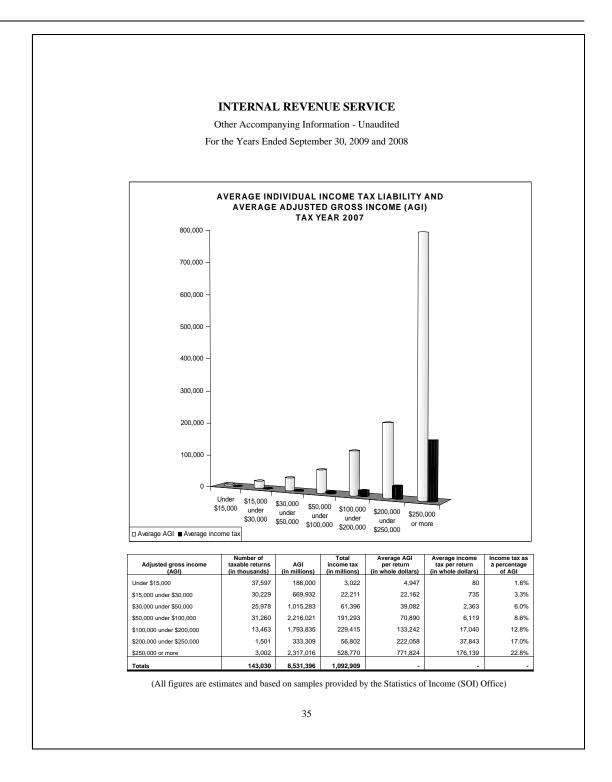


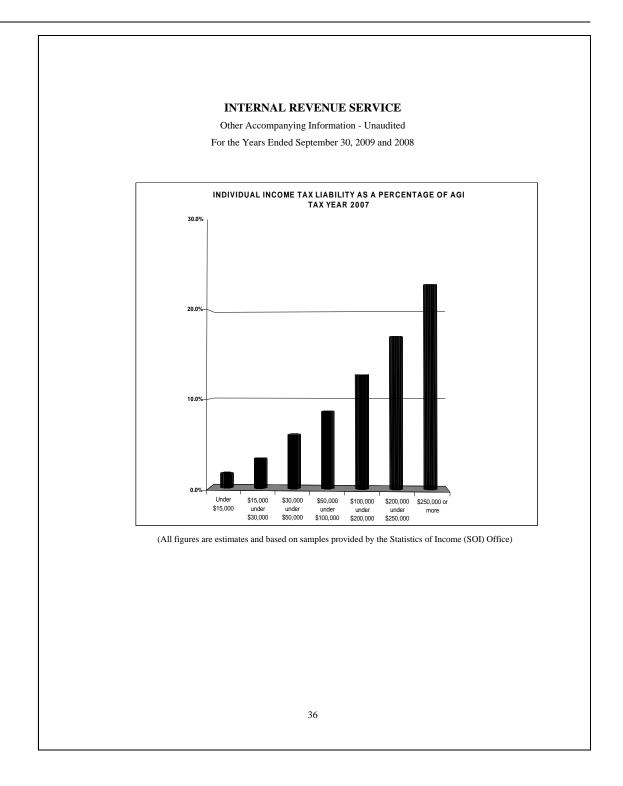


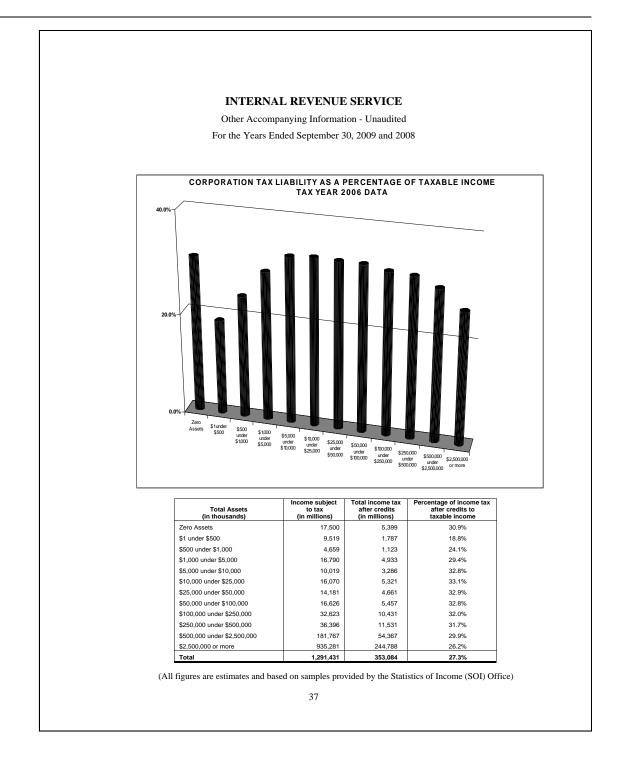
year income will not exceed \$125,000 for individuals and \$250,000 for families. COBRA continuation coverage payments to workers are initially paid by the employer. The employ	For the Years Ended September 30, 2009 and 2008 sponsored health care coverage or Medicare eligibility. Workers who were involuntarily terminated between September 1, 2008 and enactment, but failed to initially elect COBRA because it was unaffordable, would be given an additional 60 days to elect COBRA and receive the subsidy. To ensure this assistance is targeted at workers who are most in need, participants must attest their same year income will not exceed \$125,000 for individuals and \$250,000 for families. COBRA continuation coverage payments to workers are initially paid by the employer. The employ rese reimbursement either as a direct refund or through their payroll tax return where payments a text sisting withholdings and payroll taxes. The following table summarizes refundable tax credit amounts paid in 2009 and 2008. Miniuus Credit \$ 2,024 \$ 15,281 Stimulus Credit a coredit a coredit amounts paid in 2009 and 2008. Miniuus Credit a Credit a coredit amounts paid in 2009 and 2008. COBRA continuution Tax (AMT) Credit 711 First-Time Homebuyer Credit a Coretain Government Retirees A 663 Additional Alternative Minimum Tax (AMT) Credit 19 COBRA Credit A 313 Coporate Alternative Minimum Tax (AMT) Credit 21 Cobra Credit A 313 Cobra Credit A 313 Cobra Credit A 313 Cobra Credit A 19 Cobra	INTERNAL REVENUE SERV	VICE		
sponsored health care coverage or Medicare eligibility. Workers who were involuntarily terminated between September 1, 2008 and enactment, but failed to initially elect COBRA because it was unaffordable, would be given an additional 60 days to elect COBRA and receive the subsidy. To ensure this assistance is targeted at workers who are most in need, participants must attest their same year income will not exceed \$125,000 for individuals and \$250,000 for families. COBRA continuation coverage payments to workers are initially paid by the employer. The employ receives reimbursement either as a direct refund or through their payroll tax return where payments at taken as a credit against existing withholdings and payroll taxes. The following table summarizes refundable tax credit amounts paid in 2009 and 2008. $\frac{(n Millions)}{Stimulus Credit} \frac{$2,024}{$15,281} \frac{$15,281}{$40,600}$ Additional Child Tax Credit ø Additional Child Tax Credit ø Additional Child Tax Credit ø Additional Child Tax Credit of Certain Government Retirees Δ Gei a Gei and Credit tor Certain Government Retirees Δ Gei a Gei and Credit tor Certain Government Retirees Δ Gei a Gei and Credit Δ CoBRA Credit Δ CoCBRA Credit Δ CoBRA Credit Δ CoBRA Credit Δ CoBRA Cr	sponsored health care coverage or Medicare eligibility. Workers who were involuntarily terminated between September 1, 2008 and enactment, but failed to initially elect COBRA because it was unaffordable, would be given an additional 60 days to elect COBRA and receive the subsidy. To ensure this assistance is targeted at workers who are most in need, participants must attest their same year income will not exceed \$125,000 for individuals and \$250,000 for families. COBRA continuation coverage payments to workers are initially paid by the employer. The employ receives reimbursement either as a direct refund or through their payroll tax return where payments at a credit against existing withholdings and payroll taxes. The following table summarizes refundable tax credit amounts paid in 2009 and 2008. $\frac{ \mathbf{n} _{\mathbf{n} _{\mathbf{n} \mathbf{n} }}{ \mathbf{n} _{\mathbf{n} _{\mathbf{n} \mathbf{n} }} = \frac{209}{200} \frac{2008}{2008}$	Other Accompanying Information - Ur	naudited		
between September 1, 2008 and enactment, but failed to initially elect COBRA because it was unaffordable, would be given an additional 60 days to elect COBRA and receive the subsidy. To ensure this assistance is targeted at workers who are most in need, participants must attest their same year income will not exceed \$125,000 for individuals and \$250,000 for families. COBRA continuation coverage payments to workers are initially paid by the employer. The employ receives reimbursement either as a direct refund or through their payroll tax return where payments a taken as a credit against existing withholdings and payroll taxes. The following table summarizes refundable tax credit amounts paid in 2009 and 2008. $\frac{2009}{2008} \frac{2008}{5} \frac{15,281}{4} \frac{40,600}{4,2418} \frac{40,600}{$	between September 1, 2008 and enactment, but failed to initially elect COBRA because it was unaffordable, would be given an additional 60 days to elect COBRA and receive the subsidy. To ensure this assistance is targeted at workers who are most in need, participants must attest their same year income will not exceed \$125,000 for individuals and \$250,000 for families. COBRA continuation coverage payments to workers are initially paid by the employer. The employ receives reimbursement either as a direct refund or through their payroll tax return where payments a taken as a credit against existing withholdings and payroll taxes. The following table summarizes refundable tax credit amounts paid in 2009 and 2008. $\frac{(n \text{ Millions})}{\text{Stimulus Credit}} \frac{2009}{2,2024} \frac{2008}{5,15,281}$ Earned Income Tax Credit \emptyset 42,418 40,600 Additional Child Tax Credit \emptyset 24,284 34,019 Health Care Tax Credit \emptyset 113 97 Individual Alternative Minimum Tax (AMT) Credit 711 - First-Time Homebuyer Credit \emptyset 9,386 - Build America and Recovery Zone Bonds Δ 19 - COBRA Credit Δ 313 - Corporate Alternative Minimum Tax (AMT) Credit 24 - Refundable Tax Credit $\frac{1}{24}$ - Kefundable credits expanded under the ARRA.	For the Years Ended September 30, 2009	and 2008		
year income will not exceed \$125,000 for individuals and \$250,000 for families. COBRA continuation coverage payments to workers are initially paid by the employer. The employer ceives reimbursement either as a direct refund or through their payroll tax return where payments a taken as a credit against existing withholdings and payroll taxes. The following table summarizes refundable tax credit amounts paid in 2009 and 2008. $\frac{(n \text{ Millions})}{\text{Stimulus Credit}} \qquad 2009 \qquad 2008 \qquad 200$	year income will not exceed \$125,000 for individuals and \$250,000 for families. COBRA continuation coverage payments to workers are initially paid by the employer. The employer ceives reimbursement either as a direct refund or through their payroll tax return where payments a taken as a credit against existing withholdings and payroll taxes. The following table summarizes refundable tax credit amounts paid in 2009 and 2008. $\frac{(n \text{ Millions})}{\text{Stimulus Credit}} \qquad 2009 \qquad 2008$ Stimulus Credit $\$ 2,024 \qquad \$ 15,281$ Earned Income Tax Credit $\$ 42,418 \qquad 40,600$ Additional Child Tax Credit $\$ 24,284 \qquad 34,019$ Health Care Tax Credit $\$ 113 \qquad 97$ Individual Alternative Minimum Tax (AMT) Credit $711 \qquad -$ First-Time Homebuyer Credit of Certain Government Retirees $\land 663 \qquad -$ Build America and Recovery Zone Bonds $\land 19 \qquad -$ COBRA Credit $\land 313 \qquad -$ Corporate Alternative Minimum Tax (AMT) Credit $24 \qquad -$ Refundable Tax Credits $\$ 79,955 \qquad \$ 89,997$	between September 1, 2008 and enactment, but failed to initi	ally elect CO	BRA because it w	/as
receives reimbursement either as a direct refund or through their payroll tax return where payments taken as a credit against existing withholdings and payroll taxes. The following table summarizes refundable tax credit amounts paid in 2009 and 2008. (In Millions) 2009 2008 Stimulus Credit \$ 2,024 \$ 15,281 Earned Income Tax Credit a 42,418 40,600 Additional Child Tax Credit a 24,284 34,019 Health Care Tax Credit a 113 97 Individual Alternative Minimum Tax (AMT) Credit 711 - First-Time Homebuyer Credit a 9,386 - Build America and Recovery Zone Bonds Δ 19 - COBRA Credit Δ 313 - Corporate Alternative Minimum Tax (AMT) Credit 24 - Refundable Tax Credits expanded under the ARRA.	receives reimbursement either as a direct refund or through their payroll tax return where payments taken as a credit against existing withholdings and payroll taxes. The following table summarizes refundable tax credit amounts paid in 2009 and 2008. (In Millions) 2009 2008 Stimulus Credit \$ 2,024 \$ 15,281 Earned Income Tax Credit a 42,418 40,600 Additional Child Tax Credit a 24,284 34,019 Health Care Tax Credit a 113 97 Individual Alternative Minimum Tax (AMT) Credit 711 - First-Time Homebuyer Credit a 9,386 - Build America and Recovery Zone Bonds Δ 19 - COBRA Credit Δ 313 - Corporate Alternative Minimum Tax (AMT) Credit 24 - Refundable Tax Credits expanded under the ARRA.				eir sam
$(n Millions)$ 2009 2008 Stimulus Credit \$ 2,024 \$ 15,281 Earned Income Tax Credit ø 42,418 40,600 Additional Child Tax Credit ø 24,284 34,019 Health Care Tax Credit ø 113 97 Individual Alternative Minimum Tax (AMT) Credit 711 - First-Time Homebuyer Credit ø 9,386 - Build America and Recovery Zone Bonds Δ 19 - COBRA Credit Δ 3113 - Corporate Alternative Minimum Tax (AMT) Credit 241 - Refundable Tax Credits \$ 79,955 \$ 89,997 \circ Existing refundable credits expanded under the ARRA. \circ	$(n Millions)$ 2009 2008 Stimulus Credit\$ 2,024\$ 15,281Earned Income Tax Credit \emptyset 42,41840,600Additional Child Tax Credit \emptyset 24,28434,019Health Care Tax Credit \emptyset 24,28434,019Health Care Tax Credit \emptyset 11397Individual Alternative Minimum Tax (AMT) Credit711-First-Time Homebuyer Credit \emptyset 9,386-Build America and Recovery Zone Bonds Δ 19-COBRA Credit Δ 3113-Corporate Alternative Minimum Tax (AMT) Credit24-Refundable Tax Credits\$ 79,955\$ 89,997 \circ Existing refundable credits expanded under the ARRA.	receives reimbursement either as a direct refund or through the	heir payroll ta		
Stimulus Credit \$ 2,024 \$ 15,281 Earned Income Tax Credit Ø 42,418 40,600 Additional Child Tax Credit Ø 24,284 34,019 Health Care Tax Credit Ø 113 97 Individual Alternative Minimum Tax (AMT) Credit 711 - First-Time Homebuyer Credit Ø 9,386 - Making Work Pay Credit and Credit for Certain Government Retirees Δ 663 - Build America and Recovery Zone Bonds Δ 19 - COBRA Credit Δ 313 - Corporate Alternative Minimum Tax (AMT) Credit 24 - Refundable Tax Credits \$ 79,955 \$ 89,997 Ø Existing refundable credits expanded under the ARRA. -	Stimulus Credit\$2,024\$15,281Earned Income Tax Credit \emptyset 42,41840,600Additional Child Tax Credit \emptyset 24,28434,019Health Care Tax Credit \emptyset 11397Individual Alternative Minimum Tax (AMT) Credit711-First-Time Homebuyer Credit \emptyset 9,386-Making Work Pay Credit and Credit for Certain Government Retirees Δ 663-Build America and Recovery Zone Bonds Δ 19-COBRA Credit Δ 313-Corporate Alternative Minimum Tax (AMT) Credit24-Refundable Tax Credits\$79,955\$ \emptyset Existing refundable credits expanded under the ARRA.	C C			
Earned Income Tax Credit ø42,41840,600Additional Child Tax Credit ø24,28434,019Health Care Tax Credit ø11397Individual Alternative Minimum Tax (AMT) Credit711-First-Time Homebuyer Credit ø9,386-Making Work Pay Credit and Credit for Certain Government Retirees Δ 663-Build America and Recovery Zone Bonds Δ 19-COBRA Credit Δ 313-Corporate Alternative Minimum Tax (AMT) Credit24-Refundable Tax Credits§ 79,955§ 89,997øExisting refundable credits expanded under the ARRA.	Earned Income Tax Credit ø42,41840,600Additional Child Tax Credit ø24,28434,019Health Care Tax Credit ø11397Individual Alternative Minimum Tax (AMT) Credit711-First-Time Homebuyer Credit ø9,386-Making Work Pay Credit and Credit for Certain Government Retirees Δ 663-Build America and Recovery Zone Bonds Δ 19-COBRA Credit Δ 313-Corporate Alternative Minimum Tax (AMT) Credit24-Refundable Tax Credits\$ 79,955\$ 89,997øExisting refundable credits expanded under the ARRA.		-		
Additional Child Tax Credit ø24,28434,019Health Care Tax Credit ø11397Individual Alternative Minimum Tax (AMT) Credit711-First-Time Homebuyer Credit ø9,386-Making Work Pay Credit and Credit for Certain Government Retirees Δ 663-Build America and Recovery Zone Bonds Δ 19-COBRA Credit Δ 313-Corporate Alternative Minimum Tax (AMT) Credit24-Refundable Tax Credits§ 79,955§ 89,997øExisting refundable credits expanded under the ARRA.	Additional Child Tax Credit ø24,28434,019Health Care Tax Credit ø11397Individual Alternative Minimum Tax (AMT) Credit711-First-Time Homebuyer Credit ø9,386-Making Work Pay Credit and Credit for Certain Government Retirees Δ 663-Build America and Recovery Zone Bonds Δ 19-COBRA Credit Δ 313-Corporate Alternative Minimum Tax (AMT) Credit24-Refundable Tax Credits§ 79,955§ 89,997øExisting refundable credits expanded under the ARRA.				
Health Care Tax Credit ø11397Individual Alternative Minimum Tax (AMT) Credit711-First-Time Homebuyer Credit ø9,386-Making Work Pay Credit and Credit for Certain Government Retirees Δ 663-Build America and Recovery Zone Bonds Δ 19-COBRA Credit Δ 313-Corporate Alternative Minimum Tax (AMT) Credit24-Refundable Tax Credits\$ 79,955\$ 89,997øExisting refundable credits expanded under the ARRA.	Health Care Tax Credit ø11397Individual Alternative Minimum Tax (AMT) Credit711-First-Time Homebuyer Credit ø9,386-Making Work Pay Credit and Credit for Certain Government Retirees Δ 663-Build America and Recovery Zone Bonds Δ 19-COBRA Credit Δ 313-Corporate Alternative Minimum Tax (AMT) Credit24-Refundable Tax Credits\$ 79,955\$ 89,997øExisting refundable credits expanded under the ARRA.				
Individual Alternative Minimum Tax (AMT) Credit 711 - First-Time Homebuyer Credit Ø 9,386 - Making Work Pay Credit and Credit for Certain Government Retirees Δ 663 - Build America and Recovery Zone Bonds Δ 19 - COBRA Credit Δ 313 - Corporate Alternative Minimum Tax (AMT) Credit 24 - Refundable Tax Credits \$ 79,955 \$ 89,997 Ø Existing refundable credits expanded under the ARRA. -	Individual Alternative Minimum Tax (AMT) Credit 711 - First-Time Homebuyer Credit Ø 9,386 - Making Work Pay Credit and Credit for Certain Government Retirees Δ 663 - Build America and Recovery Zone Bonds Δ 19 - COBRA Credit Δ 313 - Corporate Alternative Minimum Tax (AMT) Credit 24 - Refundable Tax Credits \$ 79,955 \$ 89,997 Ø Existing refundable credits expanded under the ARRA. -				
First-Time Homebuyer Credit ø 9,386 - Making Work Pay Credit and Credit for Certain Government Retirees ∆ 663 - Build America and Recovery Zone Bonds ∆ 19 - COBRA Credit ∆ 313 - COBRA Credit ∆ 24 - Refundable Tax Credits \$ 79,955 \$ 89,997 ø Existing refundable credits expanded under the ARRA.	First-Time Homebuyer Credit ø 9,386 - Making Work Pay Credit and Credit for Certain Government Retirees ∆ 663 - Build America and Recovery Zone Bonds ∆ 19 - COBRA Credit ∆ 313 - COBRA Credit ∆ 24 - Refundable Tax Credits \$ 79,955 \$ 89,997 ø Existing refundable credits expanded under the ARRA.			37	
Making Work Pay Credit and Credit for Certain Government Retirees △ 663 - Build America and Recovery Zone Bonds △ 19 - COBRA Credit △ 313 - COBRA Credit △ 24 - Refundable Tax Credits \$ 79,955 \$ 89,997 o Existing refundable credits expanded under the ARRA.	Making Work Pay Credit and Credit for Certain Government Retirees △ 663 - Build America and Recovery Zone Bonds △ 19 - COBRA Credit △ 313 - COBRA Credit △ 313 - Corporate Alternative Minimum Tax (AMT) Credit 24 - Refundable Tax Credits \$ 79,955 \$ 89,997 e Existing refundable credits expanded under the ARRA.			-	
Build America and Recovery Zone Bonds ∆ 19 - COBRA Credit ∆ 313 - Corporate Alternative Minimum Tax (AMT) Credit 24 - Refundable Tax Credits \$ 79,955 \$ 89,997 ø Existing refundable credits expanded under the ARRA.	Build America and Recovery Zone Bonds ∆ 19 - COBRA Credit ∆ 313 - Corporate Alternative Minimum Tax (AMT) Credit 24 - Refundable Tax Credits \$ 79,955 \$ 89,997 ø Existing refundable credits expanded under the ARRA.	-		-	
COBRA Credit ∆ 313 - Corporate Alternative Minimum Tax (AMT) Credit 24 - Refundable Tax Credits \$ 79,955 \$ 89,997 ø Existing refundable credits expanded under the ARRA.	COBRA Credit ∆ 313 - Corporate Alternative Minimum Tax (AMT) Credit 24 - Refundable Tax Credits \$ 79,955 \$ 89,997 ø Existing refundable credits expanded under the ARRA.				
Corporate Alternative Minimum Tax (AMT) Credit 24 - Refundable Tax Credits \$ 79,955 \$ 89,997 ø Existing refundable credits expanded under the ARRA.	Corporate Alternative Minimum Tax (AMT) Credit 24 - Refundable Tax Credits \$ 79,955 \$ 89,997 ø Existing refundable credits expanded under the ARRA.	-			
 Existing refundable credits expanded under the ARRA. 	 Existing refundable credits expanded under the ARRA. 				
ø Existing refundable credits expanded under the ARRA.	ø Existing refundable credits expanded under the ARRA.	Refundable Tax Credits	\$ 79,955	\$ 89,997	
Δ New refundable credits resulting from the ARRA.	Δ New refundable credits resulting from the ARRA.	ø Existing refundable credits expanded under the ARRA.			
		Δ New refundable credits resulting from the ARRA.			











Appendix I: Material Weaknesses and Compliance Issues

Material Weaknesses	During our audits of the Internal Revenue Service's (IRS) fiscal years 2009 and 2008 financial statements, we identified two material weaknesses ¹ in internal control. These material weaknesses have given rise to significant management challenges that have (1) impaired management's ability to prepare its balance sheet without extensive compensating procedures, (2) limited the availability of reliable information to assist management in effectively managing its unpaid assessments on an ongoing basis, (3) resulted in errors in taxpayer accounts that increased taxpayer burden, and (4) reduced assurance that data processed by IRS's information systems are reliable and appropriately protected. The issues that we have identified and discuss in this report relate to IRS's internal control over (1) unpaid tax assessments and (2) information security. We reported on each of these issues last year ² and in prior audits. We highlight these issues in the following sections.
	In previous years, we reported a material weakness in IRS's internal control over financial reporting. IRS has worked steadily over a number of years to address several deficiencies that constituted this material weakness and has made steady progress. During fiscal year 2009, IRS (1) continued to develop its ability to provide managerial cost accounting information and developed full cost data on several programs and (2) substantially completed developing the capability to trace its revenue and refund transactions from its general ledger to supporting detailed transaction information, thus providing full transaction traceability of its tax refunds and more than 98 percent of its tax revenue collections. Based on IRS's progress, we no longer consider the remaining issues to represent a material weakness in internal control. While we no longer consider the remaining issues related to IRS's development and use of cost accounting to be an internal control deficiency, they continue to present IRS with significant operational and financial management challenges requiring further attention. Additionally, IRS's core financial system for unpaid tax assessments and other tax related transactions, the Interim Revenue Accounting Control System (IRACS), continued to be noncompliant with the U.S. Government Standard General Ledger (SGL) at the transaction level, and this system and its related subsidiary records continued to be

¹A material weakness is a deficiency, or a combination of deficiencies, in internal control such that there is a reasonable possibility that a material misstatement of the entity's financial statements will not be prevented, or detected and corrected on a timely basis.

²GAO, Financial Audit: IRS's Fiscal Years 2008 and 2007 Financial Statements, GAO-09-119 (Washington, D.C.: Nov. 10, 2008).

	unable to provide the capability to trace transactions related to taxes receivable and other unpaid assessments. We have therefore included this deficiency as a component of the material weakness in internal control over unpaid assessments in fiscal year 2009.
Unpaid Tax Assessments	During fiscal year 2009, we continued to find serious internal control issues that affected IRS's management of unpaid tax assessments. Specifically, we continued to find (1) IRS's reported balances for taxes receivable and other unpaid assessments ³ were not supported by its core general ledger system for tax administration—related transactions (IRACS), (2) IRS lacked a subsidiary ledger for unpaid tax assessments that would allow it to produce reliable, useful, and timely information with which to manage and report externally, and (3) IRS experienced errors and delays in recording taxpayer information, payments, and other activities.
	As we reported in prior years, ⁴ IRS's balance for federal taxes receivable, ⁵ which comprised nearly 80 percent of IRS's total assets as reported on its fiscal year 2009 balance sheet, was not produced by IRACS. IRS's master files ⁶ and IRACS were not designed to classify and report unpaid assessments in accordance with federal accounting standards. To compensate for this, IRS must apply statistical sampling and estimation techniques to data from its master files to estimate the year-end balances of (1) taxes receivable in its financial statements and required supplementary information and (2) compliance assessments and write-offs
	³ Federal accounting standards classify unpaid assessments into one of the following three categories for reporting purposes: federal taxes receivable, compliance assessments, and write-offs. Federal taxes receivable are taxes due from taxpayers for which IRS can support the existence of a receivable through taxpayer agreement or a favorable court ruling. Compliance assessments are assessments where neither the taxpayer nor the court has affirmed that the amounts are owed. Write-offs represent unpaid tax assessments for which IRS does not expect further collections because of factors such as the taxpayer's death, bankruptcy, or insolvency. Of these three classifications of unpaid tax assessments, only net federal taxes receivable are reported on the financial statements.
	⁴ GAO-09-119.
	⁵ IRS reports federal taxes receivable on its balance sheet, net of an allowance for amounts considered uncollectible.
	⁶ IRS's master files contain detailed records of taxpayer accounts. However, the master files do not contain all the details necessary to properly classify or estimate collectibility for

unpaid tax assessment accounts.

in its required supplementary information. While IRS reports the taxes receivable balance derived from this process on its balance sheet, and the balances of compliance assessments and write-offs in its required supplementary information, it does not record these amounts into IRACS because they are the product of an annual statistical estimation process rather than a summation of taxpayer account transaction data. As a result, IRS does not have records to trace transactions from the taxes receivable amount and other unpaid assessment amounts reported on IRS's financial statements, through its general ledger system, and back to underlying transaction-level taxpayer source documents. Such traceability is necessary to enable IRS to ensure that recorded transactions are complete, accurate, and supported by underlying records. Consequently, IRACS does not substantially comply with the U.S. Government Standard General Ledger (SGL) at the transaction level, and Federal Financial Management Systems Requirements (FFMSR) embodied in OMB Circular No. A-127, Financial Management Systems.⁷

Recognizing the seriousness of this deficiency, IRS began phasing in the use of the Custodial Detail Data Base (CDDB) in 2006. One key objective of CDDB is to serve as a transaction-level subsidiary ledger for unpaid tax assessments by linking and classifying taxpayer account information from IRS's master files to IRACS, thus providing the transactional traceability. In fiscal year 2008, IRS enhanced CDDB to weekly analyze and record unpaid assessments balances from its master file, including related interest and penalty accruals, to its general ledger by the various financial reporting categories (taxes receivable, compliance assessments, and write-offs). These enhancements established CDDB's capability to function as a transaction-level subsidiary ledger for unpaid tax debt.

However, IRS cannot yet use CDDB as its subsidiary ledger for recording transaction-based tax debt information to its general ledger in a manner that ensures reliable internal and external reporting. While CDDB analyzes and classifies master file tax debt information into the various financial reporting categories, the analysis and classification contained material inaccuracies. For example, through its use of its statistical sampling and estimation techniques, IRS identified errors necessitating almost \$8 billion

⁷OMB, Circular No. A-127, *Financial Management Systems* (Washington, D.C.: Dec. 1, 2004). FFMSR require application of the SGL at the transaction level and state that conformance requires, among other items, that transaction detail for SGL accounts be readily available in the financial management system and be traceable to specific SGL account codes.

in adjustments to the 2009 fiscal year-end gross taxes receivable balance produced by CDDB. Accordingly, IRS must continue to use a statistical sampling and estimation technique in order to derive reliable amounts for taxes receivable and other unpaid assessments categories for internal and external reporting. While the use of CDDB has refined this process, it continued to take IRS several months to complete, required multibilliondollar adjustments, and produced amounts that were only reliable as of the last day of the fiscal year. Consequently, the lack of an effective transaction-level subsidiary ledger continues to inhibit IRS's ability to timely develop reliable financial and management reports useful for ongoing management decisions and external reporting in accordance with federal accounting standards.

During our fiscal year 2009 audit, we identified several systemic limitations in the programs used by CDDB that resulted in misclassifying tax debt accounts among the three financial reporting categories—taxes receivable, compliance assessments, and write-offs. We identified instances in which CDDB was unable to correctly classify an account module.⁸ Specifically, IRS had not written sufficient details into the CDDB classification program to allow it to sort through, identify, and analyze all the relevant transaction-level information required for proper classification. For example, when IRS records multiple tax assessments on a single account module, CDDB is currently unable to distinguish among and separately classify the various balances. In one instance we identified, a taxpayer filed a tax return but did not pay the entire amount of the tax liability reported on the return, which resulted in the amount owed being classified as a tax receivable.⁹ IRS later assessed additional taxes against the taxpayer for the same tax period through its Automated Underreporter program,¹⁰ but the taxpayer did not concur with the additional tax assessment. The additional assessment should have been classified as a

⁸A taxpayer may have multiple account modules within IRS's master files under a unique taxpayer identification number (i.e., social security number or an employer identification number). Each unique account module is identified by the taxpayer identification number, specific tax period (e.g., year, quarter), and tax type (e.g., excise tax, individual tax, payroll tax, etc.).

⁹According to federal accounting standards, the self-reporting of an outstanding tax liability establishes the outstanding balance as a tax receivable for financial reporting purposes.

¹⁰Automated Underreporter is an IRS program that compares information on tax returns to related information submitted electronically by third parties to identify potential unreported taxable income.

compliance assessment.¹¹ However, CDDB classified the entire outstanding balance as taxes receivable because the taxpayer's master file account module contained information that the taxpayer had filed a tax return.

In another example, CDDB was unable to analyze and properly classify related account modules associated with unpaid payroll taxes if IRS (1) assessed a trust fund recovery penalty (TFRP) against the officer of a business for a specific tax period and (2) assessed the same individual a TFRP from a different business for the same tax period.¹² IRS assessed a TFRP against an officer related to a defunct business's unpaid payroll taxes for a particular tax period. ¹³ The business had filed a tax return reporting the unpaid payroll taxes for the period. However, since the business was defunct. IRS's only recourse was to pursue collection on the TFRP that it assessed against the officer. In this situation, CDDB should have (1) classified the outstanding TFRP against the officer as taxes receivable, (2) classified a like amount of the business's outstanding payroll tax as a duplicate assessment that is not counted for financial reporting purposes, and (3) classified any remaining balance from the business's unpaid payroll tax account that is above the TFRP amount as a write-off. However, in this case, IRS had also assessed this same individual a TFRP related to another business for the same tax period. Because there were two separate TFRP assessments recorded on the individual's master file account module for the same tax period, CDDB was unable to process and correctly classify the related account modules. As a result, CDDB defaulted to classifying the business's outstanding payroll tax account as

¹³A defunct business is one that is no longer operating and does not have any assets IRS can levy to pay off some or all of the business's outstanding tax debt.

¹¹According to federal accounting standards, outstanding tax liabilities are to be classified as compliance assessments when there is no evidence that the taxpayer agreed with the tax assessment, and there is a court order in favor of IRS's assessment.

¹²When a business willfully fails to collect, account for, or pay the taxes it is legally required to withhold from its employees' wages, such as Social Security or individual income tax withholdings (what is commonly referred to as "trust fund taxes"), IRS assesses underpayment penalties against the business and may impose an additional trust fund recovery penalty (TFRP) against the responsible officers. Although IRS has the authority to assess the TFRP individually against all responsible officers, the full amount of the TFRP need only be paid once. Thus, IRS may record tax assessments against each of several individuals for the employee-withholding component of the payroll tax liability of a given business in an effort to collect the total tax liability of the company. See 26 U.S.C. § 6672 and implementing guidance for IRS policy in the *Internal Revenue Manual* at § 4.23.9.13, Trust Fund Recovery Penalty (May 14, 2008).

taxes receivable and classifying the individual's TFRP account as a duplicate assessment. Since the business was defunct and the amount of the payroll tax owed by the business was more than the amount of the TFRP assessment against the individual, this overstated the taxes receivable balance. Consequently, IRS had to make an adjustment to reduce the balance of taxes receivable on this account.

In addition to CDDB's systemic limitations, IRS's management and reporting of unpaid tax assessments also continued to be hindered by inaccurate tax records. During our fiscal year 2009 audit, we again found errors in taxpayer records resulting from IRS's not recording information accurately and timely. Such errors directly affect the accuracy of the tax debt information being classified by CDDB. Additionally, such errors can cause frustration to taxpayers who either have already paid taxes owed or who owe significantly lower amounts.

For example, in one case we reviewed, a taxpayer submitted a gift tax return with an associated payment of approximately \$3 million in fiscal year 2009. IRS recorded the tax return information in the taxpayer's master file account module but failed to record the receipt of the payment. This created a balance due within the account and led to IRS issuing two notices to the taxpayer requesting payment for an amount that had already been paid. Although IRS subsequently found and recorded the taxpayer's payment, it did so only after inconveniencing the taxpayer. In another case, IRS accepted a business's offer-in-compromise¹⁴ in April 2002 but did not record this information on the business's master file account module. Instead, IRS only recorded the submission of the offer, which suspended the automated countdown to the expiration date of the statutory collection period¹⁵ for the outstanding tax debt on the master file record. Because the taxpayer did not satisfy all the conditions of its offer, IRS did not abate the balance of the outstanding tax debt.¹⁶ If IRS had recorded the

 $^{^{14}}$ An offer-in-compromise is an agreement between a taxpayer and IRS that resolves the taxpayer's tax debt by accepting less than full payment. See 26 U.S.C. § 7122, 26 C.F.R. § 601.203.

¹⁵IRS has a statutory limitation on the length of time it can pursue unpaid taxes, generally 10 years from the date of the tax assessment. See 26 U.S.C. § 6502.

¹⁶Abatements are reductions in tax assessments and are a normal part of IRS's tax administration process. Abatements may occur for a number of reasons. For example, a taxpayer may file an amended return claiming a lower tax liability than previously reported or a qualifying corporation may claim a net operating loss which created a credit that can be carried back to reduce a prior year's tax liability.

acceptance of the offer in 2002, the countdown of the statutory collection period would have resumed and the taxpayer's account module would have been removed from IRS's systems when the statutory collection period expired in May 2008. Instead, as a result of IRS's processing error, the taxpayer's account balance was erroneously included in IRS's inventory of unpaid assessments during fiscal year 2009.

We again continued to find errors involving IRS's failure to properly record payments to all related taxpayer accounts associated with unpaid payroll taxes. As in prior years,¹⁷ IRS's systems are unable to automatically reflect a reduction in the amounts owed on the related accounts when the business or any officer of that business pays some or all of the outstanding taxes. Although IRS has made improvements in its processes for recording TFRPs over the last several years, our work in fiscal year 2009 continued to find deficiencies in this process, leading to errors in taxpayers' accounts. In our testing of 92 statistically selected payments received in the first 3 months of fiscal year 2009 that were recorded on TFRP accounts, we found 8 instances in which IRS did not properly record payments received on all related taxpayer accounts. Based on our testing, we estimate that about 8.7 percent of TFRP payment transactions in the first 3 months of fiscal year 2009 that were posted on TFRP accounts could contain inaccuracies.¹⁸

Furthermore, processing errors contributed to IRS's inability to timely release federal tax liens against taxpayers who have fully satisfied or are otherwise relieved of their tax liability. Such errors delayed the recording of taxpayers' satisfying payments, resulting not only in inaccurate tax records but also delays in IRS's release of federal tax liens. This, in turn, causes undue burden to taxpayers who are attempting to sell property or apply for commercial credit.¹⁹

Current systemic limitations and processing errors that caused inaccurate tax records resulted in IRS having to make numerous adjustments as part of its process for estimating the balance of net taxes receivable and other unpaid tax assessments. When IRS identified misclassified cases resulting from systemic limitations and errors similar to those described above

¹⁷GAO-09-119.

¹⁸We are 95 percent confident that the error rate does not exceed 15.1 percent.

¹⁹This issue is discussed further in the Compliance Issues section of this report.

	when reviewing its sample of unpaid assessment cases, it recorded adjustments to the affected account to reflect the correct value of that account at the point in time that IRS sampled the account information. On the basis of a statistical projection of these individual adjustments, IRS had to make multibillion-dollar adjustments to the year-end balances of all three categories of unpaid assessments generated by CDDB in order to produce reliable amounts for external reporting on its balance sheet and required supplementary information. Absent the use of this statistical estimation process, the various unpaid assessment balances produced by CDDB would have been materially inaccurate.
	The progress IRS has made to date with using CDDB data is an important step in moving toward a fully functioning subsidiary ledger that could provide for full traceability of detailed transaction information to the general ledger with respect to taxes receivable and the other unpaid tax assessments categories. Using unadjusted CDDB information to support the general ledger for the external reporting of taxes receivable and the other unpaid assessments categories would move IRS towards compliance with the SGL and FFMSR. ²⁰ However, IRS must fully address the issues that cause material inaccuracies in the unpaid assessments information produced by CDDB before it can rely on unadjusted CDDB data for financial reporting. This will require further enhancements to CDDB to enable it to more accurately distinguish between the three categories of unpaid tax assessments so that reliable transaction-based balances for each are ultimately recorded in the general ledger.
Information Security	IRS has demanding responsibilities in collecting taxes, processing tax returns, and enforcing the nation's tax laws, and relies extensively on computerized systems to support its financial and mission-related operations. Ensuring that taxpayer and financial information is adequately protected from inadvertent or deliberate misuse, fraudulent use, and improper disclosure, modification, or destruction requires effective information system controls. Further, ineffective information system controls can impair the accuracy, completeness, and timeliness of information used by management and, in the absence of effective compensating procedures, increase the potential for undetected material misstatements in the agency's financial statements.

 $^{^{\}rm 20} {\rm This}$ issue is discussed further in the Compliance Issues section of this report.

During fiscal year 2009, IRS made progress in addressing numerous information security weaknesses we identified in previous audits. For example, IRS (1) documented approved access privileges for its mainframe user groups, (2) implemented role-based access controls to reduce the number of users with special privileged access on the system supporting the Integrated Financial System (IFS),²¹ and (3) changed vendor-supplied database accounts and passwords to avoid potential use by malicious users.

Despite these actions, previously identified weaknesses in internal control over information security continue to place IRS systems at risk. For example, for its procurement system, IRS had not restricted users' ability to bypass application controls, and was not removing separated employees' access in a timely manner. Further, managers did not always follow required procedures to timely review employee access to sensitive areas at data centers to ensure that access was limited only to employees who needed it to perform their jobs. These unresolved weaknesses increase the risk that data processed by the agency's financial management systems are not reliable.

During our fiscal year 2009 audit, we identified additional significant weaknesses in internal control over information security that, along with previously identified weaknesses, continued to jeopardize the confidentiality, availability, and integrity of information processed by IRS's key systems, increasing the risk of material misstatement for financial reporting. For example, the operating system software supporting IFS has reached its "end of service" life.²² As a result, IRS may receive limited or no vendor maintenance support and security patches, thus increasing the risk that known information security vulnerabilities may be exploited. Also, about 120 IRS employees had access to key documents, including cost data for input to IFS and a critical process-control spreadsheet used in IRS's cost allocation process. However, fewer than 10 employees needed access to perform their jobs. The large number of employees with access

²¹IFS is IRS's administrative accounting system, which IRS uses to facilitate its core financial management activities, including general ledger, budget formulation, accounts payable, accounts receivable, funds management, cost management, and financial reporting.

²²A vendor will typically make support available to a buyer for a number of years after the product is shipped. However, after the product has reached its "end of service" life, the buyer will not receive patches, including security patches, unless it purchases additional services.

to these documents increases the chances that they may intentionally or unintentionally corrupt the data in these documents, which could result in incorrect input and processing, or both, thus jeopardizing the accuracy of the cost allocation output. In addition, IRS used weak encryption controls for user login to IFS servers, increasing the risk that user IDs and passwords could be used for malicious intent. Further, IRS was not always logging and auditing security-relevant events on its procurement system; this increased the risk that IRS may not be able to detect unauthorized access. Additionally, IRS had not always ensured it had appropriate separation of duties for its procurement system, as one individual was performing the roles of system and database administrators-critical functions that should be performed by separate individuals or groups. IRS used vulnerable software on key servers, exposing the organization to a vulnerability that could allow a malicious user to capture user IDs and passwords by redirecting internal users' access requests to other systems without their knowledge.

The weaknesses in IRS's financial systems are due in part to IRS's not fully implementing its information security program²³ to ensure that controls are effectively established and maintained. IRS has developed and documented its program, but it has not fully or consistently implemented program requirements for key information systems. For example, although IRS has developed and implemented a process to address deficiencies in its information security policies, procedures, and practices, it did not sufficiently verify whether remedial actions were implemented or effective in mitigating the vulnerability. To illustrate, IRS informed us that it had corrected about 40 percent of the previously reported weaknesses. However, we found that IRS had not fully implemented the remedial actions it reported for at least a third of those that IRS considered corrected. Until IRS takes additional steps to fully implement key elements of its information security program, such as improving its remedial action process and ensuring employee adherence to its security-related policies and procedures, its facilities, computing resources, and information will remain vulnerable to inappropriate use, modification, or disclosure, and agency management will have limited assurance of the integrity and reliability of its financial and taxpayer information.

²³In December 2002, Congress enacted the Federal Information Security Management Act of 2002 (FISMA), which requires agencies to develop, document, and implement an information security program. FISMA was enacted as title III of the E-Government Act of 2002, Pub. L. No. 107-347, 116 Stat. 2946 (Dec. 17, 2002). The agency information security program requirement is codified at 44 U.S.C. § 3544(b).

	Collectively, the newly identified deficiencies in fiscal year 2009 and the unresolved deficiencies from prior audits reduce IRS's ability to ensure that its financial and taxpayer information is secure and, in the absence of effective compensating procedures, increase the potential for undetected material misstatements in the agency's financial statements. We plan to issue a separate report on the deficiencies identified during fiscal year 2009 and the status of previously identified deficiencies.
	To address its information security weaknesses, IRS has various initiatives underway. IRS has developed and documented a detailed roadmap to guide its efforts in targeting critical weaknesses. The agency is also in the process of implementing a comprehensive plan to address numerous information security weaknesses, such as those associated with network and system access, audit trails, system software configuration, and contingency planning. According to the plan, the last of these weaknesses is scheduled to be resolved in the first quarter of fiscal year 2014. Additionally, IRS has targeted initiatives covering identity and access management, auditing and monitoring, and disaster recovery for fiscal year 2010. These efforts, if fully and effectively implemented, are positive steps towards improving the agency's overall information security posture.
Compliance Issues	Our tests of IRS's compliance with selected provisions of laws and regulations disclosed one instance of noncompliance that is reportable under U.S. generally accepted government auditing standards. This instance relates to the release of federal tax liens against taxpayers' property. We also found that IRS's financial management systems do not substantially comply with the requirements of the Federal Financial Management Improvement Act of 1996 (FFMIA).
Release of Federal Tax Liens	The Internal Revenue Code grants IRS the power to file a lien against the property of any taxpayer who neglects or refuses to pay all assessed federal taxes. The lien becomes effective when it is filed with a designated office, such as a courthouse in the county where the taxpayer's property is located. ²⁴ The lien serves to protect the interest of the federal government and as a public notice to current and potential creditors of the government's interest in the taxpayer's property. For example, federal tax liens are disclosed in credit reports of individuals. Under section 6325 of

²⁴26 U.S.C. §§ 6321, 6323.

the Internal Revenue Code, IRS is required to release federal tax liens within 30 days after the date the tax liability is satisfied or has become legally unenforceable or the Secretary of the Treasury has accepted a bond for the assessed tax.

In our prior audits, we found that IRS did not always release the applicable federal tax lien within 30 days of the tax liability being either paid off or abated, as required by the Internal Revenue Code.²⁵ In response, IRS has taken a number of actions over the past several years to improve its lien processing. For example, IRS centralized all lien processing at its Cincinnati Service Center Campus in 2005. In addition, in July 2006, IRS enhanced various lien processing–related exception reports to include a cumulative list of unresolved lien releases, allowing it to more readily track the release status and take corrective action.

Despite the actions IRS has taken to date to improve its lien release process, our work in fiscal year 2009 continued to find that IRS did not always timely release all tax liens where the taxpayer had paid in full or was otherwise relieved of a tax liability. In prior audits, we tested a statistical sample of tax cases with liens in which the taxpayers' total outstanding tax liabilities were either paid off or abated during the fiscal year under audit. Beginning in fiscal year 2006, IRS began performing its own test of the effectiveness of its lien release process as part of implementing the requirements of the revised OMB Circular No. A-123²⁶ and we reviewed its test results.

In our review and validation of IRS's testing of 59 statistically selected tax cases with liens in which the taxpayers' total outstanding tax liabilities were either paid off or abated during fiscal year 2009, we noted that IRS's testing identified 8 instances in which it did not release the applicable federal tax lien within the statutorily mandated 30 days. The time between

²⁵GAO-09-119.

²⁶OMB's revised Circular No. A-123, *Management's Responsibility for Internal Control*, became effective on October 1, 2005. Appendix A to OMB Circular No. A-123 provides internal control guidance and requirements for executive branch agencies to follow in conducting management's assessment of the effectiveness of internal control over financial reporting. On the basis of this assessment, agency management is required to prepare an assurance statement on the effectiveness of internal control over financial reporting to be included in its performance and accountability report. These requirements are applicable to the 24 Chief Financial Officers Act agencies, including the Department of the Treasury, of which IRS is a significant component.

	satisfaction of the liability and release of the lien ranged from 35 days to more than 123 days. On the basis of the sample, IRS did not release the lien within 30 days ²⁷ for an estimated 14 percent of unpaid tax assessment cases resolved in fiscal year 2009 for which it had filed a tax lien.
	Various IRS processing errors and delays resulted in IRS not releasing these liens timely. These issues are similar to those we reported in prior audits. ²⁸ We previously issued a report that discussed factors contributing to IRS's failure to timely release federal tax liens and made recommendations to address those issues. ²⁹ IRS has not yet completed actions to fully address all of these recommendations. Until IRS addresses the deficiencies we previously reported, as well as those it has identified through its own testing, IRS will not be able to ensure the timely release of liens. The continued failure to promptly release tax liens could cause undue hardship and burden to taxpayers who are attempting to sell property or apply for commercial credit.
Financial Management Systems' Noncompliance with FFMIA	In fiscal year 2009, we continued to find that IRS's financial management systems did not substantially comply with FFMIA requirements. Specifically, IRS's systems did not substantially comply with FFMSR, federal accounting standards (U.S. generally accepted accounting principles), and the SGL at the transaction level. In its fiscal year 2009 Federal Managers' Financial Integrity Act of 1982 assurance statement to the Department of the Treasury, IRS also reported that its financial management systems did not substantially comply with FFMIA requirements.
	IRS's core general ledger system for tax-related activities, IRACS, does not conform to the requirements of FFMSR, which are contained in OMB

²⁸GAO-09-119.

 $^{^{27}\}mathrm{IRS}$ reports it is 95 percent confident that the percentage of cases in which the lien was not released within 30 days does not exceed 23 percent.

²⁹GAO, Management Report: Improvements Needed in IRS's Internal Controls, GAO-07-689R (Washington, D.C.: May 11, 2007).

Circular No. A-127,³⁰ and also does not comply with the SGL at the transaction level. Specifically, as we noted earlier in this report, IRS continues to lack transaction traceability for taxes receivable, which in fiscal year 2009 was again the product of a complex statistical estimation process and was not recorded in IRACS, although it accounted for nearly 80 percent of the assets reported by IRS on its balance sheet as of September 30, 2009. IRACS also does not post transactions in conformance with SGL posting models. Also, as discussed previously, material weaknesses in IRS's internal control over information security continue to threaten the (1) integrity of the financial statements and the accuracy and availability of financial information needed to support dayto-day decision making and (2) confidentiality of proprietary information. In fiscal year 2009, we continued to identify weaknesses in controls for protecting access to systems and information, as well as weaknesses in other information security controls that affect IRS's key financial systems, specifically IFS. As discussed earlier, a key reason for the presence of these information security weaknesses in IRS's financial systems is that IRS has not yet fully implemented a security program to ensure that controls are effectively established and maintained.

IRS is in the process of implementing a significant enhancement to IRACS that it expects will bring this system into full conformance with the requirements of the SGL. This enhanced system, referred to as the Redesign Revenue Accounting and Control System (RRACS), is scheduled to become fully operational in February 2010. We will assess the SGL conformance of RRACS during our audit of IRS's fiscal years 2010 and 2009 financial statements.

IRS's financial management systems did not substantially comply with federal accounting standards in fiscal year 2009 because (1) IRS's automated systems for tax related transactions did not support the net taxes receivable amount on IRS's balance sheet and other required supplemental information related to uncollected taxes—compliance assessments, and write-offs—in accordance with Statement of Federal

³⁰OMB, Circular A-127, *Financial Management Systems* (Washington, D.C.: Dec. 1, 2004). FFMSR requires application of the SGL at the transaction level and states that conformance requires, among other items, that transaction detail for SGL accounts be readily available in the financial management system and be traceable to specific SGL account codes. In January 2009, OMB revised Circular No. A-127, effective October 1, 2009. The revised circular changed the requirements concerning how agencies determine their compliance with FFMIA.

Financial Accounting Standards No. 7, *Accounting for Revenue and Other Financing Sources and Concepts for Reconciling Budgetary and Financial Accounting*. To compensate, IRS relied on a complex statistical sampling process to estimate these amounts, and (2) IRS had two material weaknesses in its internal control.

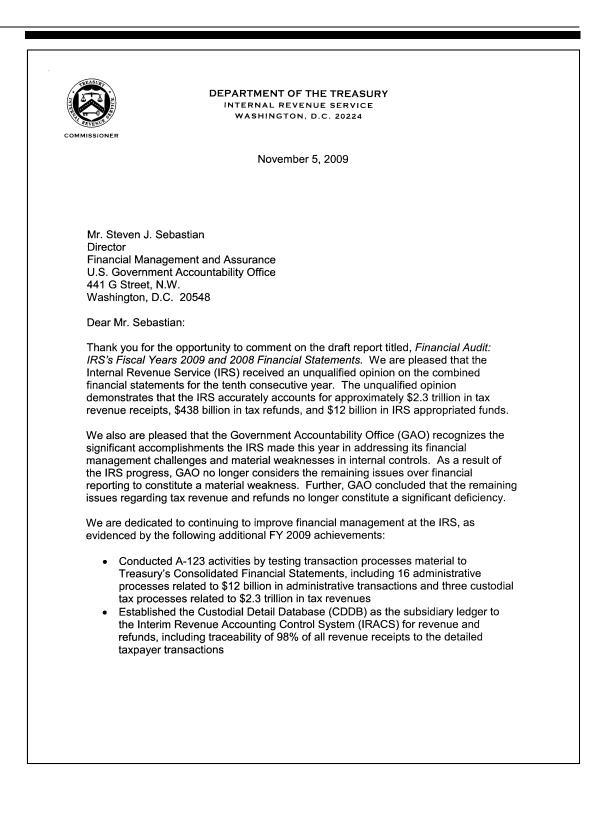
IRS has established a remediation plan to address the conditions that lead to its systems' substantial noncompliance with the FFMIA requirements. This plan outlines the actions to be taken to resolve these issues, many of which are long-term in nature and are tied to IRS's systems modernization efforts.³¹

 $^{^{31}}$ Section 803(c)(4) of FFMIA requires that Treasury, with the concurrence of the Director of OMB, specify the most feasible date for bringing its systems into substantial compliance with the three FFMIA systems requirements and designate a Treasury official who shall be responsible for bringing its systems into substantial compliance by that date.

Appendix II: Management's Report on Internal Control over Financial Reporting

DEPARTMENT OF THE TREASURY INTERNAL REVENUE SERVICE WASHINGTON, D.C. 20224 COMMISSIONER November 5, 2009 Mr. Steven J. Sebastian Director, Financial Management and Assurance U.S. Government Accountability Office 441 G Street, N.W. Room 5474 Washington, DC 20548 Dear Mr. Sebastian: The Internal Revenue Service (IRS) internal control over financial reporting is a process affected by those charged with governance, management, and other personnel, the objectives of which are to provide reasonable assurance that (1) transactions are properly recorded, processed and summarized to permit the preparation of financial statements in accordance with U.S. generally accepted accounting principles, and assets are safeguarded against loss from unauthorized acquisition, use, or disposition; and (2) transactions are executed in accordance with the laws governing the use of budget authority and other laws and regulations that could have a direct and material effect on the financial statements. IRS management is responsible for establishing and maintaining effective internal control over financial reporting. IRS management evaluated the effectiveness of IRS internal control over financial reporting as of September 30, 2009, based on the criteria established under 31 U.S.C. 3512, commonly known as the Federal Managers' Financial Integrity Act (FMFIA). Based on our evaluation, IRS has two material weaknesses in its internal control over financial reporting, specifically (1) unpaid tax assessments and (2) information security. IRS financial management systems do not substantially comply with the requirements of the Federal Financial Management Improvement Act (FFMIA). On this basis, management provides qualified assurance that as of September 30, 2009, IRS internal control over financial reporting was effective. November 5, 2009 Bouglas H. Shulman Date Commissioner alisin L. Doone November 5, 2009 Alison L. Doone Date Chief Financial Officer

Appendix III: Comments from the Internal Revenue Service



2 Enhanced financial management structure and processes to provide key management data on costs and enforcement tax revenue by publishing an IRS-wide Cost Accounting Manual and developing a plan to standardize the use of cost-based measures Ensured the continuity and resiliency of critical business processing systems by completing the development of disaster recovery plans for all General Support Systems Improving information security continues to be a priority for the IRS. During FY 2009 the IRS made notable accomplishments in this area. Specifically, we increased the security of IRACS, the Integrated Financial System, and the Treasury Information Executive Repository environment, by limiting access to a reduced number of authorized staff. IRS also instituted role-based access in financial management systems and implemented controls to enforce the use of strong passwords in accordance with the Internal Revenue Manual. I want to recognize GAO's support throughout the audit. While challenges remain, the IRS has established its ability to consistently produce accurate and reliable financial statements. We have a solid management team dedicated to promoting the highest standard of financial management, and we continue to increase the focus on information security and internal controls while improving financial reporting. Sincerely Douglas H. Shulman

GAO's Mission	The Government Accountability Office, the audit, evaluation, and investigative arm of Congress, exists to support Congress in meeting its constitutional responsibilities and to help improve the performance and accountability of the federal government for the American people. GAO examines the use of public funds; evaluates federal programs and policies; and provides analyses, recommendations, and other assistance to help Congress make informed oversight, policy, and funding decisions. GAO's commitment to good government is reflected in its core values of accountability, integrity, and reliability.
Obtaining Copies of GAO Reports and Testimony	The fastest and easiest way to obtain copies of GAO documents at no cost is through GAO's Web site (www.gao.gov). Each weekday afternoon, GAO posts on its Web site newly released reports, testimony, and correspondence. To have GAO e-mail you a list of newly posted products, go to www.gao.gov and select "E-mail Updates."
Order by Phone	The price of each GAO publication reflects GAO's actual cost of production and distribution and depends on the number of pages in the publication and whether the publication is printed in color or black and white. Pricing and ordering information is posted on GAO's Web site, http://www.gao.gov/ordering.htm.
	Place orders by calling (202) 512-6000, toll free (866) 801-7077, or TDD (202) 512-2537.
	Orders may be paid for using American Express, Discover Card, MasterCard, Visa, check, or money order. Call for additional information.
To Report Fraud,	Contact:
Waste, and Abuse in Federal Programs	Web site: www.gao.gov/fraudnet/fraudnet.htm E-mail: fraudnet@gao.gov Automated answering system: (800) 424-5454 or (202) 512-7470
Congressional Relations	Ralph Dawn, Managing Director, <u>dawnr@gao.gov</u> , (202) 512-4400 U.S. Government Accountability Office, 441 G Street NW, Room 7125 Washington, DC 20548
Public Affairs	Chuck Young, Managing Director, youngcl@gao.gov, (202) 512-4800 U.S. Government Accountability Office, 441 G Street NW, Room 7149 Washington, DC 20548