GAO

Report to the Committee on Finance, U.S. Senate

April 2006

TRADE ADJUSTMENT ASSISTANCE

Labor Should Take Action to Ensure Performance Data Are Complete, Accurate, and Accessible





Committee on Finance, U.S. Senate

Why GAO Did This Study

In the current tight budgetary environment, program performance is likely to be an increasingly significant factor used to help policymakers assess programs and determine funding levels. Given concerns over the quality of performance data for the Trade Adjustment Assistance (TAA) program and the importance of having meaningful information to assess program performance, we examined (1) whether the TAA performance data provide a credible picture of the program's performance, (2) what TAA performance data the Department of Labor (Labor) makes available to the public and states and the usefulness of the data for managing the program, and (3) what Labor is doing to address issues with the quality of TAA data submitted by states.

What GAO Recommends

GAO is recommending actions for Labor to help improve the completeness and accuracy of performance data, to make the performance data more informative, and to increase opportunities for states to share lessons learned on issues relevant to TAA data quality. In its comments, Labor did not disagree with our findings and recommendations and said the report will be helpful in its continuing efforts to improve the quality of TAA performance data.

www.gao.gov/cgi-bin/getrpt?GAO-06-496.

To view the full product, including the scope and methodology, click on the link above. For more information, contact Sigurd R. Nilsen at (202) 512-7215 or nilsens@gao.gov..

TRADE ADJUSTMENT ASSISTANCE

Labor Should Take Action to Ensure Performance Data Are Complete, Accurate, and Accessible

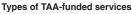
What GAO Found

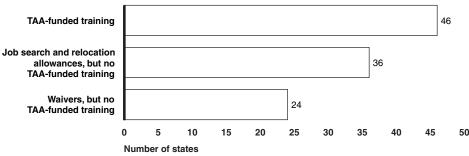
The performance information that Labor makes available on the TAA program does not provide a complete and credible picture of the program's performance. Only half the states are including all participants, as required, in the performance data they submit to Labor–states were more likely to report participants who received training than those who received other benefits and services but not training. In addition, many states are not using all available data sources to determine participants' employment outcomes. This may result in lower reported outcomes because states may be inaccurately recording some workers as unemployed who actually have jobs. To compile their performance data, some states are using manual processes or automated systems that lack key capabilities to help minimizes errors, but many states have plans to improve their systems' capabilities.

Labor reports data on TAA activity levels, services provided to TAA participants, and key performance measures. The performance data may be useful for providing a long-term national picture of program outcomes, but it represents participants who left the program up to 30 months earlier and, thus, is not useful for gauging the TAA program's current performance. Also, the performance information is not displayed using categories that would be informative to policymakers, such as type of service received and industry of dislocation. Most states find the performance information they receive from Labor to be at least moderately useful, but many want more information.

Labor has taken steps to improve the quality of TAA performance data, but issues remain. In 2003, Labor began requiring states to validate their data, and most states reported that this increased awareness of data quality at the state and local level. However, the validation process does not address the problem of participants being excluded from the performance data. In fiscal year 2006, Labor instituted a set of common measures, and many states reported they are experiencing delays in implementing all required changes. States also expressed interest in receiving more opportunities to share lessons learned on topics relevant to TAA data quality.

Number of States Including All or Most Participants in TAA Performance Data, by Type of Service Received





Source: GAO survey of state TAA officials.

Contents

Letter		1
	Results in Brief	2
	Background	4
	TAA Data Do Not Provide a Complete, Credible Picture of the	
	Program's Performance	12
	Labor Makes Some TAA Performance Data Available, but Its	
	Usefulness Is Limited	23
	Labor Has Taken Steps to Improve the Quality of Performance	
	Data, but Issues Remain	31
	Conclusions	39
	Recommendations for Executive Action	41
	Agency Comments	41
Appendix I	Objectives, Scope, and Methodology	43
Appendix II	Program Information in State TAA IT Systems	46
Appendix III	State TAA Administrative Allocations, Fiscal Years 2005-2006	48
Appendix IV	Comments from the Department of Labor	50
Appendix V	GAO Contact and Staff Acknowledgments	53
GAO Related Products		54

Tables		
	Table 1: TAA National Performance Goals and Outcomes, Fiscal	
	Years 2004 and 2005	10
	Table 2: Percentage of Participants Included in States' TAPR	
	Submissions Who Received Training	15
	Table 3: How TAA Performance Measures Changed under Common	
	Measures	36
	Table 4: Site Visit States and Local Areas	45
	Table 5: Program Information for Other U.S. Department of Labor	
	Employment and Training Administration Programs Contained in State IT Systems Head to Compile TAPP	
	Contained in State IT Systems Used to Compile TAPR Submissions	46
	Table 6: State TAA Training and Administrative Allocations, Fiscal	40
	Years 2005-2006	48
	1000 2000	10
Figures		
	Figure 1: Participants Who Received Training Are Most Likely to	
	Be Reported in States' TAPR Submissions	14
	Figure 2: Many States Are Using WRIS	18
	Figure 3: Many States Are Not Using Supplemental Data	19
	Figure 4: Number of States with TAA IT Systems That Currently	
	Have or Will Be Adding Certain Capabilities	21
	Figure 5: Period between When a TAA Participant Exits the	
	Program and When Data Are Reported to Labor	26
	Figure 6: Fiscal Year 2004 TAA Performance Data Represent	0.5
	Exiters from as early as Fiscal Year 2002	27
	Figure 7: Many States Found Labor's Performance Information to	29
	Be Moderately Useful Figure 8: Most States Reported That Additional Performance	49
	Information from Labor Would Be Useful for Program	
	Management Management	31
	Figure 9: States' View of How Labor's Data Validation Efforts Have	01
	Helped Them	32
	Figure 10: Most State Expressed Interest in Having More	
	Opportunities to Share Lessons Learned on Data Issues	35
	Figure 11: Most States Viewed Changes Needed for Common	
	Measures to Be a Burden	38
	Figure 12: Coordinating Exit Dates Was Change States Were Least	
	Likely to Expect to Have Completed in 2006	39

Abbreviations

A 7T7 A A	A 14	7T		A • . 4
ATAA	ΔΙΤΩΥΝΩΤΙΙΛΩ	Trade 4	annermant a	Accierance
$\Lambda 1 \Lambda \Lambda$	Alternative	Trauc r	Musument 1	13313tarice

ES Employment Service
HCTC Health Coverage Tax Credit
IT information technology

NAFTA-TAA North American Free Trade Agreement Transitional

Adjustment Assistance Office of Inspector General

OIG Office of Inspector General
OMB Office of Management and Budget
PART Program Assessment Rating Tool
TAA Trade Adjustment Assistance

TAA Trade Adjustment Assistance
TAPR Trade Act Participant Report
TRA Trade Readjustment Allowance
UI Unemployment Insurance

VETS Veterans Employment and Training Program

WIA Workforce Investment Act

WRIS Wage Record Interchange System

This is a work of the U.S. government and is not subject to copyright protection in the United States. It may be reproduced and distributed in its entirety without further permission from GAO. However, because this work may contain copyrighted images or other material, permission from the copyright holder may be necessary if you wish to reproduce this material separately.



United States Government Accountability Office Washington, DC 20548

April 25, 2006

The Honorable Charles Grassley Chairman The Honorable Max Baucus Ranking Minority Member Committee on Finance United States Senate

More than 150,000 manufacturing workers lost their jobs in fiscal year 2004 due to international trade. Most of these workers were eligible for services under the Trade Adjustment Assistance (TAA) program, the primary federal employment and training program serving trade-affected workers. TAA, funded at about \$1 billion in fiscal year 2005, provides workers with a variety of services, including training and income support after they exhaust their Unemployment Insurance (UI) benefits. The U.S. Department of Labor (Labor) oversees the program, and states and local areas administer services to TAA participants. Despite the role the TAA program plays in helping trade-affected workers transition to new employment, program outcomes have shown mixed results. Labor collects some key performance information from states and uses it to track program performance against three national goals in the areas of employment, job retention, and wages. Since 2001, the TAA program has exceeded the national goal for job retention in every year but one. However, it has failed to meet at least one of the national goals each year, and in fiscal year 2003, the program failed to meet all three. Further, the Program Assessment Rating Tool (PART)—a diagnostic tool that the Administration uses to help formulate the budget—rated the program ineffective, in part because it failed to meet its national goals. It is unclear, though, whether the outcomes reported in the goals accurately reflect the program's achievements. Our previous work and work by Labor's Inspector General have identified problems with the performance data states submitted to Labor—information was often incomplete, and many states did not validate the information they reported to Labor. While Labor has taken some steps to improve the performance data, it is not known whether the data currently collected on TAA performance are reliable.

In the current tight budgetary environment, program performance is likely to be an increasingly significant factor used to help policymakers assess programs and determine funding levels. Given concerns over the quality of TAA data and the importance of having meaningful information to assess

program performance, we examined (1) whether the TAA performance data provide a credible picture of the program's performance, (2) what TAA performance data Labor makes available to the public and states and the usefulness of the data for managing the program, and (3) what Labor is doing to address issues with the quality of TAA data submitted by states.

To address these questions, we conducted a Web-based survey of workforce officials in the 46 states that were allocated TAA funds in fiscal year 2005, and we obtained a 100 percent response rate. In addition, to gather in-depth information about how states manage their TAA performance data, we conducted site visits in California, Iowa, Ohio, Texas, and Virginia, where we interviewed state officials and visited at least one local area in each state. We selected these states because they represent different TAA data collection approaches (that is, states where data are entered into information technology [IT] systems at the local level and those where data are entered at the state level), received a relatively large share of TAA funds in fiscal year 2005, and are geographically dispersed. In addition, to gather insights into data management strategies and requirements, we interviewed Labor officials in headquarters and in the regional offices and experts on data quality. We also reviewed legislation, guidance, summaries of state TAA performance outcome information, participant data submitted by states to Labor, and other relevant reports and literature related to data quality. Our work was conducted between December 2004 and March 2006 in accordance with generally accepted government auditing standards. (See app. I for a detailed discussion of our scope and methodology.)

Results in Brief

The performance information that Labor makes available on the TAA program does not provide a complete and credible picture of the program's performance. Only half the states reported that the data they submit to Labor for determining progress toward national performance goals include all TAA participants who stop receiving benefits or services—that is, exit the TAA program—as Labor requires. Other states reported that they are more likely to include in their performance data participants who received TAA-funded training rather than those who received other TAA benefits but did not receive TAA-funded training. Labor does not currently have a process in place, such as a standard

¹Delaware, Hawaii, North Dakota, and Wyoming were not included in our survey because they were not allocated TAA funds in fiscal year 2005.

monitoring tool, to ensure that states are including all exiting participants in their data. As a result, the performance data are incomplete and may be skewed. Further, not all states obtain the documentation they need to verify that TAA participants' exit dates, used to develop the performance data, are accurate. Without such documentation, there is no assurance that the right participants are included and, therefore, that the employment outcomes are reliable. Some states are not using all available data sources to determine TAA participants' employment outcomes. This may result in lower reported outcomes because states may be inaccurately recording some workers as unemployed who actually have jobs. To compile TAA data, some states have IT systems with limited capabilities that may hinder their ability to ensure that the TAA data are complete and accurate. Nine states are using manual rather than automated processes to compile their TAA performance data, increasing the data's vulnerability to data entry errors, and only about half of the states' TAA IT systems can perform edit checks to help minimize errors. Many states are planning to make improvements to their TAA IT systems' capabilities this year. State TAA officials said that resource shortages contribute to their data problems.

Labor reports data on TAA petition and certification activity, program participation, and key performance measures, but this information may not be useful for gauging current program performance. This performance information may be helpful in providing a long-term national picture of program outcomes, but it does not represent a current picture of program performance. UI wage records—the primary data source for tracking TAA performance—provide a fairly consistent national view of TAA performance and allow for tracking outcomes over time. At the same time, the UI wage records suffer from time delays and, together with the use of longer-term outcome measures, such as employment retention, affect the timing of states' performance reports to Labor and, subsequently, the information that Labor makes publicly available. Most of the outcome data reported in a given program year actually reflect participants who left the program up to 2 years earlier. In addition, Labor does not consistently report TAA data by state or by services or benefits received—a step that would make the data more useful to policymakers. Most states reported that they find the TAA performance information they receive from Labor to be at least moderately useful, but many states would like additional information from Labor, such as how their TAA performance compares to that of other states and other federal employment and training programs.

While it has limited authority to hold states accountable, Labor has taken steps to improve the quality of TAA data submitted by states, but these steps do not fully address all issues. Labor has no mechanism to sanction states for poor performance or poor quality data because the law and current regulations do not provide one. However, beginning in 2003, Labor implemented a new data validation process for its TAA performance data that requires states to review a sample of participants' records and compare the data recorded for certain data elements to source files. While it is too soon to fully assess whether Labor's efforts have improved data quality, most states reported that Labor's new requirements have improved data accuracy and increased awareness of data quality at the state and local level. Labor has taken other steps to improve data quality such as providing additional guidance, training, and technical assistance. Yet most states reported that they do not currently have opportunities to share lessons learned with other states on various topics related to TAA data quality and expressed interest in having such opportunities. In fiscal year 2006, Labor is requiring changes in some TAA data-reporting requirements in order to implement a set of common measures for federally funded job training programs that share similar goals. Many states reported that the changes are burdensome, and some states are experiencing delays in implementing the changes.

To help ensure that TAA participant data reported by states is consistent, complete, and accurate, we recommend that Labor clarify reporting and documentation requirements, provide guidance to regional offices for assessing states' data collection processes, and create opportunities for states to share lessons learned on data quality issues. Finally, to make TAA performance information more useful for program management, we recommend that Labor provide performance information that is more detailed. In its written comments on a draft of this report, Labor did not disagree with our findings and recommendations and said the report will be helpful in its continuing efforts to improve the quality of TAA performance data.

Background

To assist workers who are laid off as a result of international trade, Congress passed the Trade Expansion Act of 1962 and created the Trade Adjustment Assistance program. Historically, the main benefits available through the program have been extended income support and training. Participants are generally entitled to income support, but the amount of funds available for training is limited by federal statute. Labor certifies groups of laid-off workers as potentially eligible for TAA benefits and

services by investigating petitions that are filed on the workers' behalf.² Workers are eligible for TAA if they were laid off as a result of international trade and were involved in making a product or supplying component parts to or performing finishing work for directly affected firms. Workers served by the TAA program have generally been laid off from the manufacturing sector.

Congress has amended the TAA program a number of times since its inception. For example, in 1974 Congress eased program eligibility requirements, and in 1988 Congress added a requirement that workers be in training to receive income support. In 1993 Congress created a separate North American Free Trade Agreement Transitional Adjustment Assistance (NAFTA-TAA) program specifically for workers laid off because of trade with Canada or Mexico.³ The most recent amendments to the TAA program were included in the TAA Reform Act of 2002 (Pub. L. No. 107-210), which was signed into law in August 2002. The Reform Act consolidated the former TAA and NAFTA-TAA programs into a single TAA program, doubled the amount of funds available for training annually, expanded program eligibility to more workers, extended the time periods covered by the program, and added new benefits.

Services Available under the TAA Program

Under the current TAA program, eligible participants have access to a wider range of benefits and services than before, including:

Training. Participants may receive up to 130 weeks of training, including 104 weeks of vocational training and 26 weeks of remedial training (e.g., English as a second language or literacy). On-the-job training is also available under TAA. Participants in TAA-approved training must attend training full-time.

²Not all workers covered by an approved TAA petition are individually eligible for TAA benefits and services. Individual eligibility also depends on factors including the timing and duration of a worker's layoff. In this report, when referring to workers eligible for the TAA program, we generally mean workers who have been certified as potentially eligible for the program.

³For more information on the earlier TAA programs see GAO, *Trade Adjustment Assistance: Trends, Outcomes, and Management Issues in Dislocated Worker Programs*, GAO-01-59 (Washington, D.C.: Oct. 13, 2000); GAO, *Trade Adjustment Assistance: Experiences of Six Trade-Impacted Communities*, GAO-01-838 (Washington, D.C.: Aug. 24, 2001).

Extended income support, or Trade Readjustment Allowances (TRA). Participants may receive up to 104 weeks of extended income support benefits after they exhaust the 26 weeks of UI benefits available in most states. This total includes 78 weeks while participants are completing vocational training and an additional 26 weeks, if necessary, while participants are completing remedial training. The amount of extended income support payments in a state is set by statute at the state's UI benefit level.⁴

During their first 26 weeks of extended income support, participants must be enrolled in training, have completed training, or have a waiver from this requirement; to qualify for more than 26 weeks of extended income support, participants must be enrolled in training. The TAA statute lists six reasons why a TAA participant may receive a waiver from the training requirement, including that the worker possesses marketable skills or that the approved training program is not immediately available. States must review participants' waivers at least every 30 days and if necessary may continue to renew participants' waivers each month throughout the initial 26 weeks of extended income support.

Job search and relocation benefits. Payments are available to help participants search for a job in a different geographical area and to relocate to a different area to take a job. Participants may receive up to a maximum of \$1,250 to conduct a job search. The maximum relocation benefit includes 90 percent of the participant's relocation expenses plus a lump sum payment of up to \$1,250.

Health Coverage Tax Credit (HCTC). Eligible participants may receive a tax credit covering 65 percent of their health insurance premiums for certain health insurance plans. To be eligible for the credit, trade-affected workers must be either receiving extended income support payments, or they must be eligible for extended income support but are still receiving UI payments, or they must be recipients of benefits under the wage insurance program. As a result, trade-affected workers who are still

⁴Extended income support payments may be reduced based on other income and training allowances.

⁵The four other reasons listed in the TAA statute are (1) worker will be recalled by former employer, (2) worker is within 2 years of retirement, (3) worker is unable to participate in training because of health problems, and (4) approved training is either not available or not available at a reasonable cost, or no training funds are available.

receiving UI rather than extended income support may register for the HCTC only if they are in training, have completed training, or have a waiver from the training requirement.

Wage insurance. The wage insurance program—known as the Alternative TAA (ATAA) program—is a demonstration project designed for workers age 50 and older who forgo training, obtain reemployment within 26 weeks, but take a pay cut. Provided the participant's annual earnings at his or her new job are \$50,000 or less, the benefit reimburses 50 percent of the difference between the participant's pre- and postlayoff earnings up to a maximum of \$10,000 over 2 years.

Certification Process and Eligibility Requirements

The process of enrolling trade-affected workers in the TAA program begins when a petition for TAA assistance is filed with Labor on behalf of a group of laid-off workers. Petitions may be filed by entities including the employer experiencing the layoff, a group of at least three affected workers, a union, or the state or local workforce agency. The TAA statute lays out certain basic requirements that all certified petitions must meet, including that a significant proportion of workers employed by a company be laid off or threatened with layoff. In addition to meeting these basic requirements, a petition must demonstrate that the layoff is related to international trade. The law requires Labor to complete its investigation, and either certify or deny the petition, within 40 days after it has received it. When Labor has certified a petition, it notifies the relevant state, which has responsibility for contacting the workers covered by the petition, informing them of the benefits available to them, and telling them when and where to apply for benefits.

Workers generally receive services through a consolidated service delivery structure called the one-stop system, where they can access a broad range of services beyond TAA, including the Workforce Investment Act (WIA) Dislocated Worker program, the Wagner-Peyser Employment Service (ES) program, and services funded by the WIA National Emergency Grants. Training for trade-affected workers may be funded by TAA or by one of the WIA funding sources. Workers often meet one on one with a case manager who may assess worker's skills and help decide what services

⁶State officials generally have responsibility for approving training and determining eligibility for extended income support, while local one-stop centers are the main point of intake and actual delivery of TAA services and benefits.

they need. Because the TAA program has limited funds that can be used for case management and program administration, these case management services are often performed by ES or WIA Dislocated Worker program staff. When this occurs, participants are often co-enrolled in WIA or ES as well as TAA.

TAA Funding

About \$750 million was appropriated for income support for trade-affected workers for fiscal year 2005, while another \$259 million was appropriated for training, job search and relocation allowances, and administrative costs. Of the \$259 million, \$220 million is set aside for training, and Labor allocates 75 percent of it to states according to a formula that takes into account each state's previous year allocations, accrued expenditures, and participant levels. Labor holds the remaining 25 percent of training funds in reserve, to distribute to states throughout the year according to need. To cover administrative costs associated with training under the TAA program, Labor allocates additional administrative funds to each state equal to 15 percent of its training allocation.

TAA Performance Reporting System

Labor is responsible for monitoring the performance of the TAA program. In fiscal year 1999, Labor introduced a new participant outcomes reporting system, the Trade Act Participant Report (TAPR), that was designed to collect national information on TAA program participants, services, and outcomes. States are required to submit TAPR reports to Labor each quarter, with data on individuals who exited the TAA program. The TAPR data submitted by states are used to calculate national and state outcomes on the TAA performance measures for each fiscal year, which include (1) the percentage of participants that found jobs after exiting the program (reemployment rate), (2) the percentage of those participants who were employed after exiting the program who were still employed 9 months later (retention rate), and (3) the earnings in their new jobs compared to prior earnings (wage replacement rate).

⁷Unlike other federally funded employment and training programs that operate on a program year basis, the TAA program operates on a federal fiscal year basis, that is, fiscal year 2004 ran from October 1, 2003, to September 30, 2004.

⁸To cover the cost of administration, states also receive an additional 15 percent of any additional funding they receive from the reserved training funds or the job search/relocation allowances.

Labor's guidance requires states to include in their TAPR submissions all TAA participants who exit the program, that is, stop receiving benefits or services. Under Labor's guidance, a participant is defined as any individual who receives any TAA benefit or service, including extended income support payments, training, or job search and relocation allowances. According to this definition, participants would include those who, for example, received only extended income support and a waiver that allowed them to forgo training.

TAPR reports include data on each exiter's characteristics, services received, and employment outcomes. Data on characteristics, for example, should include the worker's date of birth, gender, ethnicity, educational level, and layoff date. Data on services received should include data on training (such as dates the participant entered and completed training, and the type of training received), on other TAA benefits received (such as extended income support, job search allowance, and relocation allowance), and on co-enrollment in WIA or other federal programs. Data on outcomes should include the date the worker exited the TAA or other federal program, whether the worker was employed in the first full quarter after exit, whether the worker was employed in the third full quarter after exit, and the worker's earnings in these quarters. Where possible, outcome data are to be obtained from state UI wage records.

Labor uses the TAPR data to track TAA program outcomes against national goals. Unlike the WIA programs, however, TAA has no individual state performance goals, and states do not receive incentives or sanctions based on their performance levels, nor are they otherwise held accountable for their performance. At the national level, the TAA program has failed to meet at least one of its performance goals each year since 2001, the first year for which goals were set. Table 1 shows goals and outcomes for fiscal years 2004 and 2005.

Table 1: TAA National Performance Goals and Outcomes, Fiscal Years 2004 and 2005

	Fiscal year 2004		Fiscal year 2005	
Measure	Goal	Outcome	Goal	Outcome
Wage replacement	90%	73%	80%	76%
Reemployment rate	70%	62%	70%	70%
Retention rate	88%	86%	89%	91%

Source: Department of Labor.

Note: Bold denotes TAA program goal met or exceeded.

In addition to submitting TAPR data, states also submit data to Labor on TAA services and expenditures each quarter through the Form 563. Form 563 includes counts of participants receiving TAA services, while TAPR includes individual-level data on former participants who have exited the program. States are required to submit each quarter's Form 563 data about 1 month after the end of the quarter. Form 563 includes data on services such as the number of new training participants (by type of training—occupational, remedial, and on-the-job), the number of workers in training at the end of the quarter, the number of training waivers issued, and the number of recipients of job search and relocation allowances, and expenditures on extended income support.

Common Measures

In response to an Office of Management and Budget (OMB) initiative, Labor recently began requiring states to implement common performance measures for WIA programs. OMB established a set of common measures to be applied to most federally funded job training programs that share similar goals. Labor further defined the common measures for all of its Employment and Training Administration programs and required states to implement these measures beginning July 1, 2005. Because it operates on a fiscal year rather than a program year basis, Labor required the TAA program to implement the measures by October 1, 2005.

In addition to standardizing the performance measures, the common measures guidance also standardizes the definition of exiters across all programs. An exiter is defined as any participant who has not received a

⁹See GAO, Workforce Investment Act: Labor Should Consider Alternative Approaches to Implement New Performance and Reporting Requirements, GAO-05-539 (Washington, D.C.: May 27, 2005).

service funded by the program or funded by a partner program for 90 consecutive calendar days and is not scheduled for future services. The exit date is defined as the last date of service. For TAA participants, the exit date may be the training completion date, but if additional services are provided after training is completed, or if the participant is continuing to receive TRA, he or she would not be exited from the program. Some services are not significant enough to delay exiting, however. These include receiving UI benefits, some case management services, and postplacement follow-up.¹⁰

Flow of Data for Collecting and Reporting TAA Data

The process of collecting and reporting TAA performance data involves all three levels of government. Participant forms and case files are generally collected and organized by frontline staff in local areas, usually at the one-stop. In some states, local staff may enter some of the information into an IT system that is either integrated with the state's IT system or able to create an electronic file to transmit to the state. In other states, paper case files are physically transferred to state officials for data entry.

At the state level, TAA data are often maintained in more than one IT system. For example, benefit payment information is usually in the same IT system that houses Unemployment Insurance payment information. However, information on participant characteristics and services (including status of training and whether or not the individual has exited) resides in one or more other systems. In some states, this participant information remains as a paper case file until it is determined that the participant has exited, and it is time to include him or her in the TAPR submission.

To compile the TAPR submission, state agencies administering TAA typically match participant records to their state's UI wage record system to determine whether these former participants are employed and, if so, the wages they are earning. In some states, staff must manually enter information obtained from the UI wage record system into the TAPR file, while other states have IT systems capable of automatically matching UI data with participants' records. States may also use the Wage Record Interchange System (WRIS) to match participant records to other states'

¹⁰Labor distinguishes between UI benefits and TRA benefits in determining exit because TRA benefits are tied to continuous participation in skills training or having a waiver of that requirement.

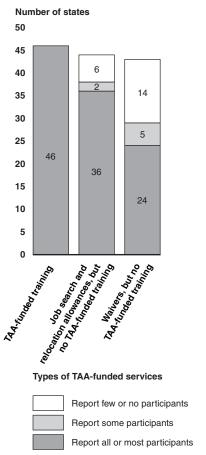
UI wage records for participants who found jobs in other states. Some states may link participant records to other partner programs' IT systems to track activities across programs or to determine if the participant has exited all programs. Once Labor receives the TAPR data, officials perform edit checks and calculate performance levels at the national and state level.

TAA Data Do Not Provide a Complete, Credible Picture of the Program's Performance TAA performance data are incomplete and may be inaccurate. States report that they are not including all TAA participants in their TAPR performance data, despite Labor's requirement that all participants be included after they exit the program. In addition, some states may not have documentation to verify the accuracy of participants' exit dates in TAPR and are not using all available data sources to determine TAA participants' employment outcomes. Furthermore, 1 state in 5 is using manual rather than automated processes to compile TAPR data, and others have IT systems with limited capacity to control for errors. Having such IT systems could hinder states' ability to ensure that the data are complete and accurate. However, many states are planning to make improvements to their TAA IT systems' capabilities this year. Some state TAA officials said that resource constraints have made it difficult to ensure their data are complete and accurate.

TAA Performance Data Are Incomplete and May Be Inaccurate Many states are not including all exiting participants in the TAPR submissions that Labor uses to calculate performance outcomes for TAA participants, such as the reemployment and retention rates. Participants who received training were most likely to be included in states' TAPR data, but those who had training waivers and had not received training were least likely to be included. Only 23 of the 46 states we surveyed reported that they are including in their TAPR submissions to Labor all exiting participants, regardless of the type of benefit or service they received. Fourteen states reported that participants who received waivers but did not receive training were unlikely to be included in the TAPR (see fig. 1), and 3 states reported that they do not include any participants unless they receive training. This finding is consistent with a review by Pennsylvania's state auditor that found that participants who received waivers from training were not included in their TAPR submissions.¹¹

¹¹Commonwealth of Pennsylvania's Office of the Budget and Comptroller Operations, Single Audit Report for Fiscal Year Ended June 30, 2003 (Harrisburg, Pennsylvania: Aug. 31, 2005).

Figure 1: Participants Who Received Training Are Most Likely to Be Reported in States' TAPR Submissions



Source: GAO survey of state TAA officials.

Note: States that did not respond or that responded "uncertain" to the specific survey questions analyzed for the figure were not included in the analysis.

Our review of the TAPR data states submitted to Labor during fiscal year 2005 confirms our survey results—some states appear to be excluding some of their participants in their TAPR data files. For example, 9 states only included in their TAPR submissions participants who received training. Another 12 states had TAPR submissions composed almost exclusively (97 to 99 percent) of participants who received training (see table 2). However, several states did include relatively more of the participants who had not received training. For example, for 6 states, under 60 percent of the participants reported in the TAPR had received training. We have no other reliable source of data to help us assess what

proportion of participants nationwide actually receive training and, therefore, what the proportion in the TAPR should be. In a recent study that examined services and outcomes for five trade-related layoffs, however, we found that between 9 and 39 percent of potentially eligible TAA participants enrolled in training. ¹² Excluding certain participants from the TAPR could skew the TAA performance outcomes calculated by Labor because the outcomes may be disproportionately based on participants who received TAA-funded training.

Table 2: Percentage of Participants Included in States' TAPR Submissions Who Received Training

	Percentage of participants included in TAPR		
Number of states	Received other benefits or services but no training	Received training	
9	None	100	
12	0.1—3	97—99.9	
11	4—20	80—96	
8	21—40	60—79	
6	Over 40	Under 60	

Source: GAO analysis of TAPR data submitted to Labor during fiscal year 2005.

Labor does not have a process in place to ensure that states are including in their TAPR submissions all exiting TAA participants. Labor's regional offices may review whether states' TAPR submissions are complete during their state monitoring visits. However, because Labor has not had a standard monitoring tool, there has been no assurance that the regional offices were consistently reviewing whether all exiting participants are reported in states' TAPR data. Labor officials tell us that they are currently developing a core monitoring guide, but it is not clear if the guide will address this issue.

Despite the importance of accurately identifying exiters, the exit dates themselves may not be accurate because some states do not consistently obtain proper documentation to verify the dates. Accurate exit dates are critical to TAA performance data for two reasons. First, a participant's exit

¹²GAO, Trade Adjustment Assistance: Most Workers in Five Layoffs Received Services, but Better Outreach Needed on New Benefits, GAO-06-43 (Washington, D.C.: Jan. 31, 2006). For this study, potentially eligible participants are defined as all workers covered under the certification, whether or not they enrolled in the TAA program.

date determines if the individual should be included in the state's TAPR submission to Labor. Second, the timing of the date of exit determines when a participant's employment outcomes will be assessed. Labor's guidance requires that states have documentation for participants' exit dates but does not specify the type of information that needs to be included in the documentation. For example, for participants who received training, it does not specify that the documentation should demonstrate that training was actually completed. Such documentation could include certificates of training completion, attendance records, or reports from training providers.

TAA officials in 4 of the 5 states we visited said they had a process for obtaining documentation to show that participants completed training, but it is not clear whether such processes are uniformly followed by states. Officials in 3 states said that they receive training certifications, either from participants or from trainers, that show that training was completed. In another state, a TAA official said that the state sends participants a follow-up survey after training to verify that the training was completed, but some participants do not return the survey. Officials in 1 of the 5 states we visited said they did not have a process for certifying or documenting that participants completed training.

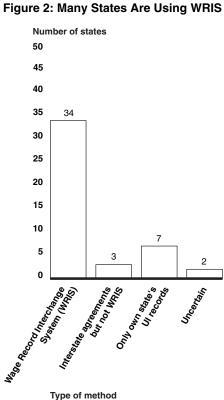
A recent review in 4 other states by Labor's Office of Inspector General (OIG) confirmed that states do not have effective processes for verifying exit dates. In its review of 150 TAA case files, the OIG found that there was no documentation in any of the reviewed files to verify that the participants had completed the program on the recorded date of exit. OIG reported that states often recorded an anticipated date of exit when participants first entered the program, but did not collect any further documentation to confirm that participants had completed the training, and if so, whether they had completed training on the originally recorded date. The OIG recommended that Labor ensure that states collect and record TAA participants' actual date of exit, maintain the source documentation for such exit dates, and make the documentation readily available for review. According to an OIG official, Labor had not implemented these recommendations as of January 2006.

¹³Office of Inspector General, U.S. Department of Labor, *GPRA Data Validation Review: Trade Adjustment Assistance Program*, (Department of Labor Office of Audit Report Number 22-05-007-03-330, Sept. 15, 2005).

Some States Are Not Using All Available Data Sources to Determine Employment Outcomes for TAA Participants Some states are not using all available data sources to determine TAA participants' employment outcomes. Labor requires states to use UI wage records to determine the employment outcomes of participants reported in the TAPR. However, each state's wage record database includes only wage data on workers within the state and does not have data on participants who found employment in another state.

To help track employment outcomes of TAA participants across state lines, states can obtain their employment and earnings information using other methods. Labor encourages states to use WRIS, a data clearinghouse that makes UI wage records available to participating states seeking information on TAA participants who may have found employment outside their state. 14 Thirty-four of the 46 states we surveyed reported that they routinely use WRIS to obtain employment outcome data on former TAA participants (see fig. 2). Three states reported that they do not use WRIS but instead routinely use interstate agreements with individual states to obtain employment outcome data. Opting to use interstate agreements with individual states instead of using WRIS is likely to result in access to fewer states' UI wage records than states would have if they used WRIS and may result in lower reported outcomes. Seven states use only their own states' UI wage records to determine participants' employment outcomes. State TAA officials cited several reasons for not using WRIS, including that it took too long to receive the needed information and it was not a priority for the state. Six states that do not currently use WRIS said that they plan to begin using this system in the future.

¹⁴According to an official involved in the operation of WRIS, all states except Hawaii currently provide UI wage data to WRIS.



Source: GAO survey of state TAA officials.

Nearly half of the 46 states are not routinely using other supplemental information sources even though it may be the only way to collect outcome information for certain participants. UI wage records, which cover about 94 percent of workers, do not include some categories of workers, such as self-employed persons, most independent contractors, military personnel, federal government workers, and postal workers. To document the employment status of these workers in the TAPR, states can use supplemental data, such as pay stubs and follow-up surveys sent to participants after they leave the program. Using supplemental data is likely to provide a more complete picture of participant outcomes because it helps states avoid inaccurately recording participants as unemployed in the TAPR. In an earlier report on WIA performance data, 23 of the 50

states told us they needed to use supplemental data in order to meet their expected performance levels for the reemployment measure under WIA.¹⁵

Twenty-two states reported that they rarely if ever collect supplemental data to obtain outcome information on TAA participants (see fig. 3). State TAA officials said that they did not collect supplemental data because

- states' TAA IT systems lacked the capacity to record supplemental data;
- they judged data collected through UI wage records and WRIS as sufficient, or collecting supplemental data was not required; and
- they lacked sufficient resources.

Frequency of use

Rarely or never

Sometimes

Always or often

0 5 10 15 20 25

Number of states

Source: GAO survey of state TAA officials.

Some States' TAA IT Systems Have Limited Capacity to Help Ensure Data Quality

Some states reported IT system limitations that could hinder the states' ability to ensure their TAA data are complete and accurate.

Use of manual processes for compiling data. Nine states reported that they compile their TAPR report manually by entering data from various sources into a spreadsheet or other database. For example, 1 state reported that its TAPR submission was compiled every quarter by culling data from the actual case files housed in a state official's office. Of the 9 states that reported compiling their TAPR manually, 4 keypunch their UI

¹⁵GAO, Workforce Investment Act: States and Local Areas Have Developed Strategies to Assess Performance, but Labor Could Do More to Help, GAO-04-657 (Washington, D.C.: June 1, 2004).

data on employment outcomes into their TAPR data rather than electronically transferring the data from the UI wage record file. Using manual rather than automated processes increases the opportunity for errors to be introduced into the data through data entry. Six states responding to our survey expressed concern that errors in data entry may be one of the main causes of incomplete or inaccurate TAA data.

One state's process for manually compiling the TAPR illustrates opportunities to introduce errors into the data. In this state, staff at the state level enter data on TAA participants' training contracts into a contract database. To compile the TAPR, they identify participants in the contract database whose training was scheduled to be completed during the quarter covered by the TAPR, and they enter data on those participants into a new spreadsheet. To identify employment outcomes for the TAPR, the staff look up the exiting TAA participants on printouts from the state's UI wage record system and manually enter data on the participants' employment status and wages into the spreadsheet. The data from the spreadsheet are then converted into the TAPR reporting format and sent to Labor.

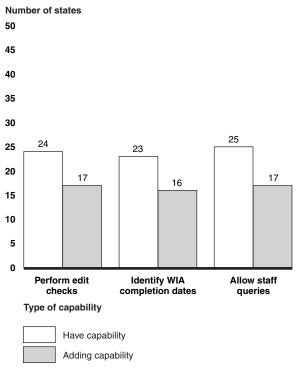
Limited IT system capabilities. Many states' IT systems for compiling TAA data do not have certain IT system capabilities, such as performing edit checks, that help a state report complete and accurate data to Labor. Only 15 of the 46 states we surveyed had TAA IT systems with each of three such capabilities:

- Performing edit checks to prevent data errors: Edit checks aid in identifying invalid data, such as an entry in a date field that is not a date.
- Identifying dates TAA participants completed WIA-funded services: The ability to identify when TAA participants complete WIA-funded services can help ensure that TAA participants are not counted in the TAPR report while they are still receiving services under WIA. If participants are still receiving services, then it is too soon to assess their employment outcomes in the TAPR report.
- Allowing staff to query the system to assess data reliability and completeness: Queries allow staff to pull certain information out of the system to answer questions, and without this capability, staff may not be able to properly assess data quality and diagnose data problems. For example, in one local area we visited, a TAA specialist who is responsible for reporting on numerous TAA participants described

having great difficulty determining if training completion dates had been entered for participants as appropriate because the specialist could not query the system to get a list of participants and their training status.

More than half of the states told us they had plans to make at least one of these system improvements during the next year. For example, 17 states reported plans to improve their TAA IT systems' capability to perform edit checks (see fig. 4).

Figure 4: Number of States with TAA IT Systems That Currently Have or Will Be Adding Certain Capabilities



Source: GAO survey of state TAA officials.

Some states with electronic systems may have the capability to track TAA participants across other programs serving them, but several do not. Out of the 37 states that told us they had electronic systems to compile their TAPR data, 29 states said this same system captures program information for WIA programs, and similarly, 29 said the system captures information for Employment Services. Thirteen states said that these capabilities extended to all six programs and benefits that we examined, which

includes, in addition to WIA and ES, Trade Readjustment Allowance, National Emergency Grants, Veterans Employment and Training Program, and UI. See appendix II for a complete listing of states' systems linkages.

In addition, several states commented on our survey that they have planned enhancements to their TAA IT systems that may help coordinate across programs and increase the likelihood of capturing more outcomes:

- *Improving coordination of data across programs*: Six states reported planning changes, such as developing a single case management system for several programs that would allow more coordination of data across programs.
- *Transitioning from manual to electronic processes*: Two states that have been using manual processes reported plans to develop electronic interfaces to capture needed data for the TAPR.
- Adding capacity to record supplemental data: Two states reported that their IT system changes will enable them to begin recording supplemental data for use in determining TAA participants' employment outcomes.

Some States Told Us Limited Resources Contributed to TAA Performance Data Problems

Some states reported that limited TAA administrative funds hindered their ability to ensure the quality of the TAA performance data they collect and maintain. To cover their TAA program's administrative costs, states receive an allocation each year equal to 15 percent of their TAA training allocation. In fiscal year 2006, 9 states received less than \$100,000 in TAA administrative funds, and another 10 states received between \$100,000 and \$300,000. These funds are used to cover all the administrative activities of the program, such as reviewing waivers and training plans, processing applications for job search or relocation allowances, and any associated data collection and reporting. Some states also use these funds for direct case management services to participants because they are the only TAA funds available to provide these services. However, we recently reported that state officials told us the TAA administrative funds were often insufficient to meet the case management needs of the program and they relied on other programs to provide those services. ¹⁶ (For a complete listing of each state's TAA training and administrative funds, see app. III.)

¹⁶See GAO-06-43.

State and local TAA officials said that resource shortages contribute to difficulties in identifying exit dates, using supplemental data sources, and entering data in a timely manner. For example, one state official commented on our survey that TAA case managers often do not have enough time to follow up with participants to learn about their status after they have been sent to training. Another state official said that insufficient case management can delay the identification of participants exiting the program. Officials in 2 other states told us that supplemental data were too time-consuming and burdensome to collect, given the program's current funding levels. Officials said that resource limitations also presented challenges in entering the data in a timely manner. An official in one local area we visited reported a tremendous backlog in entering TAA participant data into the IT system because there were just two staff to handle approximately 1,000 TAA cases. Similarly, in another local area, the office manager told us that TAA staff were spread too thinly, a condition that adversely affected the collection and entry of TAA data.

Labor Makes Some TAA Performance Data Available, but Its Usefulness Is Limited

Labor reports data on TAA petition and certification activity, program participation, and key performance measures, but this information may not be useful for gauging current program performance. The information may be helpful in providing a long-term national picture of program outcomes, but it represents past, rather than current, performance. UI wage records—the primary data source for tracking TAA performance provide a fairly consistent national view of TAA performance and allow for tracking outcomes over time. At the same time, the UI wage records suffer from time delays and, together with the use of longer-term outcome measures, affect the timing of states' performance reports to Labor and, subsequently, the information that Labor makes publicly available. Most of the outcome data reported in a given program year actually reflect participants who left the program up to 2 years earlier. In addition, Labor does not consistently report TAA data by state or industry or by services or benefits received—a step that would make the data more useful to policymakers. States responding to our survey reported that they would like additional information from Labor, such as how their TAA performance compares to the performance of other states and other federal employment and training programs.

Publicly Available TAA Data Do Not Provide a Clear Picture of Current Program Performance Labor makes some TAA statistics available through postings on its Web site and through published reports, but they do not provide useful information on current performance. ¹⁷ Labor provides some TAA activity and participant data by fiscal year including

- number of petitions received, certifications issued, and denials by state;
- distribution of certifications by industry;
- number of new participants receiving extended income support payments or training; and
- summary statistics on former TAA participants (such as race, education level, and benefits and services received).

In addition to reporting on TAA activity and participant data, Labor also reports on three key TAA performance measures. The TAPR data submitted by states are used to calculate national and state outcomes on the TAA performance measures—wage replacement, reemployment, and retention—for each fiscal year. In 2005, Labor made state-by-state TAA outcome information publicly available for the first time. According to Labor officials, making this information public represents an effort to emphasize performance, and they intend to post state-by-state outcome information on the Web site for all future fiscal years. Labor's regional offices directly provide states with information on their TAA performance relative to the program's national goals. Some regional offices also provide states with reports showing the performance of all states in the region, according to officials we interviewed.

However, the information Labor makes publicly available may not provide a clear picture of current TAA performance because, in addition to being incomplete and perhaps inaccurate, the data represent past performance and are not consistently reported by type of service, state, or industry.

Data represent past performance. Because TAA performance is measured using UI wage records and long-term performance measures such as employment retention, the most up-to-date TAA performance data currently available may represent performance from several years in the past.

¹⁷Labor's Web site for TAA statistics can be found at http://www.doleta.gov/tradeact/taa_stats.cfm.

Use of wage records: Using UI wage records to measure outcomes provides a common yardstick for making long-term comparisons across states because they contain wage and employment information on most workers. At the same time, these files suffer delays between the time an individual gets a job and when this information appears in wage records. State procedures for collecting and compiling wage information from employers can be slow and time-consuming. Data are collected from employers only once every quarter, and employers in most states have 30 days after the quarter ends to report the data to the state. For example, the wage report for the last calendar quarter of the year (ending on December 31) is due to the state on January 31. We previously reported that for the majority of states, the delay between the time an individual gets a job and the time this information appears in wage records is up to 4 months. ¹⁸

Design of measures: In addition to using a job placement measure, Labor also uses two longer-term measures to gauge TAA performance—an earnings measure and a job retention measure. These measures may be useful for assessing how well the program is meeting its long-range goals to increase the employment, retention, and earnings of participants. However, the use of these measures requires states to wait from one to three quarters after participants exit the TAA program before measuring the outcomes. For example, although states record whether participants entered employment in the first guarter after exit, two more guarters must elapse before employment retention is measured. Participants who exit the TAA program have their outcomes assessed in the first, second, and third quarters after exit. However, data to measure all outcomes are not available until the fifth quarter after exit, and the outcomes are not submitted to Labor until midway through the sixth quarter. Figure 5 illustrates the time it takes before a TAA participant would be included in performance outcome calculations.

¹⁸GAO-04-657.

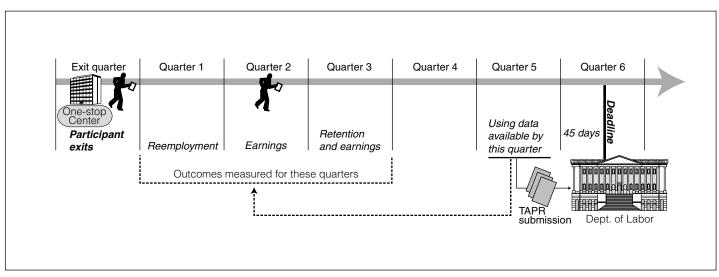


Figure 5: Period between When a TAA Participant Exits the Program and When Data Are Reported to Labor

Source: GAO analysis of Department of Labor guidance and Art Explosion.

Note: The outcome measures shown in this figure are those used prior to implementation of common measures in fiscal year 2006. Under common measures, retention is measured in both the second and third quarters after exit.

Labor posts TAA performance data on its Web site on an annual basis, and because of the time required to collect outcome data on exiters, the performance data that Labor makes available each year include workers who exited the program up to 30 months earlier. For example, states were required to submit performance data to Labor on individuals who exited the program in the July-to-September quarter of 2002 by February 15, 2004. However, these data were not publicly released until early 2005, when they were included in the annual data report covering those who exited the program between July 2002 and June 2003 (see fig. 6). Furthermore, individuals who exited the TAA program in July 2002 and who received training could have entered the program 2 years earlier, or July 2000— 4½ years before their outcome data were included in the annual reporting of outcomes.

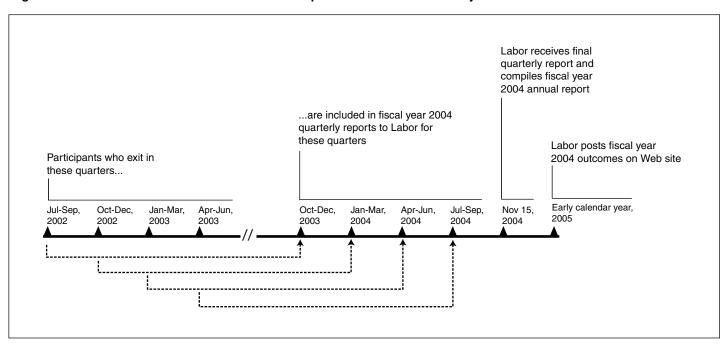


Figure 6: Fiscal Year 2004 TAA Performance Data Represent Exiters from as early as Fiscal Year 2002

Source: GAO analysis of Department of Labor guidance.

Categories used to display outcome data are not sufficiently informative. The categories Labor uses to report program outcomes are unlikely to provide policymakers a broad understanding of different aspects of the program's performance. Labor combines all participants in the publicly available outcome information, regardless of the types of services and benefits they received. As a result, there is no information available to the public on how the outcomes of participants who received TAA-funded training differ from those of participants who received other benefits or services, such as job search assistance or extended income support. In addition, Labor does not consistently report TAA participant and activity data by state or by industry. This makes it difficult for policymakers to accurately assess program activities and performance and determine future needs.

Examining data by different categories may also allow Labor to recognize and address problems related to performance and data quality. We and other experts have found that reporting performance information in smaller, meaningful categories can help identify and resolve problems. For example, comparing the performance of states on different TAA measures may draw attention to low-performing states. Furthermore, careful

analysis of disaggregated data could uncover data quality issues. For example, if Labor analyzed each state's data by the different benefits and services TAA participants received, then it may be able to identify those states that are excluding some exiting participants in their TAPR submissions by looking at which states reported few or no participants in certain categories.

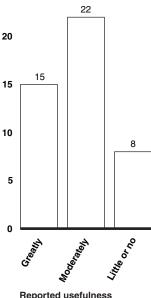
Ongoing study will assess program impact. Labor has funded a longterm study to assess the impact of TAA program services such as training on participants' employment and earnings that will provide policymakers a broader understanding of the program's effectiveness. The goal of the study is to determine not only the outcomes achieved by TAA participants, but also the impact of TAA program services—that is, whether participants had better outcomes as a result of the program than they would have if they had not received program services. Labor last completed an evaluation of the TAA program in 1993, but methodological issues resulted in inconclusive findings from that study. According to Labor officials, the methodology used by the new study is an improvement over the methodology used by the 1993 study and should provide more conclusive findings. The new study will compare the outcomes for a treatment group (TAA participants in 25 states) and a comparison group (UI claimants in the 25 states who are similar to the TAA participants in a number of observable characteristics). It will examine, for example, the workers' job search methods, their training outcomes, and their employment history before and after being laid off. This methodology will likely allow an assessment of the impact of the TAA program, rather than just outcomes. Data collection began in 2005 and will continue until 2008, and a final report is scheduled to be issued by the end of 2008.

Most States Find TAA Performance Data Useful, but Many Would Like Additional Information

While approximately one-third of the states found TAA performance information they currently receive from Labor to be greatly useful, some would like Labor to provide them with additional information to help manage their program. Nearly half of the 46 states we surveyed told us that they find the performance information they receive from Labor to be moderately useful (see fig. 7), and 8 states reported that Labor's TAA performance information is of little or no use for program management.

Figure 7: Many States Found Labor's Performance Information to Be Moderately Useful

Number of states 25



Source: GAO survey of state TAA officials

Note: One state responded "uncertain" and was not included in this figure.

Nearly half of the states we surveyed told us that they routinely develop information on their own performance beyond what they submit to Labor. For example, an official in 1 state reported that it calculates its own outcomes before receiving them from Labor in order to make managers and executives aware of the state's performance, and it uses this information to engage state and local TAA staff in making program adjustments. In addition, approximately one-third of the states routinely develop information on their local areas' performance. Labor does not

provide analysis of local area performance to states because it does not collect this type of information in the TAPR.

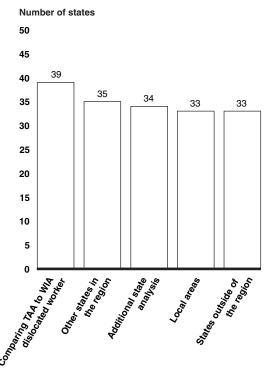
While many states provide the performance information of their own state and that of other states to their local area TAA staff, few states provide information on their local areas' performance to local TAA staff. Only 27 of the 46 states in our survey reported that they share information from Labor with local area staff on how their state's performance compares to national TAA performance goals. In addition, only 7 of the 16 states that generate additional performance information for local areas reported that they share this information with local TAA staff. One expert we spoke with told us that regularly sharing performance information with local program staff enables them to understand how the data they collect are being used and the importance of complete and accurate data for producing reliable performance information. Our recent report on performance measurement also noted that frequent and routine communication of performance information helps program staff and stakeholders use such information to accomplish program goals as they pursue day-to-day activities. 19 These practices could lead to better program management and produce more reliable performance data to assess TAA performance in the future.

States said that they would like to receive additional performance information from Labor to help manage their TAA program. Thirty-four states would like more information than they currently receive on their own state's performance, and 39 states reported they would like information comparing their states' TAA performance to their WIA Dislocated Worker performance (see fig. 8). According to one state official we spoke with, receiving additional TAA performance information that is displayed by type of service and by state would enable officials to respond more effectively to performance problems and to learn what strategies states with similar TAA populations are using to achieve different performance outcomes.

¹⁹See GAO, Managing for Results: Enhancing Agency Use of Performance Information for Management Decision Making, GAO-05-927 (Washington, D.C.: Sept. 9, 2005), and GAO, Program Evaluation: An Evaluation Culture and Collaborative Partnerships Help Build Agency Capacity, GAO-03-454 (Washington, D.C.: May 2, 2003).

²⁰The WIA Dislocated Worker program serves dislocated workers in general and is not reserved for those affected by international trade. States and local areas are required to monitor the outcomes of WIA Dislocated Worker program participants on measures including job placement, job retention, and earnings change.

Figure 8: Most States Reported That Additional Performance Information from Labor Would Be Useful for Program Management



Type of performance information

Source: GAO survey of state TAA officials.

Labor Has Taken Steps to Improve the Quality of Performance Data, but Issues Remain While it has limited authority to hold states accountable, Labor has taken steps to improve the quality of TAA data states submit, but these steps do not fully address all issues. Labor has no mechanism to sanction states for poor performance or poor-quality data because the law and current regulations do not provide one. However, Labor has begun an initiative that requires states to review a sample of their data for accuracy. It is too soon to fully assess whether Labor's efforts have improved data quality, but most states reported on our survey that Labor's new requirements have increased awareness of data quality at the state and local levels. States also report that they would like more opportunities to share lessons learned about issues related to data quality. Labor is requiring changes in some TAA performance measures to align them with measures for other federally funded job training programs. Many states reported that the

changes are burdensome, and some states are experiencing delays in implementing the changes.

Data Validation Is Having Positive Effects but Does Not Address All Concerns

To address data quality concerns, Labor developed a process for states to use to validate the TAPR data they submitted to Labor. Starting with data submitted in fiscal year 2003, Labor required states to review a sample of participants' records and compare what was reported for certain data elements to data in source files. State staff review the source files and record whether each data element is supported by source documentation and, therefore, passed data validation. If the source files show a data element was incorrect or was not supported with documentation, the data element fails. States use Labor's software to calculate error rates, and they submit the results to Labor.

While it is too soon to assess whether Labor's data validation efforts have improved data quality, many states said that the efforts are having a positive effect. Thirty-five states reported that efforts have improved the accuracy of the data. Thirty-seven of the 46 states told us they have helped increase the awareness of data quality at the state level, and 25 states told us they have improved awareness at the local level (see fig. 9).

State's awareness of 37 data quality 35 Data accuracy 28 Data collection process Local's awareness of 25 data quality 10 15 20 25 35 30 45 50 **Number of states**

Figure 9: States' View of How Labor's Data Validation Efforts Have Helped Them

Source: GAO survey of state TAA officials.

Until recently, Labor has not had a standard process for ensuring that states performed data validation correctly. Labor officials tell us, however, that beginning in 2006, regional offices are conducting data validation compliance reviews of a subsample of validated records to ensure that the

records were accurately validated and the files contained all required source documents.

While states report that Labor's data validation requirements are having some positive effects, Labor's data validation efforts do not address two key problems. First, guidance for data validation defined for the first time the type of source documents needed to validate TAPR data elements, including exit dates. However, the guidance does not specify that the source documents for training completion dates should show that participants actually completed training. Second, data validation does not provide for assessing whether TAPR submissions are complete. Because the data validation process only covers participant records included in states' TAPR submissions for the year, it does not look beyond those records to determine whether all exiting participants were included.

Labor Has Taken Several Other Steps to Help Improve TAA Data, but States Want More Opportunities to Share Lessons Learned In addition to implementing data validation, Labor has taken various actions to better instruct states and to provide tools for improving the data they submit to Labor.

Technical assistance and training: In 2005 and 2006, Labor brought together state TAA staff for training conferences on the new data requirements for implementing common measures. According to Labor officials, Labor's regional offices periodically hold roundtables with states to discuss issues that sometimes include data quality. Labor provides technical assistance, as needed, to states through telephone calls and e-mails. According to Labor officials, Labor is planning to start holding quarterly conference calls with states about TAA issues, including data quality.

Guidance on data reporting: Labor issued guidance and instructions for TAA data reporting, such as instructions defining how "date of exit" is to be determined under common measures. In May 2005, Labor issued a guidance letter to states addressing several issues with data quality, such as the use of WRIS and supplemental data to determine employment outcomes. In general, states reported that the guidance and training they had received from Labor provided a clear understanding of certain data requirements, such as the requirements for data validation and for using UI wage records. States were somewhat less likely to say that Labor had provided a clear understanding of the documentation

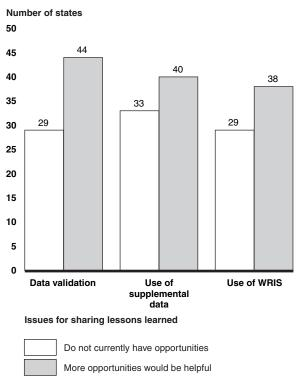
needed for the date of exit and how supplemental data could be used to document TAA employment outcomes.

Monitoring: Labor's regional offices conduct monitoring visits to review states' TAA programs. In the past, Labor did not have a standard protocol for these monitoring visits, and the monitoring did not always cover the quality of the TAA data being submitted by states. However, as of March 2006, Labor was developing a standard monitoring guide for its regional staff.

Pilot project on federal employment data: Labor collaborated with the Office of Personnel Management, the U.S. Postal Service, and the Department of Defense to create a pilot data exchange system to provide states access to wage record information on federal and military employment. The system that began operating in November 2003 can help states obtain more complete employment outcome data on participants who exited job training programs because it provides information on federal employment that is not available in state UI wage records. Many states are using the system to help determine employment outcomes for job training programs, such as those funded under the Workforce Investment Act. However, only 3 of the 46 states we surveyed reported that they were routinely using this system to obtain employment outcomes for the TAA program.

Despite Labor's efforts to improve data quality, most states would like more help. Most states reported that they do not currently have opportunities to share lessons learned with other states on topics related to TAA data quality, such as how to use supplemental data, and they expressed interest in having such opportunities. For example, 29 states told us they do not currently have opportunities to share lessons learned on data validation, and 44 states told us more opportunities to do so would be helpful (see fig. 10).

Figure 10: Most State Expressed Interest in Having More Opportunities to Share Lessons Learned on Data Issues



Source: GAO survey of state TAA officials.

Labor's Common Measures May Address Some Concerns, but States Are Still Struggling to Implement Changes In response to an OMB initiative, Labor made changes to some of the TAA performance measures and to TAA reporting requirements in order to implement common measures (see table 3). OMB established a set of common performance measures to be applied to most federally funded job training programs that share similar goals. Labor further defined the common measures for all of its Employment and Training Administration programs and required states to start reporting TAA data under the revised requirements in fiscal year 2006.

Table 3: How TAA Performance Measures Changed under Common Measures			
Past measure	Common measure		
Wage replacement: earnings in the second and third quarters after exit divided by earnings in the second and third quarters prior to dislocation	Average earnings: total earnings in the second and third quarters after exit divided by the number of exiting participants		
Reemployment rate: percentage of program exiters employed in first quarter after exit	Entered employment rate: same as the past reemployment rate measure		
Retention rate: percentage of exiters employed in the first quarter after exit that are still employed in third quarter after exit	Retention rate: percentage of exiters employed in the first quarter after exit that are still employed in both the second and third quarters after exit		

Source: Department of Labor guidance.

Moving to common measures may increase the comparability of outcome information across programs and make it easier for states and local areas to collect and report performance information across the full range of programs that provide services in a one-stop system. Prior to common measures, many federal job training programs had performance measures that tracked similar outcomes but had variation in the terms used and the way the measures were calculated. For example, the programs used different time periods to assess whether participants got jobs. Under common measures, the time period used to assess employment outcomes is uniform across all covered programs.

Implementation of common measures involved some changes in the data states collect for the TAPR:

Standardized exit definitions: Labor's guidance on common measures provides for a clearer understanding of when TAA participants should be exited from the program than did earlier TAA guidance. Under Labor's guidance, states must wait 90 days after participants receive their last service or benefit—from TAA, WIA, or other related programs—to record them as exiters. Prior to this change, states could exit participants without waiting 90 days. Most states reported that the guidance and training they received from Labor provided a clear understanding of the definition of exit under common measures, but 7 states disagreed.

Coordination of exit dates: Under common measures, states are encouraged to establish a common exit date for each participant who is co-enrolled in more than one program. For example, if a

participant receives services under TAA and under WIA, then the two programs should use the same exit date for the participant. Coordinating exit dates improves data quality by avoiding the problem of counting a participant as unemployed in the program's performance measures when, in fact, the participant is still receiving services in another program and is not ready to be counted in the performance measures.

Changes in IT systems: A number of data fields were added or changed in the TAPR as part of the new common measures policy, requiring states to add or change data fields in their IT systems and to instruct staff on changes in data to be collected on participants and employment outcomes. Most states reported that the guidance and training they received from Labor provided a clear understanding of the changes needed in the TAPR to implement common measures; however, 7 states disagreed.

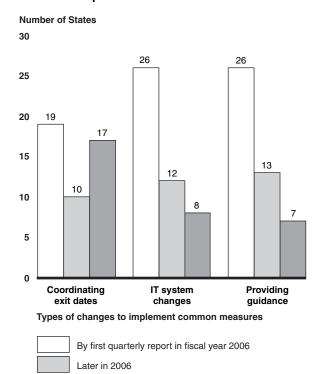
Although moving to common measures may ultimately make it easier for states to collect and report performance information across programs, most states reported that making changes to implement common measures had been a burden in terms of time and cost (see fig. 11), and often viewed coordinating exit dates as burdensome. States were nearly evenly divided in their views, however, on whether they had been given sufficient time by Labor to complete the changes. Nineteen states said they had not been given sufficient time, while 18 states said they had. Twentysix states reported that they will have provided guidance to staff or changed data elements in their IT systems by the time the first quarterly TAPR is due in fiscal year 2006 (see fig. 12). Other states reported that they would have these changes completed sometime later in 2006, while some states said they could not estimate when they will complete the changes. Coordinating exit dates was the change that states considered the most burdensome. Seventeen states were unable to estimate when they would be able to coordinate exit dates across programs.

27 Coordinating exit dates 9 18 IT system changes 16 Providing guidance to staff 16 10 15 20 25 30 Number of states Great or very great burden Moderate burden

Figure 11: Most States Viewed Changes Needed for Common Measures to Be a Burden

Source: GAO survey of state TAA officials.

Figure 12: Coordinating Exit Dates Was Change States Were Least Likely to Expect to Have Completed in 2006



Source: GAO survey of state TAA officials

Unable to estimate

In a previous study, we cautioned that rushed implementation of reporting changes may not allow states and local areas enough time to fully meet the requirements and could negatively affect the data quality of the information reported.²¹

Conclusions

Since the passage of the TAA Reform Act of 2002, the TAA program has evolved to become one of the most important means to help the workers affected by our nation's trade policies rejoin our nation's workforce. The program has seen substantial increases in the population it serves and in the funds available to serve them. Unfortunately, efforts to monitor the program's performance have not kept pace with the program's

²¹GAO-05-539.

development. Four years after the passage of the reforms, we still do not know whether the program is achieving what lawmakers intended.

The TAA program has suffered a history of problems with its performance data that have undermined the data's credibility and limited their usefulness. And while we see that Labor has taken some steps aimed at improving the performance data, the data remain suspect. They fail to capture outcomes for some of the program's participants, and many participants are not included in the final outcomes at all. These failures may have contributed to the program's poor performance in achieving its national goals. Labor lacks the authority to hold states accountable for their outcomes or for the quality of their data, and as a result, some states may not see the value of investing more effort to ensure their data are complete and accurate. In truth, officials tell us the funding to support their efforts is small, and it fluctuates from year to year, making such an investment difficult to sustain. But the success of the program is being judged by the outcomes the program achieves and whether or not it meets its goals. The current budgetary environment makes it risky not to take all necessary steps to ensure that the outcomes are an accurate and credible reflection of the program's performance.

Labor has taken a major step toward improving the quality of its performance data through its new data validation requirements. States report that these requirements have significantly raised the awareness of data quality at the state and local levels—an essential component in any effort to improve the accuracy of the data. But these efforts do not fully address all issues. No steps have been taken to ensure that all participants are included in the TAA performance data or that exit dates are adequately documented. Monitoring can help address data issues, but Labor is just now developing a standard monitoring guide that would help ensure that key problems are identified during monitoring visits. Until these steps are complete, the data can not be verified and may remain incomplete. Providing opportunities for states to share lessons learned may make states more aware of effective approaches for ensuring data quality, and several states expressed an interest in more such opportunities.

Labor has recently improved the availability of TAA performance information by posting the information on its Web site and by making some state-by-state performance data available. However, the performance data are not as informative as they could be because they aggregate all participants and do not show the outcomes of participants based on the types of services they received. As a result, policymakers

lack the information they need to understand program participation and performance and to assess future needs.

Recommendations for Executive Action

While Labor has taken steps to share information with states and to improve data quality, more work is needed.

To help ensure that TAA participant data reported by states are consistent, complete, and accurate, Labor should

- clarify through guidance and other communications with states
 - that all participants who exit the program should be included in the TAPR and
 - the documentation needed to verify the training completion date;
- ensure that the core monitoring guide currently under development for regional office site visits includes guidance for assessing whether states' data collection processes for performance reporting capture all participants; and
- provide states with opportunities to share lessons learned with other states on issues that may affect data quality.

To make TAA performance information more useful for program management, Labor should provide this information by the type of services received by TAA participants.

Agency Comments

We provided a draft of this report to Labor for review and comment. In its comments, Labor did not disagree with our findings and recommendations and said the report will be helpful in its continuing efforts to improve the quality of TAA performance data. Labor noted that the issues raised in the report about administrative costs and the burden of new reporting requirements are compounded by having a workforce investment system that is duplicative in its service delivery design, resulting in separate record-keeping and reporting systems. Labor also identified a number of actions that it is taking to ensure that performance accountability is an expectation of the program. A copy of Labor's response is in appendix IV.

As arranged with your offices, unless you publicly announce the contents of this report earlier, we plan no further distribution of this report until 30 days from the date of this report. At that time, we will send copies of this report to the Secretary of Labor, relevant congressional committees, and others who are interested. Copies will also be made available to others

upon request. The report is also available on GAO's home page at http://www.gao.gov.

If you or members of your staff have any questions about this report, please contact me at (202) 512-7215 or nilsens@gao.gov. Contact points for our Offices of Congressional Relations and Public Affairs may be found on the last page of this report. GAO staff who made major contributions to this report are listed in appendix V.

Sigurd R. Nilsen

Director, Education, Workforce, and Income Security Issues

Ligad R. Vila

Appendix I: Objectives, Scope, and Methodology

We examined (1) whether the Trade Adjustment Assistance (TAA) performance data provide a credible picture of the program's performance, (2) what TAA performance data Labor makes available to the public and states and the usefulness of the data for managing the program, and (3) what Labor is doing to address issues with the quality of TAA data submitted by states.

To learn more about the factors that affect TAA data quality and to learn what states are doing to ensure data quality, we conducted a Web-based survey of state TAA officials and conducted site visits in five states, where we interviewed state officials and visited local areas or one-stop centers. We also collected information on the quality of TAA data through interviews with Department of Labor officials in headquarters and all six regional offices, nationally recognized experts, and reviewed relevant literature. Our work was conducted between December 2004 and March 2006 in accordance with generally accepted government auditing standards.

To determine the factors that affect the quality of TAA performance data,

we conducted a Web-based survey of workforce officials in the 46 states¹ that were allocated TAA funds in fiscal year 2005, and we obtained a 100 percent response rate. These officials were identified using Labor's list of state TAA officials. We e-mailed the contacts, and they confirmed that they were the appropriate contact for our survey or identified and referred us to another person at the state level. Survey topics included (1) the current status of TAA data collection and reporting systems, (2) implementation of the U.S. Department of Labor's data validation requirements, (3) state and local efforts to ensure the quality of TAA data, and (4) the implementation of common measures. The survey was conducted using a self-administered electronic questionnaire posted on the Web. We contacted respondents via e-mail announcing the survey, and sent follow-up e-mails to encourage responses. The survey data were collected between November 2005 and January 2006. We received completed surveys from all 46 states that were allocated TAA funding in fiscal year 2005 (a 100 percent response rate). We did not include

Washington, D.C., and U.S. territories in our survey.

¹Delaware, Hawaii, North Dakota, and Wyoming were not included in our survey because they were not allocated TAA funds in fiscal year 2005.

Web-Based Survey

We worked to develop the questionnaire with social science survey specialists. Because this was not a sample survey, there is no sampling error. However, the practical difficulties of conducting any survey may introduce errors, commonly referred to as nonsampling errors. For example, differences in how a particular question is interpreted or in the sources of information that are available to respondents can introduce unwanted variability into the survey results. We took steps in the development of the questionnaire, the data collection, and data analysis to minimize these nonsampling errors. For example, prior to administering the survey, we pretested the content and format of the questionnaire with four states to determine whether (1) the survey questions were clear, (2) the terms used were precise, (3) respondents were able to provide the information we were seeking, and (4) the questions were unbiased. We made changes to the content and format of the final questionnaire based on pretest results. We also performed computer analyses to identify inconsistencies in responses and other indications of error. In addition, a second independent analyst verified that the computer programs used to analyze the data were written correctly.

Site Visits

We visited five states—California, Iowa, Ohio, Texas, and Virginia—and traveled to local areas or one-stop centers in each of these states. We selected these states because they represent different TAA data collection approaches (that is, states where data are entered into information technology [IT] systems at the local level and those where data are entered at the state level), received a relatively large share of TAA funds in fiscal year 2005, and are geographically dispersed. From within each state, we judgmentally selected local areas to visit (see table 4). In each state, we interviewed state TAA officials about their collection and use of TAA data, IT systems used to compile TAA performance data, and efforts to ensure the data are complete and accurate. Similarly, we interviewed local area officials about their collection and use of TAA data.

Information that we gathered on our site visits represents only the conditions present in the states and local areas at the time of our site visits, from January 2005 through October 2005. We cannot comment on any changes that may have occurred after our fieldwork was completed. Furthermore, we cannot generalize the findings from our site visits beyond the states and local areas we visited.

State	Local area	
California	Alameda County	
	Orange County	
Iowa	Newton	
	Burlington	
Ohio	Franklin County	
Texas	San Antonio	
	Dallas	
Virginia	Harrisonburg	
	Danville	

Source: GAO.

Appendix II: Program Information in State TAA IT Systems

In our survey, states were asked whether the IT system they use to compile data for the Trade Act Participant Report (TAPR) currently captures program information for certain other Labor programs or benefits.

Table 5: Program Information for Other U.S. Department of Labor Employment and Training Administration Programs Contained in State IT Systems Used to Compile TAPR Submissions

State	Trade Readjustment Allowance (TRA)	Workforce Investment Act (WIA)	Employment Services (ES)	National Emergency Grant (NEG)	Veterans Employment and Training Program (VETS)	Unemployment Insurance (UI) Program
Alabama	Х	Х	Х		Х	Х
Alaska	X	X		Х		
Arizona	Х	Х	Х			Х
California	Х	Х	Х			Х
Colorado	Х	X	Х	Х	Х	X
Florida	Х	Х	Х	Х	Х	Х
Georgia	Х	Х	Х	Х		Х
Idaho	Х					Х
Illinois		Х		Х		
Indiana	Х	Х	Х	Х		X
Iowa	Х	Х	Х	Х		X
Kansas		Х	Х	Х	Χ	X
Kentucky	Х	Х	Х	Х	Χ	X
Maine		Х	Х	Х	X	X
Maryland		Х	Х	Х	Х	
Massachusetts	Х	Х	Х	Х	Х	X
Michigan		Х	Х	Х		
Minnesota	Х					
Mississippi	Х	Х	Х	Х	Х	Х
Missouri	Х	X	Х		X	Х
Montana						
North Carolina	Х	Х	Х	Х	Х	Х
New Hampshire	Х					
New Jersey	Х	Х	Х	Х	Х	
New York	Х	Х	Х	Х	Х	Х
Oklahoma						Х
Oregon	Х		Х	Х	Х	Х
South Carolina			Х	Х	Х	

Appendix II: Program Information in State TAA IT Systems

State	Trade Readjustment Allowance (TRA)	Workforce Investment Act (WIA)	Employment Services (ES)	National Emergency Grant (NEG)	Veterans Employment and Training Program (VETS)	Unemployment Insurance (UI) Program
South Dakota	X	X	Х	Х	Х	
Tennessee	Х	X	Х	Х	X	Х
Texas	X	X	X	Х	X	Χ
Utah	X	X	Х	Х	X	X
Vermont	X	X	X	Х	X	Χ
Virginia	X					Χ
Washington	X	X	X	Х	X	
West Virginia	Х	Х	X	Х	Х	Х
Wisconsin	Х	Х	Х	Х	Х	Х

Source: GAO survey of state TAA officials.

Note: Nine states that reported compiling their TAPR manually were excluded from the table: Arkansas, Connecticut, Louisiana, Nebraska, Nevada, New Mexico, Ohio, Pennsylvania, and Rhode Island.

Appendix III: State TAA Administrative Allocations, Fiscal Years 2005-2006

The TAA Reform Act authorizes up to \$220 million per year for training under the TAA Program. Labor allocates 75 percent of the training funds to states according to a formula that takes into account each state's previous year allocations, accrued expenditures, and participant levels. Labor holds the remaining 25 percent of training funds in reserve to distribute to states throughout the year according to need. To cover administrative costs associated with training under the TAA program, Labor allocates to each state additional administrative funds equal to 15 percent of its training allocation. Table 6 shows Labor's initial 75 percent allocation for training and associated administrative expenses. States also receive an additional 15 percent of any reserve (25 percent) funding and job search/relocation allowances for program administration.

	2005 Alloc	ation	2006 Allocation	n
States	Training	Administration	Training	Administration
Alabama	\$2,468,374	\$370,256	\$2,642,640	\$396,396
Alaska	398,625	59,794	429,982	64,497
Arizona	2,358,372	353,756	2,440,988	366,148
Arkansas	2,059,660	308,949	1,750,711	262,607
California	6,180,645	927,097	6,642,537	996,380
Colorado	1,678,693	251,804	1,426,889	214,033
Connecticut	1,765,584	264,838	1,500,746	225,112
Delaware	0	0	0	0
District of Columbia	0	0	0	0
Florida	3,941,816	591,272	3,350,544	502,582
Georgia	854,284	128,143	1,559,104	233,866
Hawaii	0	0	0	0
Idaho	2,332,696	349,904	2,390,380	358,557
Illinois	4,294,247	644,137	4,696,350	704,452
Indiana	4,432,026	664,804	4,780,198	717,030
Iowa	3,336,400	500,460	2,835,940	425,391
Kansas	3,265,572	489,836	2,775,736	416,360
Kentucky	2,998,984	449,848	3,705,162	555,774
Louisiana	594,658	89,199	612,573	91,886
Maine	3,674,863	551,229	4,021,621	603,243
Maryland	482,983	72,447	525,184	78,778
Massachusetts	5,473,152	820,973	5,600,876	840,131
Michigan	5,559,171	833,876	5,774,380	866,157

	2005 Alloc	ation	2006 Allocation	2006 Allocation	
States	Training	Administration	Training	Administration	
Minnesota	3,824,119	573,618	4,005,739	600,861	
Mississippi	1,909,216	286,382	2,076,016	311,402	
Missouri	4,993,894	749,084	4,244,810	636,721	
Montana	1,054,844	158,227	1,109,440	166,416	
Nebraska	469,538	70,431	480,298	72,045	
Nevada	298,265	44,740	253,525	38,029	
New Hampshire	600,301	90,045	510,256	76,538	
New Jersey	1,545,011	231,752	1,698,502	254,775	
New Mexico	444,554	66,683	377,871	56,681	
New York	2,496,152	374,423	2,642,798	396,420	
North Carolina	8,174,834	1,226,225	9,918,421	1,487,763	
North Dakota	0	0	0	0	
Ohio	4,226,657	633,998	4,579,676	686,951	
Oklahoma	1,440,538	216,081	1,523,960	228,594	
Oregon	5,116,592	767,489	5,242,514	786,377	
Pennsylvania	17,538,533	2,630,779	14,907,751	2,236,165	
Rhode Island	690,084	103,513	734,856	110,228	
South Carolina	5,137,159	770,574	4,366,585	654,988	
South Dakota	341,148	51,172	371,610	55,741	
Tennessee	2,464,473	369,671	2,681,734	402,260	
Texas	10,638,355	1,595,753	11,149,519	1,672,428	
Utah	2,134,549	320,182	1,814,367	272,155	
Vermont	287,696	43,154	296,965	44,545	
Virginia	5,222,843	783,426	5,712,451	856,868	
Washington	13,920,774	2,088,116	14,357,300	2,153,595	
West Virginia	770,639	115,596	1,038,332	155,750	
Wisconsin	11,108,427	1,666,264	9,442,163	1,416,324	
Wyoming	0	0	0	0	
Total	\$165,000,000	\$24,750,000	\$165,000,000	\$24,750,000	

Source: Department of Labor.

Appendix IV: Comments from the Department of Labor

U.S. Department of Labor

Assistant Secretary for Employment and Training Washington, D.C. 20210



Mr. Sigurd R. Nilsen
Director
Education, Workforce and Income Security Issues
U.S. Government Accountability Office
441 G Street, NW
Washington, D.C. 20548

Dear Mr. Nilsen:

Thank you for the opportunity to respond to the draft Government Accountability Office (GAO) report entitled, "Trade Adjustment Assistance: Labor Should Take Action to Ensure Performance Data Are Complete, Accurate, and Accessible" (GAO-06-496). The information in the report will assist the U.S. Department of Labor (DOL) in continuing our efforts to improve the data quality of the Trade Adjustment Assistance (TAA) program. We offer the information in this response to outline the actions that have been taken to ensure that performance accountability is in place and is an expectation of the program.

It is important to note that, as discussed in previous responses to other recent GAO reports, this report is yet another acknowledgement of the problems created by having a workforce investment system that is duplicative in its service delivery design, resulting in separate recordkeeping and reporting systems. This occurs even though "partner One-Stop Career Center programs" may serve the same individual seeking access to related services, e.g., Workforce Investment Act (WIA), Trade Adjustment Assistance (TAA), and unemployment compensation. In the case of TAA-certified workers, those seeking assistance will likely receive it from at least three One-Stop partner programs. The issues raised by states related to burden and administrative costs are compounded by the separate systems and the inability of such systems to efficiently interact.

Historically, since the enactment of the TAA program, its focus has been directed at certifying groups of workers whose layoffs were the result of foreign trade, and providing training and income support to help them achieve their career goals. Over the past several years it has become apparent that this program must be integrated into the larger workforce investment system. This would increase accountability to taxpayers regarding outcomes, and ensure that workers receive benefits to which they are entitled.

While we have taken actions over the past few years to implement reporting and performance systems for the TAA program, and we believe progress is being made, we have additional work planned. It is important to note that until 2001, performance information for the TAA program was not even collected. With that said, please find below the actions we have taken regarding this issue:

- TAA does not contain statutory language requiring the collection of data or performance
 goals; rather, the focus of the Trade Act was on providing benefits—income support and
 training—for workers impacted by international trade. However, under the authority of
 the Government Performance and Results Act (GPRA), DOL instituted a reporting
 system for states to record and report training and outcomes on participants receiving
 benefits under TAA (we had no data until 2001), including the implementation of the
 Trade Act Participant Report (TAPR) and establishment of national performance goals.
- 2. Under the TAPR, we implemented national quarterly wage records as the data source for capturing participant outcomes. As a result, several states have integrated WIA and TAA systems, including reporting, tracking and recordkeeping. We are promoting these models as part of peer-to-peer technical assistance.
- ETA issued Training and Guidance Letter No. 3-03, "Data Validation Policy for Employment and Training Programs," Changes 1 and 3, in August 2004 and July 2005, respectively, which implemented the data validation system for the TAPR.
- 4. A portion of the Secretary of Labor's national reserve funds has been used over the past several years to fund National Emergency Grant dual enrollment projects designed to provide comprehensive services to workers by integrating the two programs, including requiring the same performance goals and recordkeeping for TAA and WIA dislocated worker programs.
- 5. The Dislocated Worker Forums initiated in December 2003 articulated new DOL policies that emphasized the importance of integration of services for dislocated workers funded under various programs, as well as quality data and performance reporting
- 6. The TAA program will be covered under the common measures being implemented by DOL this year. Trade program officials were included in a recent series of training sessions on reporting under the common measures, including sessions devoted exclusively to the TAPR and co-enrollment issues as well as data validation. This allowed us to address several issues: 1) some states are not reporting TAA participants who have received services other than training, 2) when TAA participants are counted, and 2) what constitutes a service.
- 7. In conjunction with the move to common measures, the TAA program implemented a significant revision of the TAPR, beginning in the first quarter of Fiscal Year 2006. New instructions, additional edit-checks, and significant technical assistance were provided to states to improve the quality of TAA reporting.
- 8. The Department is in the process of developing a monitoring guide solely focused on the Trade Program as an addendum to the ETA Core Monitoring Guide. The monitoring guide will be field-tested this year. This will be the first time such a guide has been developed for the TAA program.

Appendix IV: Comments from the Department of Labor

 We agree that the use of wage records provides for more of a historical perspective on program performance and does not reflect recent changes, management reforms or improved performance on a real-time basis.

Thank you again for the information provided in the report. If you would like additional information, please don't hesitate to call me at (202) 693-2700.

Sincerely

Emily Stover DeRocco

Appendix V: GAO Contact and Staff Acknowledgments

$\alpha \wedge \alpha$	044
(i A()	Contact

Sigurd R. Nilsen, Director (202) 512-7215

Acknowledgments

Dianne Blank, Assistant Director Kathy Peyman, Analyst-in-Charge

In addition, the following staff made major contributions to this report: Vidhya Ananthakrishnan, Melinda Cordero, Laura Heald, Adam Roye, and Leslie Sarapu served as team members; Amanda Miller and Carolyn Boyce advised on design and methodology issues; Rachael Valliere advised on report preparation; Jessica Botsford advised on legal issues; Lise Levie verified our findings.

GAO Related Products

Trade Adjustment Assistance: Most Workers in Five Layoffs Received Services, but Better Outreach Needed on New Benefits. GAO-06-43. Washington, D.C.: January 31, 2006.

Workforce Investment Act: Labor and States Have Taken Actions to Improve Data Quality, but Additional Steps Are Needed. GAO-06-82. Washington, D.C.: November 14, 2005.

Workforce Investment Act: Substantial Funds Are Used for Training, but Little Is Known Nationally about Training Outcomes. GAO-05-650. Washington, D.C.: June 29, 2005.

Unemployment Insurance: Better Data Needed to Assess Reemployment Services to Claimants. GAO-05-413. Washington, D.C.: June 24, 2005.

Workforce Investment Act: Labor Should Consider Alternative Approaches to Implement New Performance and Reporting Requirements. GAO-05-539. Washington, D.C.: May 27, 2005.

Trade Adjustment Assistance: Reforms Have Accelerated Training Enrollment, but Implementation Challenges Remain. GAO-04-1012. Washington, D.C.: September 22, 2004.

Workforce Investment Act: States and Local Areas Have Developed Strategies to Assess Performance, but Labor Could Do More to Help. GAO-04-657. Washington, D.C.: June 1, 2004.

National Emergency Grants: Labor Is Instituting Changes to Improve Award Process, but Further Actions Are Required to Expedite Grant Awards and Improve Data. GAO-04-496. Washington, D.C.: April 16, 2004.

Workforce Investment Act: Improvements Needed in Performance Measures to Provide a More Accurate Picture of WIA's Effectiveness. GAO-02-275. Washington, D.C.: February 1, 2002.

Trade Adjustment Assistance: Experiences of Six Trade-Impacted Communities. GAO-01-838. Washington, D.C.: August 24, 2001.

Trade Adjustment Assistance: Trends, Outcomes, and Management Issues in Dislocated Worker Programs. GAO-01-59. Washington, D.C.: October 13, 2000.

GAO's Mission	The Government Accountability Office, the audit, evaluation and investigative arm of Congress, exists to support Congress in meeting its constitutional responsibilities and to help improve the performance and accountability of the federal government for the American people. GAO examines the use of public funds; evaluates federal programs and policies; and provides analyses, recommendations, and other assistance to help Congress make informed oversight, policy, and funding decisions. GAO's commitment to good government is reflected in its core values of accountability, integrity, and reliability.		
Obtaining Copies of GAO Reports and Testimony	The fastest and easiest way to obtain copies of GAO documents at no cost is through GAO's Web site (www.gao.gov). Each weekday, GAO posts newly released reports, testimony, and correspondence on its Web site. To have GAO e-mail you a list of newly posted products every afternoon, go to www.gao.gov and select "Subscribe to Updates."		
Order by Mail or Phone	The first copy of each printed report is free. Additional copies are \$2 each. A check or money order should be made out to the Superintendent of Documents. GAO also accepts VISA and Mastercard. Orders for 100 or more copies mailed to a single address are discounted 25 percent. Orders should be sent to:		
	U.S. Government Accountability Office 441 G Street NW, Room LM Washington, D.C. 20548		
	To order by Phone: Voice: (202) 512-6000 TDD: (202) 512-2537 Fax: (202) 512-6061		
To Report Fraud,	Contact:		
Waste, and Abuse in Federal Programs	Web site: www.gao.gov/fraudnet/fraudnet.htm E-mail: fraudnet@gao.gov Automated answering system: (800) 424-5454 or (202) 512-7470		
Congressional Relations	Gloria Jarmon, Managing Director, JarmonG@gao.gov (202) 512-4400 U.S. Government Accountability Office, 441 G Street NW, Room 7125 Washington, D.C. 20548		
Public Affairs	Paul Anderson, Managing Director, AndersonP1@gao.gov (202) 512-4800 U.S. Government Accountability Office, 441 G Street NW, Room 7149 Washington, D.C. 20548		