

Report to the Ranking Minority Member, Committee on Science, House of Representatives

January 1996

MEASURING PERFORMANCE

The Advanced
Technology Program
and Private-Sector
Funding





United States General Accounting Office Washington, D.C. 20548

Resources, Community, and Economic Development Division

B-270551

January 11, 1996

The Honorable George E. Brown, Jr. Ranking Minority Member Committee on Science House of Representatives

Dear Mr. Brown:

This report responds to your request that we assess the impact of the Advanced Technology Program (ATP), which is administered by the National Institute of Standards and Technology within the Department of Commerce. ATP's purpose is to provide support on a cost-sharing basis for industrial research and development projects—projects that have a significant potential for stimulating economic growth and improving the competitiveness of U.S. industry. Federal funding for ATP has grown sharply, from \$68 million in fiscal year 1993 to \$341 million in fiscal year 1995. Recently, however, budget proposals have suggested eliminating ATP's funding for fiscal year 1996.

As agreed with your office, our objective was to examine, as one way to assess ATP's impact, whether research projects would have been funded by the private sector if they had not received funds from ATP. We also examined ATP's impact in terms of other goals of the program, such as aiding the formation of joint ventures. We agreed on this approach because of the difficulty of assessing the net impact of ATP's investments in technology on the economy. For example, it is difficult to establish a causal link between a successful project and government funding earlier in the project. Moreover, the impact of ATP should be measured not only by its effect on the firms that receive funding but also by its effect on other firms—a difficult undertaking that our approach avoids.

To meet our objective, we focused on two groups of ATP applicants, which we called "winners" and "near winners." Both groups submitted proposals that were rated highest during ATP's review, but the near winners did not ultimately receive ATP funding. We surveyed by telephone all applicants that qualified as winners or near winners during ATP's first 4 years (1990-93). We achieved a 100-percent response rate from the 123 respondents that we included in our analysis (89 winners and 34 near winners). We asked the near winners if they had continued their proposed projects using other funding sources after ATP declined to fund them. Given the similarity in the qualifications of the proposals submitted by the

winners and near winners as determined by ATP, another purpose of this question was to determine whether the winners would have been likely to continue their projects without ATP funding. We also asked both groups if they had sought funding from other sources before applying to ATP. This question provided information on whether private-sector sources had the opportunity to fund proposed projects before an applicant sought ATP funding.

In our survey, we also collected information that provides an extensive profile of the respondents, which we used in some of our analyses; additional information from this profile is provided in appendix I. Appendix II contains our survey questions and an aggregate list of all the responses, and appendix III provides further detail about our objectives, scope, and methodology.

Results in Brief

ATP has funded research projects that would have been funded by the private sector as well as those that would not. Half of the near winners continued their projects without relying on ATP funding, while the other half discontinued their projects for various reasons. The winners were nearly evenly divided when asked if they would have pursued their projects even if they had not received ATP funding. Almost all the near winners that continued their projects did so on a modified schedule, meeting the projects' milestones later than scheduled in their proposals to ATP.

In most cases, private-sector sources did not have the opportunity to fund ATP projects. Of the 123 applicants we surveyed, 77, or 63 percent, did not look for funding from other sources before requesting it from ATP. Those applicants that did look for funding looked for a long time and made many attempts to find funding, on average. Seven applicants turned down offers from private sources because they could not reach an acceptable funding arrangement.

Our survey also found that ATP had other effects. More than three-fourths of the joint-venture applicants indicated that they had come together solely to pursue an ATP project, thus satisfying ATP's goal of serving as a catalyst for the formation of joint ventures. Furthermore, of the 45 applicants that tried to find funding elsewhere before turning to ATP, about half were told by prospective funders that their projects were either too

¹One applicant did not know.

risky or "precompetitive" 2—characteristics that fulfill the aims of ATP funding.

Background

ATP's mission is to stimulate economic growth in the United States through technology development. The program seeks to accomplish that mission by sharing the cost of industrial research and development projects. The projects selected by ATP for funding are characterized by "a potential broad-based economic impact but a relatively high technical risk and a long time horizon," according to ATP.

ATP's guidance states that if the technical risk associated with a project is very low, federal funding should not be necessary. In addition, when submitting a research proposal, applicants must sign a form stating that "this proposal is not requesting funding for existing or planned research programs that would be conducted in the same time period in the absence of financial assistance under the ATP." This wording suggests that ATP should not fund projects that other sources would have funded or, when ATP does fund such projects, that ATP funds should enable applicants to complete their projects in a shorter time.

Applicants' Actions and Intentions to Find Funding Before Applying to ATP

Most ATP applicants did not look for funding from other sources before requesting it from ATP. In addition, the applicants were about evenly divided when asked if they intended to pursue their projects whether or not they received ATP funding.

When asked if they had searched for funding from other sources before applying to ATP, 63 percent of the applicants (77 of 123; one applicant did not know) said that they had not. Considering the winners and near winners separately, we found that 65 percent (58 of 89) of the winners had not looked for funding before applying to ATP, along with 56 percent (19 of 34) of the near winners.

Of the 45 applicants that had looked for funding before applying to ATP, about 53 percent (24 of 45) sought it from private sources only, 9 percent (4) from public sources only, and 38 percent (17) from some combination of private and public sources. On average, 42 of these 45 respondents (3 did not respond) searched for funding for 18 months before applying to ATP and made eight separate attempts to find funding.

²"Precompetitive" refers to the stage during research and development at which a preliminary assessment of a technology's commercial potential can be made but before commercial prototypes are developed.

When asked what reasons the non-ATP sources gave for not providing funding, 54 percent of these applicants (22 of 41; 4 did not respond) said that their projects were viewed as either too risky or "precompetitive"—both outlined in Commerce's regulations as reasons for ATP to fund projects. Sixteen percent (7 of 45) said they had turned down funding offers because they could not agree on terms with the prospective funder; 3 of these 7 eventually received ATP funding.

We asked the winners and near winners if they intended to pursue their projects whether or not they received ATP funding. When we considered the two groups together, 42 percent (52 of 123) said "yes" or "probably yes;" 41 percent (51) said "no" or "probably no;" and 16 percent (20) were uncertain. Of the respondents that said they intended to pursue the project, 94 percent (49 of 52) indicated that their projects' schedules would be modified and that the milestones would be met later than scheduled in their proposals to ATP. When we considered the ATP winners' answers alone, 40 percent (36 of 89) said "yes" or "probably yes;" 16 percent (14) were undecided; and 44 percent (39) said "no" or "probably no."

Most of the joint-venture applicants came together to apply to ATP. Seventy-six percent (26 of 34) said they had formed a new group to pursue the projects described in their ATP proposals. The remaining joint-venture applicants had worked together before applying to ATP, pursuing either the projects that they proposed to ATP or other projects.

Near Winners' Actions After ATP Declined to Fund Their Proposals

After ATP declined to fund their proposals, half of the near winners continued their projects using other funding sources. The near winners with certain characteristics were more likely to continue their projects than others.³

Half of Near Winners Continued Projects Using Other Funding Sources Half of the near winners (14 of 28) continued their projects using other funding sources after ATP declined to fund them. These other funding sources included federal government programs other than ATP; state government agencies; and private funders, such as industry groups or trade associations, other private companies, venture capitalists, and the company itself. All 14 near winners used some private funding to continue

³In our findings for this section only, the total of near winners drops to 28 because 6 of the near winners were granted funding by ATP in a subsequent round of competition. Thus, we eliminated them from consideration here, focusing only on those that found funding from sources other than ATP.

their projects; 8 of these financed their projects using private funds only.⁴ Ninety-three percent (13 of 14) of the projects that were continued were or are being carried out on a modified schedule, meeting their milestones later than scheduled in the proposals submitted to ATP.

Some Groups of Applicants Were More Likely Than Others to Continue Their Projects Using Other Funding Sources Some near winners were more likely than others to continue their projects after ATP declined to fund them. For example, 86 percent (12 of 14) of the near winners whose projects were under way before they applied to ATP continued them, compared with 14 percent (2 of 14) of those whose projects were not under way. Similarly, 77 percent (10 of 13) of the near winners that had looked for funding from other sources before applying to ATP continued, compared with 27 percent (4 of 15) that had not looked for funding before applying. Table 1 groups the near winners according to different characteristics and shows odds ratios, which indicate the degree of association between the characteristics of these groups and the likelihood of their continuing their projects. Odds ratios measure the association between two variables through a single value. The closer the odds ratio is to 1.00, the weaker the association. For more information on odds ratios, see appendix III.

⁴Some of the near winners that continued their projects using other funding sources likely benefited, during their search for other funding, from having been rated highly by ATP. We did not evaluate the extent to which this "halo effect" may have occurred; however, we acknowledge that a high rating from ATP might have proved beneficial to some near winners.

Table 1: Odds Ratios Showing Association Between Characteristics of Certain Near Winners and Continuation of Their Projects

Characteristics of near winner A	Characteristics of near winner B	Odds ratio: How many times more likely was near winner A to continue the project than near winner B?
Project under way before near winner applied to ATP	Project not under way before near winner applied to ATP	36
Looked for funding from other sources before applying to ATP	Did not look for funding from other sources before applying to ATP	9.17
Funds 50 percent or more of research and development internally	Funds less than 50 percent of research and development internally	2.5
Single applicant	Joint venture	2.75
Company with more than 10 FTEs ^b	Company with 10 or fewer FTEs	1.6
Company with more than 50 FTEs	Company with 50 or fewer FTEs	1.6
Company with more than 100 FTEs	Company with 100 or fewer FTEs	1.39
Company with more than 500 FTEs	Company with 500 or fewer FTEs	1.05

^aNine companies did not indicate what percentage of their research and development they fund internally; therefore, they are not included in this calculation.

In addition, single applicants more often continued their projects than joint-venture applicants: 58 percent (11 of 19) of the single applicants continued their projects, while only 33 percent (3 of 9) of the joint-venture applicants continued theirs. Seventy-one percent (5 of 7) of the companies that generally fund 50 percent or more of their research and development from their own internal company funds continued their projects. In contrast, 50 percent (6 of 12) of the companies that generally fund less than 50 percent of their research and development from their own internal company funds continued their projects. (Nine companies did not indicate what percentage of their research and development budgets they fund internally.)

bFTE = full-time equivalent.

^cNine companies did not provide their number of FTEs; therefore, they are not included in this calculation.

^dBecause this odds ratio is close to 1.00, we can say that the odds of a company with 100 or more FTEs continuing its project are about the same as the odds of one with fewer than 100 FTEs continuing its project.

Finally, among the near winners, the smaller companies continued their projects somewhat less frequently than the larger companies.⁵ For example, 50 percent (3 of 6) of the near-winner companies with 50 or fewer full-time equivalents (FTE)⁶ continued their projects, while 62 percent (8 of 13) of the near-winner companies with more than 50 FTEs continued theirs. (Nine companies did not provide the number of FTEs for their companies.)

Some Near Winners Did Not Continue Their Projects

Fourteen near winners did not continue their projects after ATP declined to fund the projects. The reason they most often gave for not continuing was lack of funding (cited by 11 near winners). Two near winners indicated that their projects were too long-term; one cited market changes; one said that the project was too risky; and one joint-venture near winner said that its newly formed partnership had not worked out. (The near winners could provide more than one reason.)

Of the near winners that did not continue their projects, 64 percent (9 of 14) searched for funding but did not find it. Eight of these nine reapplied for ATP funding during a subsequent round of competition. Six of the nine are no longer looking for funding to continue their projects.

Status of Projects Funded by ATP and Other Sources

ATP funded 89 projects from 1990 to 1993, and 14 near winners carried out their projects using other funding sources during this time. Sixty-four percent of these projects (66 of 103) were still under way at the time of our survey. Twenty-seven percent of the projects (28 of 103) had been completed, while 5 had been discontinued. The respondents to our survey listed the status of the four remaining projects as either suspended or delayed. When we asked all the applicants that had carried out their projects how satisfied they were with either the projects' technical direction and progress (for ongoing projects) or outcome (for completed projects), 94 percent (84 of 89) of the winners and 79 percent (11 of 14) of the near winners whose projects were funded by other sources indicated that they were at least generally satisfied.

⁵Joint-venture applicants were not included in this comparison because they may include companies of different sizes.

 $^{^6}$ Measures of FTE indicate a company's size by estimating how many full-time employees are represented by all part-time and full-time employees considered together.

Conclusions

According to the results of our survey, ATP funds both projects that would have been funded in its absence and projects that would not have been funded. In addition, ATP achieves other goals, such as aiding the formation of joint ventures and helping companies achieve research milestones faster. These results should be considered together when assessing ATP's impact.

Agency Comments and Our Evaluation


We provided a draft of this report to the Department of Commerce for comment. Commerce found much of the report to be well done but recommended certain changes. For example, Commerce felt that the report needed to highlight our survey's results showing that those research projects of near winners that were continued with alternative funding continued at a slower pace than planned. We have revised the report as appropriate. Commerce's written comments, along with our detailed responses, are provided in appendix IV.

We conducted our assessment from July 1994 through December 1995 in accordance with generally accepted government auditing standards. As arranged with your office, unless you publicly announce its contents earlier, we plan no further distribution of this report until 30 days after the date of this letter. At that time, we will send copies to the Secretary of Commerce; the Director, National Institute of Standards and Technology; the Director, ATP; the Inspector General, Department of Commerce; the Director, Office of Management and Budget; and other interested parties. We will also make copies available to others on request.

Please call me at (202) 512-3841 if you or your staff have any questions. Major contributors to this report are listed in appendix V.

Sincerely yours,

Victor S. Rezendes
Director, Energy and
Science Issues



Contents

Letter		1
Appendix I Profile Information for Single-Applicant Companies		12
Appendix II Survey Questions and Response Frequencies for Winners and Near Winners of ATP Awards		19
Appendix III Objectives, Scope, and Methodology		36
Appendix IV Comments From the Department of Commerce	GAO's Comments	39 43
Appendix V Major Contributors to This Report		44
Tables	Table 1: Odds Ratios Showing Association Between Characteristics of Certain Near Winners and Continuation of Their Projects	6
	Table III.1: Number of Joint-Venture and Single-Applicant Near Winners That Continued Their Projects After ATP Declined to Fund	38

Contents

Figures

Figure I.1: Number of Full-Time Equivalent Employees, Including	12
Both Outsourced and Permanent Employees	
Figure I.2: Total Value of Gross Sales in Fiscal Year Before	13
Company's Application to ATP	
Figure I.3: Year of Company's First Sales	14
Figure I.4: Percentage of Company's Direct Research and	15
Development Budget Provided by Federal Government Agencies	
Figure I.5: Percentage of Company's Direct R&D Budget Provided	15
by State Government Agencies	
Figure I.6: Percentage of Company's Direct R&D Budget Provided	16
by Venture Capitalists	
Figure I.7: Percentage of Company's Direct R&D Budget Provided	16
Through R&D Contracts With Other Companies	
Figure I.8: Percentage of Company's Direct R&D Budget Provided	17
From Internal Funding	
Figure I.9: Percentage of Company's Direct R&D Budget Provided	17
by Industry Groups or Trade Associations	
Figure I.10: Percentage of Company's Direct R&D Budget	18
Provided by Other Sources	

Abbreviations

ATP	Advanced Technology Program
FTE	full-time equivalent
GAO	General Accounting Office
NIST	National Institute of Standards and Technology
R&D	research and development

Profile Information for Single-Applicant Companies

In our survey, we asked individual applicants for general information which, taken together, provides a profile of their companies. We used some of this information for the analysis summarized in table 1 of this report. We include here supplemental profile information that provides an overall picture of the coverage provided by the Advanced Technology Program (ATP). This information includes the size of the companies based on the number of employees as well as on gross sales. We requested these figures for the fiscal year completed before the company applied to ATP. We also asked for the year the company made its first sale as an indicator of the age of the applicant company. Included also are figures for the sources that each company relies on for its overall research budget. We again asked companies, in answering this question, to base their responses on the fiscal year completed before they applied to ATP.

Figure I.1: Number of Full-Time Equivalent Employees, Including Both Outsourced and Permanent Employees

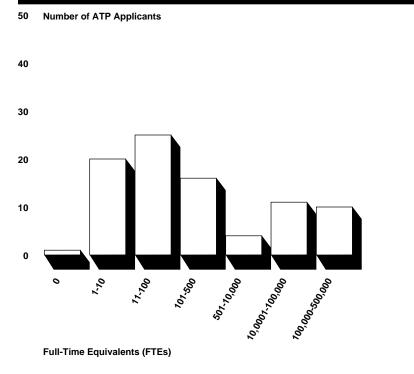


Figure I.2: Total Value of Gross Sales in Fiscal Year Before Company's Application to ATP

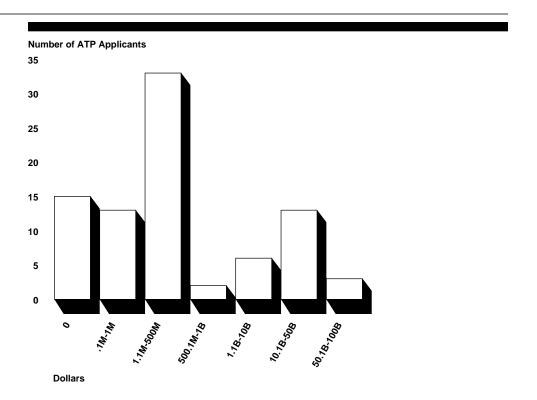


Figure I.3: Year of Company's First Sales

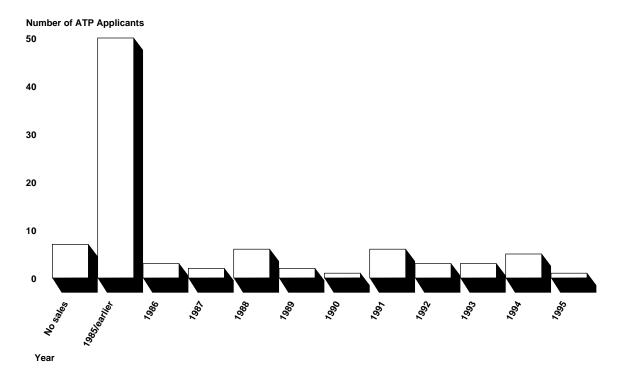


Figure I.4: Percentage of Company's Direct Research and Development (R&D) Budget Provided by Federal Government Agencies

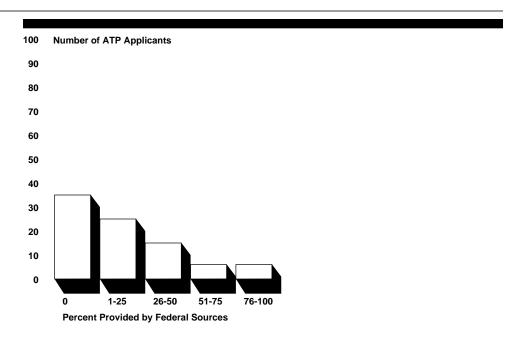


Figure I.5: Percentage of Company's Direct R&D Budget Provided by State Government Agencies

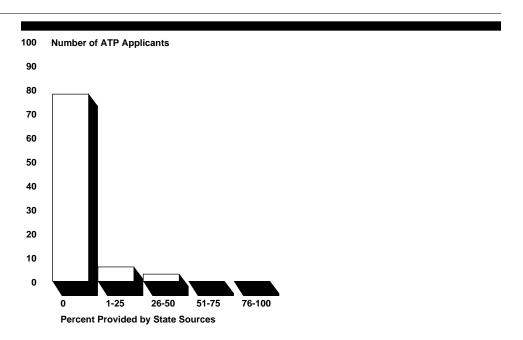


Figure I.6: Percentage of Company's Direct R&D Budget Provided by Venture Capitalists

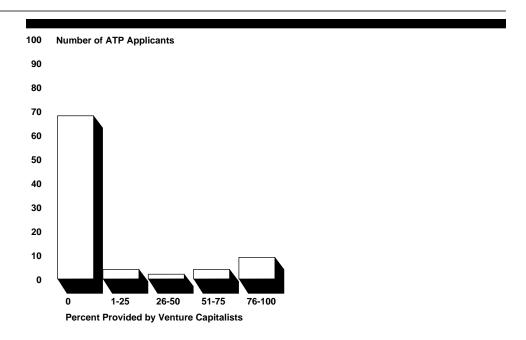


Figure I.7: Percentage of Company's Direct R&D Budget Provided Through R&D Contracts With Other Companies

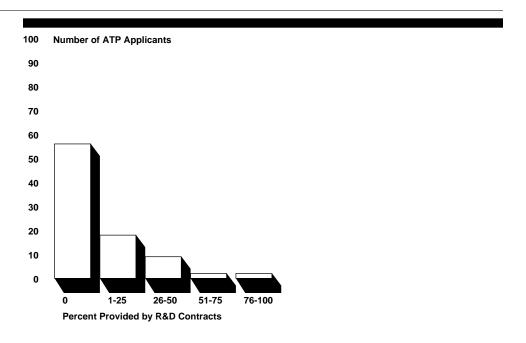


Figure I.8: Percentage of Company's Direct R&D Budget Provided From Internal Funding

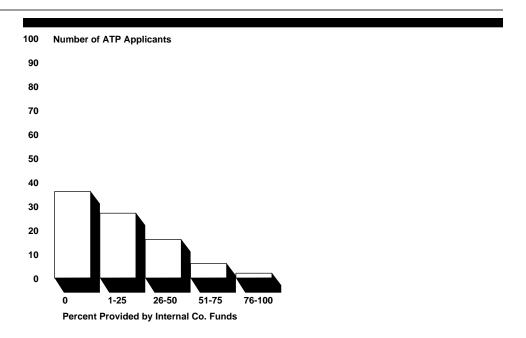
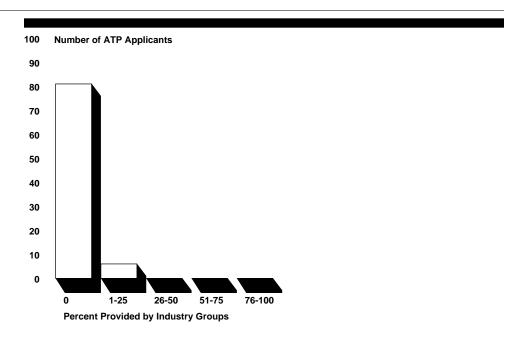
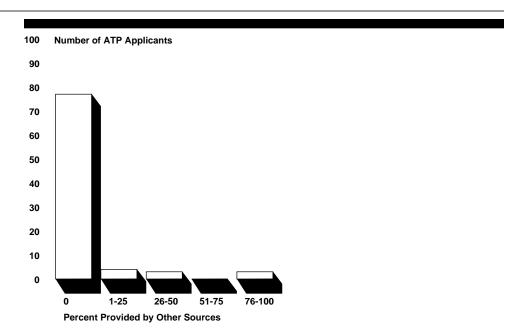


Figure I.9: Percentage of Company's Direct R&D Budget Provided by Industry Groups or Trade Associations



Appendix I Profile Information for Single-Applicant Companies

Figure I.10: Percentage of Company's Direct R&D Budget Provided by Other Sources



United States General Accounting Office

GAO

Survey of ATP Award Winners (Completed Questionnaire with Frequencies)

INTRODUCTION

The U.S. General Accounting Office (GAO), an agency that examines issues and programs for Congress, is evaluating some of the impacts of the Advanced Technology Program (ATP).

If your proposal was submitted by a joint venture, answer in terms of your experience with the joint venture's *proposal*, rather than with a participating company. We recognize that joint ventures may separate various duties among participating companies, but please answer the questions as best you can.

If the proposal was submitted by a single applicant, answer in terms of your experience with the company's proposal. By the company we mean the entire company (for small businesses), or the unit or division of the company that submitted the ATP proposal (for large businesses).

Note: These frequencies were tabulated after excluding eleven respondents; therefore, some of these statistics may not match those in the body of the report. See appendix III for details.

SECTION I: COMPANY BACKGROUND INFORMATION

- 1. How many ATP award winners?
 - 89 Winner
- 2. Indicate type of application.
 - 23 Joint venture
 66 Single applicant

- 3. In what year did this company begin operations?
 - 8 1803 to 1899
 - ____7 1900 to 1929
 - 6 1930 to 1952 6 1953 to 1973
 - 38 1974 to 1994
 - 24 Missing
- In what year, if any, did the company first generate sales?
 - 35 1985 or earlier
 - 3 1986
 - 2 1987

 - 2 1989
 - 1 1990

 - 1 1992
 - 3 1993
 - 3 1994
 - 6 Have not had any sales
 - 23 Missing

1

5.	How many full-time equivalent employees did your company have when you applied to ATP? Include outsourced as well as permanent employees.	8.	Did the joint venture come together as a new group pursue the project described in the ATP proposal, was the joint venture already together working on
	37_ 0 to 100		18 Joint venture came together to pursue the A project
	4 101 to 200		2 Joint venture was pursuing ATP project
	5 201 to 300		together, before ATP
	2 301 to 400		3 Joint venture was pursuing other unrelated
	0 401 to 500		projects together, before ATP
	16 Over 500		66 Missing
	25 Missing		
6.	In what year did the member companies of the joint venture agree to pursue the proposal described in the ATP proposal?	9.	What percentage of the company's DIRECT R&D budget was provided by <i>federal government agen</i> ? Base your answers on the last fiscal year completed before you applied to ATP.
	6 1990		26 None
	9 1991		17 1 to 20%
	5 1992		10 21 to 40%
	3 1993		4 41 to 60%
	66 Missing		7 61 to 100%
			25 Missing
7.	In what year did the joint venture actually begin working on the project?	10.	What percentage of the company's DIRECT R&D budget was provided by state government agencies
	0 1985 or earlier 0 1986		Base your answers on the last fiscal year complete before you applied to ATP.
	0 1987		57 None
	0 1988		6 1 to 20%
	0 1989		1 21 to 40%
			0 41 to 60%
	4 1990		
	2 1990 4 1991		0 61 to 100%
	<u>4</u> 1991		0 61 to 100% 25 Missing
			0 61 to 100% 25 Missing
	4 1991 10 1992 2 1993		
	4 1991 10 1992 2 1993 5 1994		
			
	4 1991 10 1992 2 1993 5 1994 0 1995 0 Not started yet		
	4 1991 10 1992 2 1993 5 1994 0 1995 0 Not started yet 0 Don't know		
	4 1991 10 1992 2 1993 5 1994 0 1995 0 Not started yet		

11. What percentage of the company's DIRECT R&D budget was provided by industry groups or trade associations? Base your answers on the last fiscal year completed before you applied to ATP.	14. What percentage of the company's DIRECT R&D budget was provided by internal funding from company income? Base your answers on the last fiscal year completed before you applied to ATP.
58 None	
6 1 to 20%	10_1 to 20%
0 21 to 40%	4 21 to 40%
0 41 to 60%	2 41 to 60%
0 61 to 100%	
25 Missing	Missing
12. What percentage of the company's DIRECT R&D budget was provided by <i>other private companies</i> ? Base your answers on the last fiscal year completed before you applied to ATP.	 What other funding sources did you use? Base your answers on the last fiscal year completed before you applied to ATP.
	1 Banks
40 None	1 Corporate investors, not venture capitalists
13 1 to 20%	High net worth individual
6 21 to 40%	1 Internal funding from interest, dividends, gifts etc.
4 1 to 60%	1 Licenses related to R&D contracts
1 61 to 100%	1 Owner's funds
25 Missing	2 Private individuals, not venture capitalists
13. What percentage of the company's DIRECT R&D	1 Universities
budget was provided by <i>venture capitalists</i> ? Base your answers on the last fiscal year completed before you applied to ATP.	80 Missing
40 None	SECTION II: ATP PROPOSAL HISTORY
49 None 3 1 to 20%	16 70
1 21 to 40%	16. Did you seek funding from other sources to pursue the project described in the ATP proposal BEFORE
1 41 to 60%	you sought funding from ATP?
10 61 to 100%	30 Yes
25 Missing	58 No
Missing	1 Don't know
	0 Missing

7. How long did you seek this funding?	21. How many attempts did you make to obtain funding from state government agencies?
13 0 to 12 months	
11 13 to 24 months	O None
4 Over 25 months	2 1 to 2 attempts
61 Missing	0 3 to 4 attempts
•	1 Over 4 attempts
8. How many full-time equivalent persons were	86 Missing
assigned to help seek funding for the project during this period? Include outsourced as well as permanent employees.	22. How many attempts did you make to obtain funding from industry groups/trade associations?
28_ 0 to 5	1 None
1 Over 5	6 1 to 2 attempts
60 Missing	3 3 to 4 attempts
	0 Over 4 attempts
9. Where did these persons seek funding?	79 Missing
12 U.S. Federal government agencies other than	
ATP	23. How many attempts did you make to obtain funding
3 State government agencies	from other private companies?
10 Industry groups/trade associations	0 None
14 R&D contracts with other private companies	4 1 to 2 attempts
9 Venture capitalists	0 3 to 4 attempts
9 Internal funding from company income	10 Over 4 attempts
2 Other	75 Missing
59 Missing	
How many attempts did you make to obtain funding from federal government agencies?	24. How many attempts did you make to obtain fundin from <i>venture capitalists</i> ?
	0 None
None	2 1 to 2 attempts
5 1 to 2 attempts	3 to 4 attempts
4 3 to 4 attempts	4 Over 4 attempts
2 Over 4 attempts	80 Missing

5. How many attempts did you make to obtain funding from <i>internal funding from company income</i> ?	29. Was the project described in the ATP proposal underway PRIOR to submission of the proposal to ATP?
0 None	21 Vaa
2 1 to 2 attempts	
3 to 4 attempts	<u>68</u> No
4 Over 4 attempts	30. Was the funding level of the on-going project less
80_ Missing	than, about the same as, or higher than the amount requested by ATP?
5. Were any of your attempts to obtain funding unsuccessful because you turned down funding that	19 Less than the ATP request
had terms or conditions you would not accept?	1 About the same as the ATP request
3 Yes	1 Higher than the ATP request
26 No	68 Missing
1 Don't know	
59 Missing	SECTION III. PROJECT STATUS & PROJECT RESULTS
	and the second s
7. When you submitted the ATP proposal, did you intend to pursue the project whether or not you received ATP funding?	31. What is the status of the project described in the A proposal?
received ATF tunding:	55 Underway
<u>27</u> Yes	28 Completed
9 Probably yes	3 Discontinued
14 Uncertain	Other
17 Probably no	
	32. How satisfied, if at all, are you with the technical direction and progress/outcome of the project?
Did you intend to pursue the project on the same schedule as described in the ATP proposal or on a	60 Very satisfied
modified schedule? If modified, when would the	24 Generally satisfied
milestones be met?	Neither satisfied or dissatisfied
O Sooner than in the ATP proposal	1 Generally dissatisfied
2 At the same time as in the ATP proposal	0 Very dissatisfied
34 Later than in the ATP proposal	4 Don't know
53 Missing	

e	Which statement BEST describes the results you xpected to have at the end of the project at the time ou applied to ATP?	
	55 Project sold commercially	
_	21 Process used internally	
-	Product or process used by another firm with compensation	
-	Product or process used by another firm without compensation	
_	3 Don't know	
Ţ	When you applied to ATP, were you aware of other J.S. companies that were also conducting technical work toward objectives of the ATP proposal?	
_		
	59 No	
_	1 Don't know	
_		_
_		_
-		_ _
-		
Than	sk you, this concludes the questionnaire!	
Than	sk you, this concludes the questionnaire!	
Than	sk you, this concludes the questionnaire!	
Than	k you, this concludes the questionnaire!	_
Than	sk you, this concludes the questionnaire!	_
Than	k you, this concludes the questionnaire!	_
Than	k you, this concludes the questionnaire!	
Than	sk you, this concludes the questionnaire!	
Than	k you, this concludes the questionnaire!	
Than	k you, this concludes the questionnaire!	
Than		
Than		6

United States General Accounting Office



Survey of ATP Award Near Winners (Completed Questionnaire with Frequencies)

	0 7 1 2 21 1 2 2 0
INTRODUCTION	3. In what year did this company begin operations?
The U.S. General Accounting Office (GAO), an agency	2 1803 to 1899
hat examines issues and programs for Congress, is evaluating some of the impacts of the Advanced	3 1900 to 1929
Fechnology Program (ATP).	1 1930 to 1952
to the the state of the second	6 1953 to 1973
If your proposal was submitted by a joint venture, answer n terms of your experience with the joint venture's	7 1974 to 1994
proposal, rather than with a participating company. We	9 Missing
recognize that joint ventures may separate various duties among participating companies, but please answer the questions as best you can.	4. In what year, if any, did the company first generate sales?
If the proposal was submitted by a single applicant, answer in terms of your experience with the company's	12 1985 or earlier
proposal. By the company we mean the entire company	0 1986
for small businesses), or the unit or division of the company that submitted the ATP proposal (for large	<u> </u>
ousinesses).	1 1988
Note: These frequencies were tabulated after	0 1989
excluding eleven respondents; therefore, some of these	0 1990
statistics may not match those in the body of the report. See appendix III for details.	0 1991
	2 1992
SECTION I: COMPANY BACKGROUND INFORMATION	0 1993
	<u>2</u> 1994
. How many ATP award near winners?	1 1995
28 Near winners	Have not had any sales 9 Missing

9 Joint venture19 Single applicant

5.	How many full-time equivalent employees did your	8.	Did the joint venture come together as a new group to
	company have when you applied to ATP? Include outsourced as well as permanent employees.		pursue the project described in the ATP proposal, or was the joint venture already together working on it?
	8 0 to 100 0 101 to 200		6 Joint venture came together to pursue the ATP project
	2 201 to 300 0 301 to 400		Joint venture was pursuing ATP project together, before ATP
	2 401 to 500		2 Joint venture was pursuing other unrelated projects together, before ATP
	7 Over 500 9 Missing		19 Missing
i.	In what year did the member companies of the joint venture agree to pursue the proposal described in the ATP proposal?	9.	What percentage of the company's DIRECT R&D budget was provided by <i>federal government agencies</i> ? Base your answers on the last fiscal year completed before you applied to ATP.
	2 1989		7 None
	1 1990		5 1 to 20%
	2 1991		2 21 to 40%
	<u>2</u> 1992		2 41 to 60%
	1 1993		3 61 to 100%
	20 Missing		9 Missing
	In what year did the joint venture actually begin working on the project?	10.	What percentage of the company's DIRECT R&D budget was provided by state government agencies? Base your answers on the last fiscal year completed
	<u> </u>		before you applied to ATP.
	1 1990		17 None
	<u> </u>		0 1 to 20%
	1 1992		2 21 to 40%
	4 Not started yet		0 41 to 60%
	1 Don't know		0 61 to 100%
	19 Missing		9 Missing

 What percentage of the company's DIRECT R&D budget was provided by industry groups or trade associations? Base your answers on the last fiscal year completed before you applied to ATP. 	14. What percentage of the company's DIRECT R&D budget was provided by internal funding from company? Base your answers on the last fiscal year completed before you applied to ATP.
19 None	6 None
0 1 to 20%	4 1 to 20%
0 21 to 40%	2 21 to 40%
0 41 to 60%	1 41 to 60%
0 61 to 100%	6 61 to 100%
9 Missing	9 Missing
 What percentage of the company's DIRECT R&D budget was provided by other private companies? Base your answers on the last fiscal year completed before you applied to ATP. 	15. What other funding sources did you use? Base you answers on the last fiscal year completed before you applied to ATP.
13 None	1 High net worth individual
1 1 to 20%	Missing
3 21 to 40%	SECTION II: ATP PROPOSAL HISTORY
1 41 to 60%	SECTION II. ATT TROPOSAL INSTORT
1 61 to 100%	16. What reasons, if any, did ATP cite for declining you
9 Missing	ATP award?
	15 Insufficient business plan
What percentage of the company's DIRECT R&D budget was provided by <i>venture capitalists</i> ? Base your answers on the last fiscal year completed before	0 Technology not precompetitive/generic
	0 Technology posed too little risk
you applied to ATP.	5 Lack of available ATP funding
16 None	14 Other
1 1 to 20%	O Don't know
0 21 to 40%	
0 41 to 60%	
	
2 61 to 100%	

17. Wha	at were the "other" reasons cited by ATP?	21.	Where did these persons seek funding?
	ATP wants to support companies not universities in technology development proposals		U.S. Federal government agencies other that ATP
	Felt company did not have an adequate		2 State government agencies
	understanding of the chemistry of why the		1 Industry groups/trade associations
	technology		8 R&D contracts with other private companie
:	Joint venture partners disagreed on direction of project at last minute		5 Venture capitalists
	1 Lack of an adequate transfer plan		5 Internal funding from company income
	Lack of experience of team		2 Other
	Limited experience in commercialization		15 Missing
	_	22	II.
	1 Matching funds on low side 1 Not a viable invention	22.	How many attempts did these persons make to obfunding from federal government agencies?
	One member of joint venture withdrew		0 None
	Some minor technical issues		2 1 to 2 attempts
:	2 Technical content was incomplete		2 3 to 4 attempts
- :	Too little company commitment for money		2 Over 4 attempts
	Uncertain about meeting proposal objectives		22 Missing
the p	you seek funding from other sources to pursue project described in the ATP proposal BEFORE	23.	
the p		23.	How many attempts did these persons make to obfunding from state government agencies?
the pyou	project described in the ATP proposal BEFORE	23.	How many attempts did these persons make to obfunding from state government agencies?
the pyou	project described in the ATP proposal BEFORE sought funding from ATP?	23.	How many attempts did these persons make to obfunding from state government agencies? One 1 to 2 attempts
the pyou	project described in the ATP proposal BEFORE sought funding from ATP? 3 Yes	23.	How many attempts did these persons make to obfunding from state government agencies? One 1 to 2 attempts 3 to 4 attempts
the pyou	project described in the ATP proposal BEFORE sought funding from ATP? 3 Yes	23.	How many attempts did these persons make to obfunding from state government agencies?
the pyou 1: 1! 19. How	project described in the ATP proposal BEFORE sought funding from ATP? 3 Yes 5 No 7 long did you seek this funding?	23.	How many attempts did these persons make to obfunding from state government agencies? One 1 to 2 attempts 3 to 4 attempts
the pyou 1: 1: 19. How	project described in the ATP proposal BEFORE sought funding from ATP? 3 Yes 5 No 7 long did you seek this funding? 6 0 to 12 months		How many attempts did these persons make to obfunding from state government agencies? One 1 1 to 2 attempts O 3 to 4 attempts O Over 4 attempts Missing
the p you	project described in the ATP proposal BEFORE sought funding from ATP? 3 Yes 5 No 7 long did you seek this funding? 6 0 to 12 months 4 13 to 24 months		How many attempts did these persons make to ob funding from state government agencies?
19. How	project described in the ATP proposal BEFORE sought funding from ATP? 3 Yes 5 No 6 O to 12 months 4 13 to 24 months C Over 25 months		How many attempts did these persons make to obfunding from state government agencies?
the p you 1.1 1.1 19. How	project described in the ATP proposal BEFORE sought funding from ATP? 3 Yes 5 No 7 long did you seek this funding? 6 0 to 12 months 4 13 to 24 months		How many attempts did these persons make to ob funding from state government agencies?
19. How	project described in the ATP proposal BEFORE sought funding from ATP? 3 Yes 5 No 7 long did you seek this funding? 6 0 to 12 months 4 13 to 24 months 2 Over 25 months 6 Missing		How many attempts did these persons make to obfunding from state government agencies? 0 None 1 1 to 2 attempts 0 3 to 4 attempts 0 Over 4 attempts 26 Missing How many attempts did these persons make to obfunding from industry groups/trade associations? 0 None 0 1 to 2 attempts
19. How 20. How assign	project described in the ATP proposal BEFORE sought funding from ATP? 3 Yes 5 No 6 O to 12 months 4 13 to 24 months 2 Over 25 months 6 Missing 6 wany full-time equivalent persons were gned to help seek funding for the project during		How many attempts did these persons make to obfunding from state government agencies? 0
19. How 20. How assign this	project described in the ATP proposal BEFORE sought funding from ATP? 3 Yes 5 No 6 O to 12 months 4 13 to 24 months 2 Over 25 months 6 Missing 6 Missing 7 many full-time equivalent persons were gred to help seek funding for the project during period? Include outsourced as well as permanent		How many attempts did these persons make to obfunding from state government agencies?
the pyou 1. 11 19. How 10. 11 20. How assigned the period of the pyou assigned the period of the pyou assigned the period of the pyou assigned the pyou as a pyou a pyou as a pyou a	project described in the ATP proposal BEFORE sought funding from ATP? 3 Yes 5 No 7 long did you seek this funding? 6 0 to 12 months 4 13 to 24 months 2 Over 25 months 6 Missing 7 many full-time equivalent persons were gned to help seek funding for the project during period? Include outsourced as well as permanent loyees.		How many attempts did these persons make to obfunding from state government agencies? 0
19. How 20. How assignthis emp	project described in the ATP proposal BEFORE sought funding from ATP? 3 Yes 5 No 7 long did you seek this funding? 6 0 to 12 months 4 13 to 24 months 2 Over 25 months 6 Missing 7 many full-time equivalent persons were gned to help seek funding for the project during period? Include outsourced as well as permanent loyees. 3 0 to 5		How many attempts did these persons make to obfunding from state government agencies?
the pyou 1. 1. 1. 1. 1. 1. 1. 1. 1. 1. 1. 1. 1. 1	project described in the ATP proposal BEFORE sought funding from ATP? 3 Yes 5 No 7 long did you seek this funding? 6 0 to 12 months 4 13 to 24 months 2 Over 25 months 6 Missing 7 many full-time equivalent persons were gned to help seek funding for the project during period? Include outsourced as well as permanent loyees.		How many attempts did these persons make to obfunding from state government agencies?

25.	How many attempts did these persons make to obtain funding from <i>other private companies</i> ?		When you submitted the ATP proposal, did you intend to pursue the project whether or not you received ATP funding?
	0 None		13 Yes
	2 1 to 2 attempts		1 Probably yes
	1 3 to 4 attempts		4 Uncertain
	5 Over 4 attempts		
	20 Missing		2 Probably no
			8 No
26.	How many attempts did these persons make to obtain funding from <i>venture capitalists</i> ?		Did you intend to pursue the project on the sam schedule as described in the ATP proposal or or modified schedule? If modified, when would the
	0 None		milestones be met?
	1 to 2 attempts		o o de la ATTRACTA
	2 3 to 4 attempts		O Sooner than in the ATP proposal
	1 Over 4 attempts		O At the same time as in the ATP proposal
	24 Missing		13 Later than in the ATP proposal
			1 Don't know
27.	How many attempts did these persons make to obtain funding from <i>internal funding from company income</i> ?	21	14 Missing
	0 None		Was the project described in the ATP proposal underway PRIOR to submission of the proposa ATP?
	1 to 2 attempts		
	0 3 to 4 attempts		14 Yes
	Over 4 attempts		No
	24 Missing		1 Don't know
28.	Were any of your attempts to obtain funding unsuccessful because you turned down funding that had terms or conditions you would not accept?		Was the funding level of the on-going project I than, about the same as, or higher than the amo requested by ATP?
	3 Yes		11 Less than the ATP request
	10 No		2 About the same as the ATP request
	15 Missing		1 Higher than the ATP request
			14 Missing

33.	What percentage of the funding for the ongoing project was provided by federal government agencies	37. What percentage of the funding for the ongoing project was provided by <i>venture capitalists</i> ?
	?	12 None
	9 None	0 1 to 20%
	0 1 to 20%	1 21 to 40%
	1 21 to 40%	0 41 to 60%
	1 41 to 60%	1 61 to 100%
	3 61 to 100%	14 Missing
	14 Missing	<u>-</u>
34.	What percentage of the funding for the ongoing project was provided by state government agencies?	38. What percentage of the funding for the ongoing project was provided by <i>internal funding from company income</i> ?
	10 None	4 None
	3 1 to 20%	2 1 to 20%
	1 21 to 40%	2 21 to 40%
	0 41 to 60%	0 41 to 60%
	0 61 to 100%	6 61 to 100%
	14 Missing	14 Missing
	What percentage of the funding for the ongoing project was provided by <i>industry groups or trade associations</i> ?	RESULTS
	14 None	 We understand that you were declined an ATP award. Since then, have you begun the project
	0 1 to 20%	described in the ATP proposal?
	0 21 to 40%	14 Yes
	0 21 to 40% 0 41 to 60%	14 Yes 14 No
		14 Yes 14 No
	0 41 to 60%	14 No40. Is the project's schedule the same as described in ATP proposal, or is it modified? If modified, wh
36.	0 41 to 60% 0 61 to 100%	
36.	0 41 to 60% 0 61 to 100% 14 Missing What percentage of the funding for the ongoing project was provided by other private companies?	40. Is the project's schedule the same as described in ATP proposal, or is it modified? If modified, wh would the milestones be met?
36.	0 41 to 60% 0 61 to 100% 14 Missing What percentage of the funding for the ongoing project was provided by <i>other private companies</i> ? 12 None	 14 No 40. Is the project's schedule the same as described in ATP proposal, or is it modified? If modified, wh would the milestones be met? O Sooner than in the ATP proposal
36.	0 41 to 60% 0 61 to 100% 14 Missing What percentage of the funding for the ongoing project was provided by other private companies? 12 None 1 1 to 20%	40. Is the project's schedule the same as described in ATP proposal, or is it modified? If modified, wh would the milestones be met? O Sooner than in the ATP proposal At the same time as in the ATP proposal
36.	0 41 to 60% 0 61 to 100% 14 Missing What percentage of the funding for the ongoing project was provided by other private companies? 12 None 1 1 to 20% 0 21 to 40%	40. Is the project's schedule the same as described in ATP proposal, or is it modified? If modified, wh would the milestones be met? O Sooner than in the ATP proposal At the same time as in the ATP proposal Later than in the ATP proposal
36.	0 41 to 60% 0 61 to 100% 14 Missing What percentage of the funding for the ongoing project was provided by other private companies? 12 None 1 1 to 20%	40. Is the project's schedule the same as described in ATP proposal, or is it modified? If modified, wh would the milestones be met? O Sooner than in the ATP proposal At the same time as in the ATP proposal Later than in the ATP proposal

41.	What percentage of the funding for the project described in the ATP proposal, on which you are now working is being provided by <i>federal government agencies</i> ?	44. What percentage of the funding for the project described in the ATP proposal, on which you are now working is being provided by industry groups or trade associations?
	9 None	11 None
	0 1 to 20%	1 1 to 20%
	<u>0</u> 21 to 40%	1 21 to 40%
	1 41 to 60%	0 41 to 60%
	4 61 to 100%	1 61 to 100%
	14 Missing	14 Missing
4 2.	What percentage of the funding for the project described in the ATP proposal, on which you are now working is being provided by subsequent competition round held by ATP?	45. What percentage of the funding for the project described in the ATP proposal, on which you are now working is being provided by <i>other private companies</i> ?
	0 None	12 None
	0 1 to 20%	1 1 to 20%
	0 21 to 40%	0 21 to 40%
	0 41 to 60%	0 41 to 60%
	0 61 to 100%	1 61 to 100%
	14 Missing	14 Missing
43 .	What percentage of the funding for the project described in the ATP proposal, on which you are now working is being provided by <i>state government agencies</i> ?	46. What percentage of the funding for the project described in the ATP proposal, on which you are now working is being provided by <i>venture capitalists</i> ?
	11 None	12 None
	3 1 to 20%	0 1 to 20%
	0 21 to 40%	1 21 to 40% 0 41 to 60%
	0 41 to 60%	1 61 to 100%
	0 61 to 100%	14 Missing
	14 Missing	14 Missing

What percentage of the funding for the project described in the ATP proposal, on which you are now working is being provided by internal funding from	51. How many attempts did you make to obtain fundin from subsequent competition round held by ATP?	
company income?	0 None	
6 None	4 1 to 2 attempts	
0 1 to 20%	1 3 to 4 attempts	
2 21 to 40%	Over 4 attempts	
2 41 to 60%	23 Missing	
4 61 to 100%		
14 Missing	52. How many attempts did you make to obtain fundin from state government agencies?	
O II I I I I I I I I I I I I I I I I I	0 None	
8. How long did you look for funding after the ATP proposal was declined? If you looked for funding	1 to 2 attempts	
while the ATP proposal was under review, also	0 3 to 4 attempts	
include that time in your answer.	Over 4 attempts	
1 Did not look for funding after being declined	27 Missing	
27 Missing		
9. Where did you look for funding to continue or begin the project described in the proposal before you found funding?	53. How many attempts did you make to obtain fundin from industry groups/trade associations? 0 None	
· ·	2 1 to 2 attempts	
7 U.S. Federal government agencies other than ATP	0 3 to 4 attempts	
5 Subsequent competition round held by ATP	Over 4 attempts	
1 State government agencies	26 Missing	
2 Industry groups/trade associations		
4 R&D contracts with other private companies 4 Venture capitalists	54. How many attempts did you make to obtain fundin from other private companies?	
1 Internal funding from company income	0 None	
0 Other	2 1 to 2 attempts	
14 Missing	0 3 to 4 attempts	
14 14135mg	1 Over 4 attempts	
O. How many attempts did you make to obtain funding from federal government agencies?	25 Missing	
0 None		
4 1 to 2 attempts		
1 3 to 4 attempts		
2 Over 4 attempts		
21 Missing		

from internal funding from company income? O None	55. How many attempts did you make to obtain funding from venture capitalists?	59. How satisfied, if at all, are you with the technical direction and progress/outcome of the project?
2 3 to 4 attempts 0 Over 4 attempts 25 Missing 66. How many attempts did you make to obtain funding from internal funding from company income? 0 None 1 1 to 2 attempts 0 Over 4 attempts 0 Over 4 attempts 27 Missing 67. Were any of your attempts to obtain funding unsuccessful because you turned down funding that had terms or conditions you would not accept? 1 No 18 Missing 68 Project sold commercially 4 Process used internally 59 Product or process used by another firm witcompensation 10 Don't know 11 Missing 69 Project sold commercially 11 Process used by another firm witcompensation 12 Don't know 13 Missing 14 Missing 15 When you applied to ATP, were you aware of oth U.S. companies that were also conducting technic work toward objectives of the ATP proposal? 11 Underway 12 Discontinued 13 Generally dissatisfied 14 Missing 60. Which statement BEST describes the results you expected to have at the end of the project at the time of the project	0 None	4 Very satisfied
3 Generally dissatisfied 25 Missing 3 Generally dissatisfied 14 Missing 60 Very dissatisfied 14 Missing 60 Which statement BEST describes the results you expected to have at the end of the project at the ting you applied to ATP? 6 Project sold commercially 7 Missing 6 Project sold commercially 7 Product or process used by another firm without compensation 8 Product or process used by another firm without compensation 9 Product or process used by another firm without compensation 1 Don't know 1 Missing 6 Project sold commercially 7 Product or process used by another firm without compensation 1 Don't know 1 Missing 6 Project sold commercially 6 Project sold commercially 7 Product or process used by another firm without compensation 1 Don't know 1 Missing 6 Project sold commercially 6 Project sold commercially 6 Project sold commercially 6 Project sold commercially 7 Product or process used by another firm without compensation 1 Don't know 1 Missing 6 Project sold commercially 6 Project sold commercially 7 Product or process used by another firm without compensation 1 Don't know 1 Missing 6 Project sold commercially 7 Product or process used by another firm without compensation 1 Don't know 1 Missing 6 Project sold commercially 6 Project sold commercially 6 Project sold commercially 7 Product or process used by another firm without compensation 1 Don't know 1 Missing 6 Project sold commercially 6 Pr	0 1 to 2 attempts	7 Generally satisfied
O Very dissatisfied 14 Missing	2 3 to 4 attempts	0 Neither satisfied or dissatisfied
14 Missing	Over 4 attempts	3 Generally dissatisfied
66. How many attempts did you make to obtain funding from internal funding from company income? 0	25 Missing	0 Very dissatisfied
from internal funding from company income? O None 1 1 to 2 attempts O 3 to 4 attempts O Over 4 attem		14 Missing
1 1 to 2 attempts 0 3 to 4 attempts 0 Over 4 attempts 27 Missing 6 Project sold commercially Process used internally 3 Product or process used by another firm witcompensation Don't know Missing 61. When you applied to ATP, were you aware of oth U.S. companies that were also conducting technic work toward objectives of the ATP proposal? 11 Underway 12 Discontinued 13 No 14 Missing 62. Have you attempted to obtain funding from source other than ATP, or from ATP in a subsequent competition round, to CONTINUE/BEGIN the project described in the ATP proposal? 13 Don't know 14 Missing	from internal funding from company income?	expected to have at the end of the project at the til
3 to 4 attempts 4 Process used internally 3 Product or process used by another firm without compensation 57. Were any of your attempts to obtain funding unsuccessful because you turned down funding that had terms or conditions you would not accept? 0 Yes 10 No 18 Missing 14 Missing 158. What is the status of the project described in the ATP proposal? 6 Yes 8 No 14 Missing 158. What is the status of the project described in the ATP proposal? 6 Yes 8 No 14 Missing 169. Have you attempted to obtain funding from source other than ATP, or from ATP in a subsequent competition round, to CONTINUE/BEGIN the project described in the ATP proposal? 9 Yes 4 No 3 Don't know	1 1 to 2 attempts	
Missing 3 Product or process used by another firm without compensation 67. Were any of your attempts to obtain funding unsuccessful because you turned down funding that had terms or conditions you would not accept? 6 Yes 10 No 18 Missing 61. When you applied to ATP, were you aware of oth U.S. companies that were also conducting technic work toward objectives of the ATP proposal? 62 What is the status of the project described in the ATP proposal? 63 Product or process used by another firm without compensation 1 Don't know 14 Missing 61. When you applied to ATP, were you aware of oth U.S. companies that were also conducting technic work toward objectives of the ATP proposal? 62 Yes 8 No 14 Missing 63 Product or process used by another firm without compensation 1 Don't know 14 Missing 62 Yes 8 No 14 Missing 63 Yes 8 No 14 Missing 64 Yes 9 Yes 19 Y	3 to 4 attempts	
compensation O Product or process used by another firm without compensation	Over 4 attempts	
unsuccessful because you turned down funding that had terms or conditions you would not accept? O Yes 10 No 18 Missing 61. When you applied to ATP, were you aware of oth U.S. companies that were also conducting technic work toward objectives of the ATP proposal? 62. What is the status of the project described in the ATP proposal? 11 Underway 12 Discontinued 13 Don't know 14 Missing 62. Have you attempted to obtain funding from source other than ATP, or from ATP in a subsequent competition round, to CONTINUE/BEGIN the project described in the ATP proposal? 13 Don't know 14 Missing 63 Yes 16 Yes 16 Yes 16 Yes 16 Yes 17 Missing 18 No 19 Missing 19 Yes 19 Yes 10 No 11 Don't know 10 Missing	27 Missing	compensation
	57. Were any of your attempts to obtain funding unsuccessful because you turned down funding that	
10 No 18 Missing 10 Section 18 Missing 10 Section 18 Missing 19 Section 18 Missing 19 Section 19 Secti	nad terms or conditions you would not accept:	
Missing U.S. companies that were also conducting technic work toward objectives of the ATP proposal? 11	0 Yes	
58. What is the status of the project described in the ATP proposal? 11 Underway 0 Completed 12 Discontinued 13 Other 14 Missing 62. Have you attempted to obtain funding from source other than ATP, or from ATP in a subsequent competition round, to CONTINUE/BEGIN the project described in the ATP proposal? 9 Yes 4 No 3 Don't know		U.S. companies that were also conducting technic
proposal?	8. What is the status of the project described in the ATP	• • •
11 Underway O Completed		
Completed Discontinued Other Missing 62. Have you attempted to obtain funding from source other than ATP, or from ATP in a subsequent competition round, to CONTINUE/BEGIN the project described in the ATP proposal? Yes 4 No 3 Don't know	11 Underway	
Discontinued Other Other Missing 62. Have you attempted to obtain funding from source other than ATP, or from ATP in a subsequent competition round, to CONTINUE/BEGIN the project described in the ATP proposal? — 9 Yes — 4 No — 3 Don't know		wilssing
Competition round, to CONTINUE/BEGIN the project described in the ATP proposal? 9 Yes	 ·	62. Have you attempted to obtain funding from source
	1 Other	competition round, to CONTINUE/BEGIN the
4 No 3 Don't know	14 Missing	project described in the ATP proposal?
3 Don't know		9 Yes
		
14 Missing		3 Don't know
······		14 Missing

63. Where did you look for funding to the project described in the propos found funding?	before you from industry groups/trade associations?
2 U.S. Federal government a ATP 8 Subsequent competition rou 0 State government agencies 0 Industry groups/trade assoc 2 R&D contracts with other p 0 Venture capitalists 0 Internal funding from comp 0 Other 19 Missing	d held by ATP
64. How many attempts did you make from federal government agencie 0 None1 1 to 2 attempts1 3 to 4 attempts0 Over 4 attempts26 Missing	o obtain funding ——
65. How many attempts did you make from subsequent competition rou	o obtain funding 0 Over 4 attempts d held by ATP? 28 Missing
O None 8 1 to 2 attempts 0 3 to 4 attempts 0 Over 4 attempts 20 Missing 66. How many attempts did you make from state government agencies? None 1 to 2 attempts	70. How many attempts did you make to obtain funding from internal funding from company income? 0 None
0 3 to 4 attempts 0 Over 4 attempts 28 Missing	

Appendix II Survey Questions and Response Frequencies for Winners and Near Winners of ATP Awards

 Were any of your attempts unsuccessful because you to had terms or conditions you 	urned down funding that	76. If you have any additional comments or information you would like to provide please do so in the space below.
0 Yes		
9 No		
19 Missing		
72. Are you still pursuing fund	ing for the project?	
3 Yes		
6 No		Thank you, this concludes the questionnaire!
19 Missing		
73. How long have you been se funding since the ATP prop		
4 0 to 12 months		
3 13 to 24 months		
2 Over 25 months		
19 Missing		
74. How many full-time equivates assigned to help seek fundinclude outsourced as well 8_0 to 5	ng during this period?	
1 Over 5		
1 Over 5 19 Missing		
	also conducting technical	
19 Missing 75. When you applied to ATP, U.S. companies that were a	also conducting technical	
19 Missing 75. When you applied to ATP, U.S. companies that were a work toward objectives of t	also conducting technical	
75. When you applied to ATP, U.S. companies that were a work toward objectives of toward.	also conducting technical	
19 Missing 75. When you applied to ATP, U.S. companies that were a work toward objectives of to 7 Yes No	also conducting technical	
19 Missing 75. When you applied to ATP, U.S. companies that were a work toward objectives of to 7 Yes 6 No 1 Don't know	also conducting technical	

Objectives, Scope, and Methodology

The objective of this report was to examine whether funds from ATP are used to support research projects that would not have been funded by the private sector, or if it replaces private funds that would have otherwise been available. To meet this objective, we requested from ATP a rank-order listing of all the applicants that received a score from the Source Evaluation Board¹ for their ATP proposal during the program's first four rounds of competition (1990-93).

In the first four rounds of competition, the Source Evaluation Board gave scores only to proposals that had been determined to have "very high" scientific and technical merit and that had passed a screening stage in which it was determined that the proposals satisfied the program's requirements. The Source Evaluation Board then assigned a score to all of the proposals on the basis of a business review and all the criteria contained in Commerce's regulations. According to ATP officials, on the basis of this score, the proposals with strong technical and business merit were ranked and recorded on a list before the final oral review stage. ATP provided that list to us. Using this list, we identified those that received ATP awards as "winners" and those that did not receive ATP funding as "near winners."

In our first primary research question, we asked the near winners if they had continued their proposed projects using other funding sources after ATP declined to fund them. We developed this question to shed light on whether ATP winners (given their similarity to the near winners) would have continued their projects using other funding sources if ATP funding had not been provided. In our second primary research question, we asked the winners and near winners if they had sought funding from other sources before applying to ATP. This question provided information on whether private-sector sources had the opportunity to fund the proposed projects before the applicants sought federal funding.

Our work was structured in three phases. First, we interviewed ATP officials, winners, and near winners to increase our understanding of ATP's review process and the applicants' experiences with it. We spoke with representatives of other research and development (R&D) funding sources, such as the National Venture Capital Association. We also reviewed the

¹For each competition, ATP forms a Source Evaluation Board to rank the proposals. A typical board consists of about a dozen senior-level managers from the National Institute of Standards and Technology (NIST), supplemented with additional technical consultants from NIST and other federal laboratories. The board members' backgrounds vary widely. The board may include, for example, an electrical engineer, a chemist, a biotechnologist, a materials scientist, a computer scientist, and others with business and economics expertise.

Appendix III Objectives, Scope, and Methodology

relevant economic, policy, and evaluation literature and consulted with outside experts on the overall design of our assessment.

Next, we designed a computer-aided telephone interview in which we requested several pieces of information from each applicant.² Specifically, we asked questions on (1) the applicant's general characteristics, such as the size of the company and its sources of R&D funding; (2) the history of the project put forth in the ATP proposal, such as whether the project was under way before the applicant requested funding from ATP; and (3) the project's status (for winners and near winners that continued their projects using other funding sources). We got expert review of a preliminary version of the questions from knowledgeable consultants.

To test the validity of the questions, we pretested a draft survey instrument with three ATP award winners and four near winners. We selected them using the following factors: the round of competition in which the application was submitted, geographic location, type of applicant (single company applicant or joint venture), company's size, proposal technology area, and award status (award winner or near winner). We conducted the first three pretests in person in Gaithersburg, Maryland and Somerset, New Jersey; we conducted the remaining four by telephone with winners and near winners located in Ann Arbor and Auburn Hills, Michigan, and San Jose and Menlo Park, California. On the basis of the comments and reactions from the experts' review and our pretests, we revised the telephone interview questions so that they would be uniformly interpreted and understood.

In the final phase of our work, we conducted telephone interviews with all the applicants that qualified as winners or near winners during ATP's first four rounds of competition, a total of 128 (89 winners and 39 near winners). Our survey achieved a 100-percent response rate. In our findings for both research questions, we excluded 5 near winners, reducing our total number of respondents to 123. We did this because these five near winners indicated that ATP had disqualified them late in the review process because new information indicated that their proposals did not satisfy the program's basic requirements. For example, in one instance ATP decided that the applicant would do the project without ATP funding and in another ATP decided that the project did not focus on precompetitive or generic research. In our findings for the second research question only, our total of near winners drops to 28 because 6 near winners eventually received

²The computer was programmed to skip questions that were irrelevant to the individual respondent. For example, those involved in joint ventures were not asked for the year of their first sale. In these cases, the computer tabulated the results as a missing response. See app. II.

Appendix III Objectives, Scope, and Methodology

ATP funding in a subsequent round of competition, eliminating them from our consideration because we focused only on near winners that found funding from sources other than ATP.

To examine how certain characteristics affect whether the near winners continued their projects, we calculated "odds ratios." Odds ratios measure the association between two variables. The closer the odds ratio to 1.00, the weaker the association; the further from 1.00, the stronger.³ To illustrate, table III.1 reports the number of joint-venture and single-applicant near winners that did and did not continue their project after ATP declined to fund them.

Table III.1: Number of Joint-Venture and Single-Applicant Near Winners That Continued Their Projects After ATP Declined to Fund

	Joint ventures	Single applicants
Continued	3	11
Did not continue	6	8

The odds ratio is calculated through cross multiplication and division—(11x6) divided by (3x8)—for a value of 2.75. Rounding to 3, we interpret this odds ratio to mean that single-applicant near winners were about three times more likely than joint-venture near winners to continue projects after ATP declined to fund them.

³For more detail on the theory underlying odds ratios and their calculation, see William Page, "Interpretation of Goodman's Log-Linear Model Effects: An Odds Ratio Approach," <u>Sociological</u> Methods & Research, Vol. 5, No. 4, May 1977.

Comments From the Department of Commerce

Note: GAO comments supplementing those in the report text appear at the end of this appendix.



17. 11.00

Mr. Victor S. Rezendes Director, Energy and Science Issues Resources, Community, and Economic Development Division U.S. General Accounting Offices Washington, D.C. 20548

Dear Mr. Rezendes:

We appreciate the opportunity to comment on the draft report, Performance Measurement: The Advanced Technology Program and Private Sector Funding, (GAO/RCED-96-47, Code 307723). We note that the General Accounting Office (GAO) has not allowed us the usual 30 days to provide comments on this draft report. Our comments are enclosed.

Some of the concerns noted in the enclosure are sufficiently important that unless they are taken into account by GAO before the report is finalized, we believe the report's conclusions would be potentially misleading at best and erroneous at worst. Much of the report is well-done; and so, if our recommendations are taken into account conscientiously, this could be a valuable and generally accurate report.

If your staff requires additional information about the Department's response to your report, they may contact the Advanced Technology Program's Senior Economist, Rosalie Ruegg, at (301) 975-6135.

Sincerely,

Ronald H. Brown

Enclosure

December 14, 1995

Department of Commerce (DOC) Comments on GAO Draft Report Measuring Performance: The Advanced Technology Program

Our most important concern is that in stating the conclusion, GAO must not bury in the text of the report critical caveats that might be overlooked by the casual reader. These caveats are critically important to the conclusions that readers may draw. With these caveats, readers will correctly interpret the GAO's findings. Without them, readers will likely draw invalid conclusions.

The GAO's survey results support the conclusion that the ATP is meeting its objective of funding projects that either would not be pursued at all or projects that would have been pursued without ATP funding, but at a much slower pace.

- Of the respondents who said they intended to pursue the project whether or not they received ATP funding, nearly all indicated that without the ATP award their milestones would be met later than those set forth in the proposal.
- The remainder of those who responded (other than "uncertain) indicated that they would have been unlikely to pursue the research at all without the ATP.
- The fact that some of the near winners were able subsequently to obtain funding is perfectly consistent with ATP's decision not to fund them. If we believe that an applicant does not need ATP funds to pursue the project, we do not fund them. (One of our selection criteria is "Degree to which ATP support is necessary.")
- The fact that the scale of on-going research was expanded by the ATP award is consistent with ATP's goal.
- The fact that a higher percentage of ATP awardees indicated satisfaction with the technical direction and progress/outcome of their project than the near winners continuing may indicate that those continuing without ATP were not able to pursue the full project.
- As GAO correctly concludes, the survey results indicate that the ATP successfully fosters joint research ventures.

See comment 1.

Because it decouples the results of two appropriately coupled questions, the GAO's first statement on pages 3 and 11 is misleading, and needs to be corrected.

- Our experience has been that if companies are asked, "Would you have pursued the project without ATP funding?" there is a very high potential for multiple interpretations of the question. At one extreme, some companies assume they are being asked whether without ATP funds they would have continued any amount of work at all in the general subject area of the proposal. Others may assume they are being asked whether the precise project would have been pursued with no changes. Still others will take an interpretation somewhere between these two extremes. For this reason, we have found that the more meaningful question to ask in this regard is,

"Without ATP cost-sharing, how would your R&D in this specific area have differed with regard to schedule, scope of project, riskiness of technical and business goals, collaborations, etc.?"

- The GAO appropriately asked a follow-on question about whether the project schedule would have been different without the ATP, but unfortunately, it failed to include the other important ways a project can be altered -- e.g., scope, scale, and riskiness of goals -- in the follow-on question. And, according to two other third-party surveys, if given the chance, the companies would also have indicated a smaller-sized effort, less ambitious research goals, and/or a less comprehensive project without the ATP award.
- More importantly, the GAO failed to report in its summary of results and conclusions, the results of the follow-on question that revealed that nearly all of those who said they planned to pursue the research without ATP, said that the research schedule would be slower without ATP. (However, the GAO did correctly report in part on the bottom of page 5 the results of the paired questions, and that information deserves to be highlighted more.)

To address these concerns, we strongly urge the GAO to change the first paragraph of the executive summary section titled "Results in Brief" on page 3 and the "Conclusions" section on page 11 to read along the lines of the following. (This wording is fully consistent with the caveats noted on page 5 of the GAO report.)

ATP funds research projects that either would not have been funded at all without the ATP, or would likely have been $% \left(1\right) =\left\{ 1\right\} =\left\{ 1\right$

See comment 2.

funded by others but at a slower pace and/or with less ambitious and less risky goals. Nearly all of those who said they would have pursued their project to some extent without ATP cost sharing indicated that the project schedule would have been modified without ATP cost sharing and that milestones would be met later than those set forth in the proposal to ATP. The survey questions did not ask whether, in such cases, the technical goals would also have been less ambitious and less risky without ATP cost sharing, but other surveys carried out by ATP to which we had access indicate that this also might be so in many cases.

- We also urge that the report state clearly that accelerating the pace of research is but one of the ways that the ATP funding may alter those projects that might have been pursued without ATP.

Were these recommended changes to be made, we believe the GAO survey can provide useful insight into the differences between the winners and near winners of ATP awards.

Paragraph 1 of page 1 of the report states that the ATP funding for FY95 was \$431 million. That is incorrect. Because of the \$90 million rescission, the actual funding for FY95 was \$341 million.

See comment 3.

See comment 4.

GAO's Comments

The following are GAO's comments on the Department of Commerce's letter dated December 21, 1995.

- 1. While our draft Conclusions section referred to the pace of research projects, we have added a sentence to our report's Results-in-Brief on this point. In our opinion, however, Commerce's overall conclusion based on our survey results overlooks a number of significant points. First, although ATP appears to enable applicants to complete their research projects faster, companies still find it worthwhile to pursue the projects, although on a slower schedule, without ATP funds. Second, when asked, "What reasons, if any, did ATP cite for declining your ATP award?," only one applicant said that ATP had decided the project would be done without ATP funding. (Subsequently, that project did not find funding elsewhere.) Third, while our survey results do indicate that a higher percentage of ATP awardees indicated satisfaction with the technical direction and progress/outcome of their projects than the near winners, nothing in our survey supports Commerce's conclusion about what those results indicate.
- 2. Our draft Conclusions section referred to the pace of continued research projects, and we have added a sentence to our Results-in-Brief section on this point. While Commerce is concerned with multiple interpretations of one of our survey questions, we reduced the potential for multiple interpretations by instructing our interviewers to say specifically, "I'll be asking you several questions about the history and status of 'the project described in your ATP proposal,' which I'll sometimes refer to as 'the project.' By this we mean a project that you consider to be essentially the same as the one in the proposal." If further clarification was needed, the interviewer would add, "To be 'essentially the same project,' it should focus on the same technical work as the one in the ATP proposal."

We used this wording to allow the respondent to rely on his or her own judgment in determining if the work that had continued was still the same project—despite changes in scope, schedule, and riskiness, among other things—or if in the respondent's judgment, changes have resulted in a different project altogether. At a minimum, the project had to include the same technical work, even though, for example, some intended commercial applications of the work had changed.

- 3. As noted in comments 1 and 2, we feel that Commerce's conclusion overlooks a number of significant points based on our survey results.
- 4. We have made the suggested change.

Major Contributors to This Report

Resources, Community, and Economic Development Division, Washington, D.C. Bernice Steinhardt, Associate Director Robin M. Nazzaro, Assistant Director Alice G. Feldesman, Supervisory Social Science Analyst Andrew J. Vogelsang, Evaluator-in-Charge George Warholic, Senior Evaluator Patton Stephens, Staff Evaluator Kelly Ervin, Social Science Analyst

Mitchell B. Karpman, Senior Operations Research Analyst Judy Pagano, Senior Operations Research Analyst

Office of the Chief Economist Loren Yager, Assistant Director

General Government Division, Washington, D.C. Kevin B. Dooley, Senior Evaluator (Computer Science)

Ordering Information

The first copy of each GAO report and testimony is free. Additional copies are \$2 each. Orders should be sent to the following address, accompanied by a check or money order made out to the Superintendent of Documents, when necessary. Orders for 100 or more copies to be mailed to a single address are discounted 25 percent.

Orders by mail:

U.S. General Accounting Office P.O. Box 6015 Gaithersburg, MD 20884-6015

or visit:

Room 1100 700 4th St. NW (corner of 4th and G Sts. NW) U.S. General Accounting Office Washington, DC

Orders may also be placed by calling (202) 512-6000 or by using fax number (301) 258-4066, or TDD (301) 413-0006.

Each day, GAO issues a list of newly available reports and testimony. To receive facsimile copies of the daily list or any list from the past 30 days, please call (202) 512-6000 using a touchtone phone. A recorded menu will provide information on how to obtain these lists.

For information on how to access GAO reports on the INTERNET, send an e-mail message with "info" in the body to:

info@www.gao.gov

United States General Accounting Office Washington, D.C. 20548-0001

Bulk Rate Postage & Fees Paid GAO Permit No. G100

Official Business Penalty for Private Use \$300

Address Correction Requested